# Attachment 8.1



# **Minutes**

Council Meeting held Thursday 23 August 2018

# **UNCONFIRMED PUBLIC COPY**

#### PLEASE READ THE FOLLOWING IMPORTANT DISCLAIMER BEFORE PROCEEDING

Any plans or documents in agendas and minutes may be subject to copyright. The express permission of the copyright owner must be obtained before copying any copyright material.

Any statement, comment or decision made at a Council meeting regarding any application for an approval, consent or licence, including a resolution of approval, is not effective as an approval of any application and must not be relied upon as such

Any person or entity who has an application before the Shire of Nannup must obtain, and should only rely on, written notice of the Shire of Nannup's decision and any conditions attaching to the decision, and cannot treat as an approval anything said or done at a Council meeting.

Any advice provided by an employee of the Shire of Nannup on the operation of a written law, or the performance of a function by the Shire of Nannup, is provided in the capacity of an employee, and to the best of that person's knowledge and ability. It does not constitute, and should not be relied upon, as a legal advice or representation by the Shire of Nannup. Any advice on a matter of law, or anything sought to be relied upon as a representation by the Shire of Nannup should be sought in writing and should make clear the purpose of the request. Any plans or documents in Agendas and Minutes may be subject to copyright.

# Contents

Item	Minute	Title	Page
1		Declaration of Opening	1
2		Record of Attendance/Apologies/Leave of Absence/Visitors (Previously Approved)	1
3		Response to Previous Questions Taken on Notice	1
6		Petitions/Deputations/Presentations	2
4		Public Question Time	2
5		Application for Leave of Absence	4
7		Declarations of Interest	4
8		Confirmation of Minutes of Previous Meetings	5
8.1	18138	Confirmation of July 2018 Ordinary Council Meeting Minutes	
9		Minutes Of Council Committees	5
9.1	18139	Receive the Minutes of WALGA South West Zone	
10		Announcements By Presiding Member Without Discussion	5
11		Reports By Members Attending Committees	5
12		Reports of Officers	
12.1 12.2 12.3	18140 18141 18142	Delegated Planning Decisions for July 2018 Retrospective Development Application for Outbuilding Budget Monitoring – June 2018	6 8 16

12.4	18143	Monthly Accounts for Payment - July 2018	18
13		New Business Of An Urgent Nature Introduced By Decision Of Meeting	20
14		Meeting Closed To The Public	20
15		Elected Members Motions Of Which Previous Notice Has Been Given	20
16		Question By Members Of Which Due Notice Has Been Given	20
17		Closure Of Meeting	20

# Minutes

### 1. DECLARATION OF OPENING/ANNOUNCEMENT OF VISITORS

The Shire President declared the meeting open at 4.30pm.

# 2. RECORD OF ATTENDANCE/APOLOGIES/LEAVE OF ABSENCE

(previously approved)

### ATTENDANCE:

Councillors: T Dean, R Mellema, V Hansen, P Fraser, C Buckland, R Longmore. David Taylor – Chief Executive Officer Tracie Bishop – Manager Corporate Services

# **APOLOGIES:**

Councillor N Steer
Jon Jones – Manager Infrastructure
Jane Buckland – Development Services Officer

# **LEAVE OF ABSENCE:**

Cr Stevenson

# **VISITORS:**

Michael Loveland, Len Gilchrist, Chris Roycroft, Stuart Rechner (SER), David Detata (SER), Kim Roycroft, Julie Kay, Cheryle Brown, Gary Dickson, Alan Buckley, Hamish Cowan, Ben Worthington.

# 3. RESPONSE TO PREVIOUS PUBLIC QUESTIONS TAKEN ON NOTICE

Nil

Shire President asked that the order of the Agenda be altered to allow the presentation by SER to be before question time; therefore allowing those present to leave before public question time if necessary. There were no objections from the other members and the meeting proceeded in the altered order.

### 6. PETITIONS/DEPUTATIONS/PRESENTATIONS

Stuart Rechner, Executive Director of Strategic Energy Resource Pty Ltd (SER); presented Council with back ground information regarding SER's mining exploration application for South Jangardup. His presentation contained information specific to SER's intent to explore the possibility of a mineral sands mine in the South Jangardup area.

#### 4. PUBLIC QUESTION TIME

# Mr Len Gilchrist, Lot 35 Blackwood River Drive

Mr Gilchrist Would you please go to last meetings Minutes? Question four.

**Shire President –** I don't have the Minutes here. Please read it out to us if you have got it there.

**Mr Gilchrist** – "Last meeting at the rate payers I had the door shut in my face. I asked Cr Buckland if I could come in; he said yes. I then asked Cr Fraser if I could come in to this room; she said yes."

**Shire President –** Ok I ruled that out of order at the last meeting and I rule that out of order at this meeting.

**Mr Gilchrist** – No well it's not because I have been in contact with Perth and they said that it is a Council business.

**Shire President –** No I rule it out of order.

**Mr Gilchrist –** Tony look at this, we're going to Perth tomorrow mate.

**Shire President –** Ok I've ruled it out of order. Any other questions?

# Mr Michael Loveland - Grange Road

**Mr Loveland -** In front of me I have a copy of a complaint I sent in to council that was 27 November 2009. Now it was after the funeral of Mrs Hutchins and the reception at the bowling club. I walked under the new verandah at the front of the hall and we'd had a heavy cloud burst of rain. Now I was flooded with water; I was

showered with water from a flooded box gutter. Anyway when the shower finished Mrs Carol Pinkerton was there at the time; a Councillor was there at the time and some other man councillor can't remember who it was. Inspected the box gutter and it was obvious it was too small and couldn't handle the catchment area was too small and I got flooded. Anyway I went council and got this request form and I told them about the problem and I made my comments known at that time now just recently.... your building surveyor he called me in; we had a long talk about this it was on the 17 august.

**Shire President -** Can you get to a question soon; you need a question Michael.

Mr Loveland - I've got some other questions here. He took his camera down here and examined my concerns. I've got some photographs prepared for David (CEO). He made his assumption more or less backed me up. Even in a light shower two box gutters either side the entrance of the hall were flooding, leaking. The photographs show rusted screws on the timber under the box gutter and...he more or less agreed he did say here that Michael has another of other issues dated to that time. Now I don't know what happened; Barbara Dunnet was the Shire President at the time. I don't know if Barbara Dunnet actually read my complaint or if it got to her. But...Ewan Ross he accepted my complaint and made a comment that I would be advised from whatever decision Council came to solving the problem. And Just recently about 3 weeks back; nothing has been done.

**Shire President -** Mike you have to ask a question or I will rule you out of order.

Mr Loveland - What I would like to know here is that...something needs to be done about it. Wayne Jolley has made his request to Council to attend to. I've also written a letter dealing with that in a bit more complex to the (Nannup) Telegraph. Now that letter; I've got it here is asking a lot of questions. Now...I need to know why it was left for so long....when I discovered it was leaking again I just left it for Council to attend to and nothing is done over that period of time. The point is that I would like to know and so I have the two witnesses to verify it. I would like to know....what Ewan Ross said I would be notified and there was no reply at all; so I don't know what happened there. Tony has given me his response on a telephone call; I spoke with him a few weeks back. He made his comment known to me. But Barbara Dunnet was here on Council. This letter I would like to read if I may; is to attention Councillors past, present and ratepayers because —

**Shire President -** Mike you are doing a presentation. You've got to ask a question – this is public question time. You've got to ask questions - what when how why...

**Mr Loveland –** what I would like to know is if that original complaint went to Council because I was sure Barbara Dunnet -

**Shire President -** It probably didn't Michael as it's an operational matter.

**Mr Loveland -** It's a long time ago I am aware of that. The question which concerns me which Ewan Ross has noted – who told me Council had no money.

**Shire President -** We know – I think we know what the question is. I think I know what the solution is.

The CEO will tell you what he has proposed to do with the box gutter problem that has caused you so much stress; and it will probably satisfy your wishes. CEO, please, you have the floor.

Chief Executive Officer – The report prepared by Wayne, our Building Surveyor – I have read that and I handed it to our Works Department who are going to get the recommendations within the report quoted and then we can include them in the going forward budget deliberations and it depends on how much it will come too. If the costs are significant it will need to be brought to Council for consideration.

**Mr Loveland –** Council had the money they didn't pay to the builder and I would have thought that money would have been used for the correction work and it didn't appear that it was and I would like to know why.

**Chief Executive Officer –** The arrangements between the Shire and contractor are confidential under a deed of settlement. In relation to any unspent funds – none of us were here at that time however I would imagine those funds were put back into municipal funds and redistributed in a future budget.

**Mr Loveland -** Thank you for listening. The letter to the Telegraph should help to clarify things a bit more; you can get all the detail from that. Thank you.

# 5. APPLICATIONS FOR LEAVE OF ABSENCE

Nil

# 7. DECLARATIONS OF INTEREST

The Shire President will read out any declarations received relating to financial, proximity or impartiality interests and ask for any further declarations to be made.

# 8. CONFIRMATION OF MINUTES OF PREVIOUS MEETINGS

# 18138 HANSEN/BUCKLAND

That the Minutes of the Ordinary Council Meeting held 26 July 2018 be confirmed as a true and correct record.

CARRIED (6/0)

# 9. MINUTES OF OTHER COUNCIL COMMITTEES/REPRESENTATIVE COMMITTEES

# 18139 LONGMORE/HANSEN

That the Minutes of the Shire of Nannup Risk Management Advisory Committee held 14 August 2018 be received.

CARRIED (6/0)

# 10. ANNOUNCEMENTS BY PRESIDING MEMBER WITHOUT DISCUSSION

Nil

# 11. REPORTS BY MEMBERS ATTENDING COMMITTEES

Date	Meeting	Councillor	
1 – 3 August	WALGA 2018 Convention	Dean and Fraser	
6 August	Bush Fire Advisory Committee	Mellema and Fraser	
14 August	Risk Management Advisory Committee	Longmore and Steer	
21 August	Warren Blackwood Alliance of Councils	Dean and Longmore	

### 12. REPORTS OF OFFICERS

AGENDA NUMBER: 12.1

SUBJECT: Delegated Planning Decisions for July 2018

LOCATION/ADDRESS: Various

NAME OF APPLICANT: Various

FILE REFERENCE: TPL18

AUTHOR: Jane Buckland – Development Services Officer

REPORTING OFFICER: David Taylor – Chief Executive Officer

DISCLOSURE OF INTEREST: Nil

DATE OF REPORT: 13 August 2018

PREVIOUS MEETING

REFERENCE:

Nil

ATTACHMENT: 12.1.1 – Register of Delegated Development

Approvals

### **BACKGROUND:**

To ensure the efficient and timely processing of planning related applications, Council delegates authority to the Chief Executive Officer to conditionally approve Application for Development Approval that meet the requirements of both Local Planning Scheme No.3 (LPS3) and adopted Council policy.

Delegated planning decisions are reported to Council on a monthly basis to ensure that Council has an appropriate level of oversight on the use of this delegation. A Register of Delegated Development Approvals, detailing those decisions made under delegated authority in July 2018 is presented in Attachment 12.1.1.

# **COMMENT:**

As shown in the attachment, each application has been advertised in accordance with LPS3 and Council's adopted Local Planning Policy *LPP5 Consultation* as detailed in the Policy Implications section of this report.

During July 2018, two (2) development applications were determined under delegated authority. The table below shows the number and value of development applications determined under both delegated authority and by Council for July 2018 compared to July 2017:

	July 2017	July 2018
Delegated Decisions	1 (\$30,000)	2 (\$239,880)
Council Decisions	2 (\$495,000)	1 (\$195,000)
Total	3 (\$525,000)	3 (\$434,880)

### **STATUTORY ENVIRONMENT:**

Planning and Development Act 2005, Local Government Act 1995 and LPS3.

Regulation 19 of the *Local Government (Administration) Regulations 1996* requires that a written record of each delegated decision is kept.

### **POLICY IMPLICATIONS:**

Applications for Development Approval must be assessed against the requirements of LPS3 and Local Planning Policies adopted by Council. These Policies include Local Planning Policy *LPP5 Consultation* which details the level and scope of advertising required for Applications for Development Approval.

Each application processed under delegated authority has been processed and advertised, and has been determined to be consistent with the requirements of all adopted Local Planning Policies.

### FINANCIAL IMPLICATIONS:

The required planning fees have been paid for all applications for Development Approval processed under delegated authority.

### STRATEGIC IMPLICATIONS:

Nil.

# **RECOMMENDATION:**

That Council receives the report on Delegated Development Approvals for July 2018 as per Attachment 12.1.1.

#### **VOTING REQUIREMENTS:**

Simple Majority

# 18140 LONGMORE/BUCKLAND

That Council receives the report on Delegated Development Approvals for July 2018 as per Attachment 12.1.1.

CARRIED (6/0)

AGENDA NUMBER: 12.2

SUBJECT: Retrospective Development Application for

Outbuilding

LOCATION/ADDRESS: Lot 108 on Plan 40595 (No. 141) Dean Road,

Nannup

NAME OF APPLICANT: Mick O'Callaghan

FILE REFERENCE: A1493

AUTHOR: Steve Thompson – Consultant Planner REPORTING OFFICER: David Taylor – Chief Executive Officer

Nil

DISCLOSURE OF INTEREST: Edge Planning & Property receive payment for

planning advice to the Shire and declare a Financial Interest (section 5.70 of the Local

Government Act 1995)

DATE OF REPORT: 14 August 2018

PREVIOUS MEETING

REFERENCE:

ATTACHMENTS: 12.2.1 - Location map

12.2.2 - Information from applicant

12.2.3 - Overlay of existing structure and

floodplain

12.2.4 - Advice from Department of Water and

**Environmental Regulation** 

12.2.5 - Extract from *Planning and Development* 

(Local Planning Schemes) Regulations

2015

### **BACKGROUND:**

The applicant seeks retrospective development approval for an outbuilding. The key reason the Development Application is being considered by Council is that most of the existing structure (proposed outbuilding) is located within the Blackwood River Floodplain.

Relevant matters relating to the site and application include:

- the site, shown in Attachment 12.2.1, is 8.01 hectares in area;
- the site is zoned "Special Rural" in the Shire of Nannup Local Planning Scheme No. 3 (LPS3) with the eastern half of the site within the Flood Risk Land Special Control Area. The western half is outside of the floodplain;
- the landowner commenced constructing the structure/building without necessary approvals. The Shire administration acted promptly on being alerted to the unauthorised construction which, in part, has led to this Development Application;

- originally the landowner intended for the building to be a dwelling, however the applicant now seeks retrospective approval for the structure to be approved as an outbuilding;
- details submitted by the applicant are provided in Attachment 12.2.2. The outbuilding has an area of 163.52m<sup>2</sup>;
- the proposed outbuilding is located outside of the bush fire prone area as set out at <a href="https://maps.slip.wa.gov.au/landgate/bushfireprone/">https://maps.slip.wa.gov.au/landgate/bushfireprone/</a>;
- the Shire administration has sought written advice from the applicant as to why
  he decided to go ahead and build without a permit and build in the floodplain.
  At this stage, this has not been provided;
- the existing structure/proposed outbuilding is largely located in the floodplain as outlined in Attachment 12.2.3. The proposed outbuilding is located in the 1 in 100 year Annual Exceedance Probability (AEP) floodplain. An Average Recurrence Interval (ARI) and AEP flood event refer to the same risk, however the Department of Water and Environmental Regulation (DWER) now use the term of AEP which refers to the probability of a flood event occurring in any year; and
- the applicant has also installed a septic system and leach drain without gaining Shire approval. The location of the septic system and leach drains needs to be confirmed by a plumber, however it is expected they are located in the floodplain.

The Shire administration sought advice on the Development Application from DWER, with the advice set out in Attachment 12.2.4. In summary, DWER raise no objections to the Development Application from a flood risk, safety and damage perspective. DWER in part advise:

"The proposal will not obstruct flows and detrimentally affect the flooding regime.

A lower level of flood protection (than 1 in 100 AEP) may be considered given the non-habitable nature of the proposal. However, all electrical installations should be located above the 1 in 100 AEP flood level (or as high as practicable) to increase the resilience of the building to future flood events.

Based on the above discussion, the proposed shed is considered acceptable with regard to major flooding and will not set any precedence's at odds with the departments flood management advice."

Attachment 12.2.5 is an extract from the *Planning and Development (Local Planning Schemes) Regulations 2015* which sets out matters to be considered by local government in assessing a Development Application.

The landowner has advised the Shire that he intends to shortly submit a Building Permit for a new dwelling on the property. Importantly, the landowner advises the

dwelling will be located outside of the floodplain and he will gain all necessary Shire approvals prior to work commencing.

#### COMMENT:

It is disappointing that the applicant undertook extensive unauthorised construction without gaining relevant Shire approvals. It is also unfortunate that the proposed outbuilding is located within the floodplain, given there is a substantial portion of the property outside the floodplain.

Following an assessment of the Development Application against the planning framework, DWER advice and available information, it is recommended that the application should be conditionally approved given:

- DWER raise no objection in terms of flood risks;
- the outbuilding is located in the 1 in 100 AEP floodplain and not in the higher risk 1 in 25 AEP floodplain. Related to this, most other flood strategies in Western Australia use the terminology of "floodway" and "flood fringe". In summary, the flood strategies seek to avoid buildings in the floodway, however buildings may be acceptable in the flood fringe if they meet required minimum floor levels and are appropriately designed and constructed;
- the proposed outbuilding is not a habitable building;
- the application is consistent with Local Planning Policy LPP22 Outbuildings;
- development conditions can assist to minimise risk and ensure that future owners are aware of flood risks (including a notification added to the Certificate of Title); and
- other sections of the Shire administration raise no objection to the Development Application. Other sections suggest the Shire shouldn't ask for the existing structure to be removed given the applicant has complied with the Shire's request to gain a building permit and the structure is fairly substantial.

It is highlighted that if the existing structure was located in the 1 in 25 AEP floodplain or the applicant was seeking retrospective approval for a dwelling, the Shire administration would have recommended that the application be refused.

The Council is legally able to authorise unauthorised existing development under the *Planning and Development Act 2005* and the *Planning and Development (Local Planning Schemes) Regulations 2015.* 

While noting the above, the Council may determine to adopt a precautionary approach regarding this Development Application. Options include deferring the Development Application and seeking additional information and justification from the applicant or refusing the Development Application. Should Council refuse the Development Application, this could be linked to foreshadowing that the Council will require the existing structure to be dismantled from its current location in the floodplain.

Should Councillors consider that the Development Application should be refused, it would be appreciated if Councillors contacted the Shire administration in advance of

the Council meeting so that suggested reasons for refusal can be drafted for Council consideration.

#### STATUTORY ENVIRONMENT:

Planning and Development Act 2005, Planning and Development (Local Planning Schemes) Regulations and LPS3.

### **POLICY IMPLICATIONS:**

Local Planning Policy LPP11 Development in Flood Prone Areas and Local Planning Policy LPP22 Outbuildings. Local Planning Policies are non-statutory documents which are designed to provide guidance to assist the Council in its decision making. Accordingly, the Council is not bound by the policies but is required to have regard to Local Planning Policies in determining Development Applications.

The key State Planning Policy relevant to this Development Application is *State Planning Policy 3.4 Natural Hazards and Disasters*.

### FINANCIAL IMPLICATIONS:

None at this stage.

# STRATEGIC IMPLICATIONS:

The application raises risk, liability, consistency and precedent considerations.

# RECOMMENDATION:

That Council approve the retrospective Development Application for an outbuilding on Lot 108 on Plan 40595 (No. 141) Dean Road, Nannup subject to the following conditions:

- This approval shall expire if the conditions, relating to the development hereby approved, have not been appropriately met to the satisfaction of the local government within two years. Where the Development Approval has lapsed, no further development is to be carried out.
- The development hereby approved must be carried out in accordance with the submitted plans (addressing all conditions) or otherwise amended by the local government and these shall not be altered and/or modified without the prior knowledge and written consent of the local government.
- 3. The outbuilding is used for storage and is not used for commercial, industrial or habitable purposes.

- 4. The applicant arranges a notification, pursuant to Section 165 of the *Planning and Development Act 2005*, to be placed on the Certificate of Title stating "This land is partly within a flood risk area." The notification is to be finalised prior to use/occupation of the outbuilding to the satisfaction of the local government. The applicant is responsible for meeting the costs of preparing and executing the notification.
- 5. The septic tank and leach drains are located or relocated outside of the 1 in 100 Annual Exceedance Probability floodplain as set out in the *Blackwood River Flood Study*. This is to be confirmed, prior to the issue of a Building Approval Certificate, to the satisfaction of the local government. If required, associated relocation works are to be finalised prior to use/occupation of the outbuilding to the satisfaction of the local government.
- 6. All electrical installations are to be located above a height of 67.78m AHD to the satisfaction of the local government. This is to be confirmed by a licensed electrician and licensed surveyor prior to the issue of a Building Approval Certificate. Should any modifications to the electrical installations be required, they are to be finalised prior to use/occupation of the outbuilding to the satisfaction of the local government.

### Advice

- A) The applicant is advised that this development approval is not a Certificate of Building Approval or a Building Permit. A Building Approval Certificate must be formally applied for and obtained to approve the existing construction. A Building Permit must be formally applied for and obtained before undertaking any additional site and/or development works.
- B) The applicant is advised that the approved development must comply with all relevant provisions of the *National Construction Code* (*Building Code of Australia*).
- C) The *Blackwood River Flood Study* shows that a portion of the lot is affected by flooding during major river flows with the 1 in 100 Annual Exceedance Probability flood level estimated to be 67.07 metres AHD. In accordance with Clause 6.2.1.6 of the *Shire of Nannup Local Planning Scheme No.3* relating to flood risk land, the scheme states "Any decision made by the Shire in pursuance of this clause is deemed to be a decision made in 'good faith' and the Shire is hereby forever indemnified against any claim made by any person and relating to any loss whatsoever arising from such a decision."
- D) In relation to Condition 5, the Shire cannot issue a retrospective approval for the existing wastewater system if it is to remain in its current location.
- E) In relation to Condition 5, if the septic tanks and/or leach drains are to be relocated, an "Application to Construct or Install an Apparatus for the Treatment of Sewage" is to be submitted to the Shire prior to any works being undertaken

and a licenced plumber is to be engaged to undertake the works.

- F) The property is near the Nannup Timber Mill where the property may at times be impacted by the mill's operations.
- G) Part 14 of the *Planning and Development Act 2005* provides the right to apply to the State Administrative Tribunal for review of some planning decisions and the proponent may wish to take professional advice to determine whether or not such a right exists in the present instance. The *State Administrative Tribunal Rules 2004* require that any such applications for review be lodged with the Tribunal within 28 days of the date on which notice of the decision is given.

### **VOTING REQUIREMENTS:**

Simple Majority

### 18141 BUCKLAND/MELLEMA

That Council approve the retrospective Development Application for an outbuilding on Lot 108 on Plan 40595 (No. 141) Dean Road, Nannup subject to the following conditions:

- 1. This approval shall expire if the conditions, relating to the development hereby approved, have not been appropriately met to the satisfaction of the local government within two years. Where the Development Approval has lapsed, no further development is to be carried out.
- 2. The development hereby approved must be carried out in accordance with the submitted plans (addressing all conditions) or otherwise amended by the local government and these shall not be altered and/or modified without the prior knowledge and written consent of the local government.
- 3. The outbuilding is used for storage and is not used for commercial, industrial or habitable purposes.
- 4. The applicant arranges a notification, pursuant to Section 165 of the Planning and Development Act 2005, to be placed on the Certificate of Title stating "This land is partly within a flood risk area." The notification is to be finalised prior to use/occupation of the outbuilding to the satisfaction of the local government. The applicant is responsible for meeting the costs of preparing and executing the notification.
- 5. The septic tank and leach drains are located or relocated outside of the 1 in 100 Annual Exceedance Probability floodplain as set out in the Blackwood River Flood Study. This is to be confirmed, prior to the issue of a Building Approval Certificate, to the satisfaction of the local

- government. If required, associated relocation works are to be finalised prior to use/occupation of the outbuilding to the satisfaction of the local government.
- 6. All electrical installations are to be located above a height of 67.78m AHD to the satisfaction of the local government. This is to be confirmed by a licensed electrician and licensed surveyor prior to the issue of a Building Approval Certificate. Should any modifications to the electrical installations be required, they are to be finalised prior to use/occupation of the outbuilding to the satisfaction of the local government.

### Advice

- A) The applicant is advised that this development approval is not a Certificate of Building Approval or a Building Permit. A Building Approval Certificate must be formally applied for and obtained to approve the existing construction. A Building Permit must be formally applied for and obtained before undertaking any additional site and/or development works.
- B) The applicant is advised that the approved development must comply with all relevant provisions of the National Construction Code (Building Code of Australia).
- C) The Blackwood River Flood Study shows that a portion of the lot is affected by flooding during major river flows with the 1 in 100 Annual Exceedance Probability flood level estimated to be 67.07 metres AHD. In accordance with Clause 6.2.1.6 of the Shire of Nannup Local Planning Scheme No.3 relating to flood risk land, the scheme states "Any decision made by the Shire in pursuance of this clause is deemed to be a decision made in 'good faith' and the Shire is hereby forever indemnified against any claim made by any person and relating to any loss whatsoever arising from such a decision."
- D) In relation to Condition 5, the Shire cannot issue a retrospective approval for the existing wastewater system if it is to remain in its current location.
- E) In relation to Condition 5, if the septic tanks and/or leach drains are to be relocated, an "Application to Construct or Install an Apparatus for the Treatment of Sewage" is to be submitted to the Shire prior to any works being undertaken and a licenced plumber is to be engaged to undertake the works.
- F) The property is near the Nannup Timber Mill where the property may at times be impacted by the mill's operations.

Part 14 of the Planning and Development Act 2005 provides the right to apply to the State Administrative Tribunal for review of some planning decisions and the proponent may wish to take professional advice to determine whether or not such a right exists in the present instance. The State Administrative Tribunal Rules 2004 require that any such applications for review be lodged with the Tribunal within 28 days of the date on which notice of the decision is given.

CARRIED (6/0)

AGENDA NUMBER: 12.3

SUBJECT: Budget Monitoring – June 2018

LOCATION/ADDRESS: Nannup Shire

NAME OF APPLICANT: N/A

FILE REFERENCE: FNC 15

AUTHOR: Robin Lorkiewicz – Corporate Services Officer

REPORTING OFFICER: Tracie Bishop – Manager Corporate Services

DISCLOSURE OF INTEREST: None

DATE OF REPORT: 16 August 2018

ATTACHMENT: 12.3.1 - Financial Statements for the period ending

30 June 2018

#### **BACKGROUND:**

Local Government (Financial Management) Regulation 34(1) requires that Council report monthly on the financial activity from all the various operating and capital divisions. Council has adopted a variance threshold of 10% or \$30,000, whichever is the greater on which to report. The statutory statements are appended at Attachment 12.3.1.

Whilst this has resulted in all variances of 10% being identified and reported, it only focuses attention on the performance to the month in question and not the likely outturn at the end of the year.

Monthly reporting draws on the flexibility allowed in the Financial Management Regulations to draw attention to likely under and overspends at the end of the year.

### **COMMENT:**

Please refer to the attachment, Financial Statements for period(s) ending 30 June 2018 for a detailed analysis of our end of year position, Note 2. This set of Financial Statements are not an indication of Council's 2017/18 End of Year Position. The Annual Report may vary from figures presented in attachment 12.3.1.

### **STATUTORY ENVIRONMENT:**

Local Government (Financial Management) Regulation 34(1)(a).

# **POLICY IMPLICATIONS:**

Nil.

# **FINANCIAL IMPLICATIONS:**

The attached financial statements detail financial outcomes for 2017/18.

# **STRATEGIC IMPLICATIONS:**

Nil.

# **RECOMMENDATION:**

Monthly Financial Statements for the period ending 30 June 2018 be received.

# **VOTING REQUIREMENTS:**

Simple Majority.

# 18142 FRASER/HANSEN

Monthly Financial Statements for the period ending 30 June 2018 be received.

CARRIED (6/0)

AGENDA NUMBER: 12.4

SUBJECT: Monthly Accounts for Payment - July 2018

LOCATION/ADDRESS: Nannup Shire

NAME OF APPLICANT: N/A

FILE REFERENCE: FNC 8

AUTHOR: Robin Lorkiewicz –Corporate Services Officer REPORTING OFFICER: Tracie Bishop – Manager Corporate Services

DISCLOSURE OF INTEREST: None
PREVIOUS MEETING None

REFERENCE:

DATE OF REPORT 14 August 2018

ATTACHMENT: 12.4.1 – Accounts for Payment – July 2018

#### **BACKGROUND:**

The Accounts for Payment for the Nannup Shire Municipal Account fund and Trust Account fund from 1 July 2018 to 31 July 2018 as detailed hereunder and noted on the attached schedule, are submitted to Council.

# COMMENT:

If Councillors have questions about individual payments prior notice of these questions will enable officers to provide properly researched responses at the Council meeting.

There is currently one corporate credit card in use. A breakdown of this expenditure in the monthly financial report is required to comply with financial regulations. This breakdown is included within the attachments.

# **Municipal Account**

Accounts paid by EFT	10771 – 10827		199,033.25
Accounts paid by cheque	20299 – 20308		287,609.72
Accounts paid by Direct Debit	DD10209.1	_	35,205.05
•	DD10225.10	_	•
Sub Total Municipal Account		_	\$521,848.02
Trust Account			
Accounts paid by EFT	10816 – 10817		1,392.70
Accounts Paid by cheque			0.00
Accounts Paid by cheque  Sub Total Trust Account		-	0.00 \$1,392.70

LG (Financial Management) Regulation 13

STATUTORY ENVIRONMENT:

**POLICY IMPLICATIONS:** 

FINANCIAL IMPLICATIONS:

As indicated in Schedule of Accounts for Payment.

None.

be endorsed.

STRATEGIC IMPLICATIONS:
None.
RECOMMENDATION:
That the List of Accounts for Payment for the Nannup Shire Municipal Account fund totalling \$523,240.72 1 July 2018 to 31 July 2018 in the attached schedule be endorsed.
VOTING REQUIREMENTS:
Simple Majority
18143 MELLEMA/FRASER
That the List of Accounts for Payment for the Nannup Shire Municipal Account

fund totalling \$523,240.72 1 July 2018 to 31 July 2018 in the attached schedule

CARRIED (6/0)

13.	NEW BUSINESS OF AN URGENT NATURE INTRODUCED BY DECISION
	OF MEETING

13.1 OFFICERS

Nil.

13.2 ELECTED MEMBERS

Nil.

# 14. MEETING CLOSED TO THE PUBLIC

(Confidential Items)

14.1 MATTERS FOR WHICH THE MEETING MAY BE CLOSED

Nil.

14.2 PUBLIC READING OF RESOLUTIONS THAT MAY BE MADE PUBLIC

Nil.

15. ELECTED MEMBERS MOTIONS OF WHICH PREVIOUS NOTICE HAS BEEN GIVEN

Nil.

16. QUESTIONS BY MEMBERS OF WHICH DUE NOTICE HAS BEEN GIVEN

Nil.

# 17. CLOSURE OF MEETING

The Shire President declared the meeting closed at 5.40pm.

# **Attachment 9.1**



# <u>Minutes</u>

# WARREN BLACKWOOD ALLIANCE OF COUNCILS BOARD MEETING TUESDAY 21 AUGUST 2018, 5.30PM HOST: SHIRE OF MANJIMUP

Meeting opened: 5.30pm

Attendance:

Cr Tony Dean (Chair) Cr Tony Pratico Cr Paul Omodei Cr Cliff Winfield Cr Bob Longmore Tim Clynch Andrew Campbell
David Taylor
Rilly Wollstoad, SW

Billy Wellstead, SWDC Katie Drummond (EO)

# **Apologies:**

Cr Alan Wilson

### 1. Declarations of interest

None

# 2. Minutes of last meeting & matters arising

Executive officer to remove the information regarding the Nannup Mill and recirculate to CEO's.

Minutes of WBAC board meeting on 11.06.18 confirmed as true and correct.

Moved: Cr Cliff Winfield Seconded: Cr Tony Pratico

Carried 6/0

### 3. Correspondence

- a) A report was received from the Pemberton Trails Town forum, a project the Pemberton Visitor Centre are now leading.
- b) The WBAC accountants, Hampton Partners, requested permission to use the WBAC 2016-2017 tax documents as part of their Quality Review in accordance with the CPA Australia. Permission was granted by all and Cr Tony Dean and Cr Tony Pratico signed the declaration.

### 4. Financial report

- a) The WBAC 2017.2018 end of year financial report is confirmed as true and correct.
- b) The WBAC 2018.2019 financial report is confirmed as true and correct

Moved: Cr Tony Pratico Seconded: Cr Paul Omodei

Carried 6/0

# 5. Executive Officer work report

Report received by all members.

Matter arising:

- a) The Executive officer and Tim Clynch met with Pemberton Visitor Centre regarding the Southern Forests Blackwood Valley Tourism Association (SFBVTA). They are not fully supportive of the SFBVTA proposals and would like the SFBVTA board to consider:
  - i. That Pemberton Visitor Centre pay an annual fee (around \$10,000) to become a member of the SFBVTA. They are still able to have their own membership fee and people / operators who are members of the Pemberton VC will automictically be members of the SFBVTA.
  - **ii.** The SFBVTA should develop their own booking platform instead of using bookeasy. WBAC: Katie to investigate costing for this.
  - **iii.** Pemberton Visitor Centre to keep their own website which would link into the SFBVTA website.
- **b)** The executive officer met with Northcliffe Visitor Centre who are very supportive of the SFBVTA.
- **c)** Manjimup and Walpole VC's have not given any availability to meet with the WBAC to further discuss the SFBVTA.
- **d)** The Shire of Manjimup are arranging a meeting with representatives from all their visitor centres before their council meeting on Thursday 8 November.
  - i. As Shire of Manjimup can not endorse the SFBVTA until the November council meeting, nominations for the Board of the SFBVTA will be pushed back until after this date.
- e) Executive officer to circulate overview of SFBVTA to CEO's.
- f) Tim Clynch has spoken with Mark Exeter from the South West Development Commission (SWDC) about funding available to support the SFBVTA. Mark has indicated there may be \$20,000 to support the SFBVTA development. Tim and Katie to follow up with Mark.
- **g)** Signage for the regional should be investigated with funding from the SFBVTA, 3 shires, SWDC and ASW.

### 6. Regional Stock Route

# a) Tenders

Two tenders were received for the construction of the Stock Route campsites, both within budget:

- i. Salaman Pty Ltd (trading as Outdoor World Busselton) \$126,000
- ii. McMahon \$222,000

If Bridgetown – Greenbushes council endorse the officer recommendation to award the contract to Salaman there will be around \$100,000 available for additional items within the project.

Once the council has awarded the contract construction will start around 3 months later.

# b) Route

The Shire of Manjimup confirmed that Barber Road connected is completed and the WEC grounds are ready for campsite construction to commence.

### c) Promotion and Marketing

The Shire of Nannup asked how the Stock Route is going to be marketed. Plans within the original project plan included:

- i. Total Trails and Trails WA websites
- ii. 'Friends of' Groups
- iii. Line in original project budged for paid promotion

Tim to ask project Manager to clarify for next WBAC meeting.

#### 7. Economic Development Plan

Each Shire has now reviewed the Economic Development Plan and added in their comments.

CEO's to meet with Billy Wellstead and go through the WBAC submission. Draft submission to be circulated to Shire Presidents before submitting.

Moved: Cr Paul Omodei

Seconded: Cr Tony Pratico Carried 6/0

### 8. General Business

- a) The Shire of Nannup updated the WBAC on plans with Strategic Energy Resources (SER) to open up a mine a Jangardup south. If the development goes ahead the Shire will need to look at upgrades to Coronation Road.
  - **i.** SER announcement of the development to be circulated with minutes.
- b) The Shire of Bridgetown are currently talking to Talison Lithium regarding infrastructure plans and widening their travelling radium to accommodate the growing numbers of employees needed for the mine.

# 9. Date of next meeting & AGM

a) Tuesday 13 November 2018, SOBG

Meeting closed: 6.42pm



# WESTERN AUSTRALIAN LOCAL GOVERNMENT ASSOCIATION

# **SOUTH WEST ZONE**

#### **MINUTES**

DATE Friday 24 August 2018

COMMENCING 9.00 am

VENUE City of Bunbury

9.00 am 9.05 am 10.15 am 10.45 am 11.00 am 12.30 pm	Opening Business as per agenda Morning Tea Meeting resumes Presentations Lunch
12.00 pm	Lanon

# **AGENDA FORMAT**

The agenda is sent in two parts. The first, being the Zone Agenda, the second the State Council Agenda in PDF format. The State Council Agenda was emailed separately to members

# E R Fisher Executive Officer

**Distribution Lists** (by Email to the following addressees)

	biotilibation Lioto (by Email to the following additional)						
M Archer	D Blurton	M Osborne	P Omedei	Capel (Info)			
G Henley	S Stanley	T. Smith	A Campbell	Ian McCabe			
C Frewing				M Scott			
Tony Nottle							
Kate Dudley							
Gaylene	D Taylor	T Clynch	G Evershed	A Lamb			
Godfrey	T Dean	T Pratico	P Townshend	G Aird			
M Bennett			M Smith				
Debbie Brown	B Piesse	M Degebrodt	Vern McKay				
T Jackson	B Rose	(WALGA)	(Audit)				

# 5Contents

Item	Subject	Page
1	Opening & Announcements & Election of Office Bearers	3
2	Attendance and apologies	3
3	Visitors	3
4	Presentations	4
5	Confirmation of previous minutes	5
6	Business Arising	5
7	Reports	6
8	State Council Agenda	20
9	Discussion Forum/Zone Agenda Items	22
10	Zone Status Report	24
12	Financial Report	30
13	Schedule of meetings	31
14	Closure	33

# 1. Opening

The President, Cr T. Dean opened the meeting at 9.05 am and welcome all present

# 2. Attendance & Apologies

The following attendance and apologies are recorded:

Local Government	Delegate		CEO	
Shire of Augusta – Cr P Margaret River Townshend		Present	Mr. G Evershed	Apology
Shire of Boyup Brook	Cr G Aird	Apology	Mr. A Lamb	Apology
Shire of Bridgetown- Greenbushes	Cr T Pratico	Present	Mr. T Clynch	Present
City of Bunbury	Cr T Smith	Present	Mr. M Osborne	Present
City of Busselton	Mayor G Henley	Present	Mr. M Archer Mr T Nottle	Apology Present
Shire of Capel	Cr M Scott	Present	Mr. I McCabe	Present
Shire of Collie	Cr S Stanley	Present	Mr. D Blurton	Present
Shire of Dardanup	Cr M Bennett	Present	Mr. M Chester	Present
Shire of Donnybrook- Balingup	Cr B Piesse	Present	Mr. B Rose	Present
Shire of Harvey	Cr T Jackson	Present	Mr S Collie	Present
Shire of Manjimup	Cr P Omodei	Present	Mr. A Campbell	Present
Shire of Nannup	re of Nannup Cr T Dean Present		Mr D Taylor	Present
Executive Officer			Mr. E Fisher	Present

#### 3. Visitors:

# **WALGA**

Mr Wayne Scheggia, Acting CEO & Ms M Pexton

# DLGS & CI.

Ms Darrelle Merritt
Principal Strategy Officer – Strategic Initiatives
Planning and Service Delivery

### **BCC**

Cr B Kelly

#### MRWA

Mr Bruce Walker and Mr Robert Barnsley

### 4. Presentations

#### 4.1 Host Council Presentation

Host shires are invited to provide a 15-20 minute presentation on current events affecting their local government area or to arrange an inspection of new or significant facilities of interest to members.

To coincide with the meeting, the City is inviting members of the SW Zone to participate in a Bus Tour following the meeting and lunch. The tour will commence at 12.30pm (departing from the Civic Administration Centre) and include visiting the Outer Harbour, the Koombana Bay Revitalisation Project, the Bunbury Port and the New Works Depot in Sutherland Way. The tour will conclude back at the City of Bunbury Civic Centre at 2.00pm.

# 4.2 Presentations

**SEMC Presentation** – The Chair of the SEMC has apologised, that he cannot attend this meeting as he is undergoing surgery. Ms M Pexton – WALGA Manager Emergency and Deputy Chair SEMC will provide a brief presentation. A copy of the presentation has been circulated separately.

The following questions were raised during the presentation and referred to Ms Pexton for a response.

1. What is the quantum of the ESL actually returned to local governments in financial and percentage terms?

- 2. How is the timeliness of the provision of resources being addressed noting the long period off both approval and supply of resources/
- 3. What provisions are to be made for the management and disposal of waste generated in emergencies on both private and public land?
- 4. How is it intended to clarify the role and responsibilities of the various parties in an emergency to ensure the various activities are properly resourced?

**Bunbury Outer Ring Road** –Mr Bruce Walker and Mr Robert Barnsley from their BORR Project Team provided a briefing on the project. A copy of the presentation has been circulated with the minutes.

# 4.3 Department of Local Government, Sport and Cultural Industries

**Local Government Act Review** - On 1 August Minister Templeman announced the Government's reforms resulting from phase one of the review of the Act. These cover training, gifts, elected member conduct, CEO recruitment and performance review, public access to information and some administrative efficiencies. The presentation by Ms Darrelle Merritt will provide some more detail and allow members to ask questions on these reforms. A copy of the presentation has been circulated separately. Ms Merritt has offered to assist in facilitating workshops and presentations on the new Act.

# 5. Confirmation of Previous Minutes

# **Corrections**

Nil

Moved Mayor G Henley Seconded Cr M Scott Carried
--

### MOTION:

The minutes of the meeting held at the Shire of Bridgetown Greenbushes on Friday 22<sup>nd</sup> June 2018 be confirmed as a true and correct record of the meeting

# 6. Business Arising

Actions required of local governments in relation to items in the schedule of questions provided for the Minister and the responses by SWDC. A copy of the schedule is circulated as a separate PDF file with the agenda.

# 7 Reports

### 7.1 RESTRICTIONS ON TAKING GRAVEL FROM DBCA RESERVES

Moved Cr T Pratico Seconded Cr B Piesse Carried
---

### **MOTION**

### THAT:

### The South West Zone of WALGA:

- 1. Request WALGA to seek reconsideration of present DBCA (Parks and Wildlife Service) policy/position of refusing approval and/or prohibiting access by local governments to extract gravel on DBCA reserves and forest areas.
- Propose a policy to DBCA that protects forests from the spread of dieback while allowing access to gravel for road building by local government authorities

# Submitting Council In Brief

# Bridgetown - Greenbushes

- Currently local governments are not permitted to source gravel from DBCA reserves
- DBCA make no contribution to the cost of local government roads that connect to their reserve road network.
- Pits used to take gravel along roads present a minimal increased risk of dieback spread considering present control measures (wash-down) are not universally applied
- Current transport costs exceed resource costs

### **Background**

Roads constructed by DBCA in forests are in some cases better than those constructed by local governments, connect to main roads and allow for the transport of timber products and fire control. This is due to the availability of low cost gravel form DBCA reserves.

Vehicles accessing dieback areas are expected to wash down after access however observation is that this requirement is more often observed in the breach than the observance.

The amount of DBCA reserves in the following shires amount to Nannup 85%, Manjimup 83% and Bridgetown-Greenbushes 45%.

The cost of procuring gravel and transporting it long distances

substantially increases local government costs. The major cost component being transport.

**Comment** A review of DBCA policy allowing access to reserves would be a

substantial cost benefit to local governments and if accompanied by stringent dieback control measures could assist in the effective biosecurity management of the forest including the improved control

of Dieback disease.

Any other implications

Reduced road building costs

Improved Dieback disease control

# 7.2 INCREASE IN GST DISTRIBUTION TO WA

Moved	Cr B Piesse	Seconded	Cr M Scott	Carried

### **MOTION**

### THAT:

### The South West Zone of WALGA:

1. Adopts a policy and position, as a representative of the Western Australian Local Government sector, to continue lobbying until the State of WA achieves parity of GST distribution across all States and Territories of Australia

In Brief

The current GST distribution allocated to Western Australia in comparison with the other States and Territories, is to the gross disadvantage of the residents and electors of Western Australia.

WA's GST distribution needs more 'voice' and the WALGA body via the South West zone are encouraged to be a 'voice' and lobby this matter.

Background

Table 1 below provides a GST breakdown state by state 2018-19. This information provides evidence of the disadvantage to WA explained above, and reason for submission of this SW Zone agenda item.

Table 1:

State	GST share per dollar	GST share %	Total GST distribution \$m	
VIC	98c	25.6	\$16,830	
WA	47c	4.9	\$3,255	
NSW	85c	27.4	\$18,030	
SA	\$1.47	10.3	\$6,751	
Tas	\$1.77	3.7	\$2,434	
ACT	\$1.18	2.0	\$1,298	
NT	\$4.26	4.2	\$2,755	
Qld	\$1.09	22.0	\$14,447	

### Council Resolution

At the 27 July 2018 Ordinary Meeting of Council, Council resolved the following:

# That Council:

1. Approve the following motion to be presented to the next WALGA SW Zone, to continue to lobby for a significant increase in GST distribution to Western Australia:

That WALGA adopts a policy and position, as the representative of the Western Australian Local Government sector, to continue lobbying until the State of WA achieves parity of GST distribution across all States and Territories of Australia.

2. Authorises the Chief Executive Officer to present a report and the motion to the next WALGA South West Zone Meeting, which is scheduled for 24 August 2018, for consideration by the twelve (12) South West local government authorities – City of Bunbury, City of Busselton, and the Shires of Augusta-Margaret River, Boyup Brook, Bridgetown-Greenbushes, Capel, Collie, Dardanup, Donnybrook Balingup, Harvey,

# Manjimup and Nannup.

#### Comment

WALGA provides an opportunity for the South West Local Government zones, namely, Augusta-Margaret River, Boyup Brook, Bridgetown-Greenbushes, Bunbury, Busselton, Capel, Collie, Dardanup, Donnybrook Balingup, Harvey, Manjimup and Nannup, to jointly voice their concerns and representation as a group before WALGA.

The Shire of Donnybrook Balingup Council encourage WALGA via the SW Zone to be the voice and lobby for an increase in GST distribution to WA.

Any other implications Attachments

Nil

Nil

### 7.3 MOU ASSISTANCE DURING EMERGENCIES

Moved	Cr M Bennett	Seconded	Cr T Jackson	Carried
-------	--------------	----------	--------------	---------

#### **MOTION**

#### THAT:

That Member Councils of the South West Zone of WA Local Government Association:

- 1. Reaffirm their commitment to the Memorandum of Understanding for the provision of mutual aid during emergencies and post incident recovery in support of other zone members in the event of a major emergency incident occurring within the zone.
- 2. Authorise their Chief Executive Officer to sign the MoU on behalf of the member local governments.

### **AMENDMENT**

Moved	Mayor G Henley	Seconded	Cr P Omedei	Carried
-------	----------------	----------	-------------	---------

# That item 3 be added as follows;

# 3. The term of the MOU be for a period of 10 years

The amendment was put and carried

The motion was then put with the amendment and carried

# **MOTION**

### THAT:

Member Councils of the South West Zone of WA Local Government Association: -

# THAT:

Member Councils of the South West Zone of WA Local Government Association:

- 1. Reaffirm their commitment to the Memorandum of Understanding for the provision of mutual aid during emergencies and post incident recovery in support of other zone members in the event of a major emergency incident occurring within the zone.
- 2. Authorise their Chief Executive Officer to sign the MoU on behalf of the member local governments.
- 3. The term of the MOU be for a period of 10 years

# In Brief

- This Memorandum of Understanding (MoU) was signed by each Chief Executive Officer in April 2016 and expires as at 31 December 2018. Member Councils of the Zone resolved to be parties to a Memorandum of Understanding through which each Council, in times of community distress due to an emergency incident, agreed where possible to:
- Provide whatever resources may be available within the means of that Council to respond to the emergency incident if requested; and
- Provide whatever resources may be available within the means of that Council to assist with post incident recovery in the community.

# **Background**

The guiding principle of this Memorandum was that any support given by a local government in a particular emergency event shall be at the discretion of the Council giving the support,

and of a level that will not unduly compromise the operability of the Council giving the support.

It is considered that the original catalyst for preparing the MOU, being the formalisation of informal understandings that have existed for many years whereby any local government needing assistance could feel free to call on a neighbouring local government, or indeed from anywhere else in the zone, for assistance, is still very relevant.

The MOU, is seen to demonstrate to the State Emergency Management Committee (SEMC) the strength of our local emergency management arrangements as well as the capacity of our communities to cope in times of difficulty.

Participation in the MOU also serves to demonstrate the capacity and willingness of participating Councils to work co-operatively and share resources within the region.

# A copy of the MOU is attached to the minutes for signing and return to the Executive Officer SWZ-WALGA

### 7.4 CONSISTENT COMMUNICATION FOR RECYCLING

It was resolved that this item lay on the table pending a report to be submitted on the results of the determinations of The Officer's Working Group and the WALGA policy staff. A report will be submitted to the next meeting of the Zone.

**Submitting** Council

Shire of Capel

Recommendation THAT:

The SW Zone of WALGA:

- Acknowledge the Bunbury Harvey Regional Council's letter of 19 July 2018, on behalf of the Wellington Waste Working Group, to the Municipal Waste Advisory Council:
- Seek advice from WALGA on its state-wide response to the "China National Sword" crisis:
- Obtain advice on the status of member contracts potentially affected by the "China National Sword" crisis; and
- Formulate a position for the SW Zone Group of Councils on its recycling education and communication strategies.

In Brief

- China's Blue Sky 2018's attention is on the 24 categories of solid waste added to the list of imports bans in 2017, which includes plastics waste, unsorted waste paper and waste textile materials with a contaminant level of more than 0.5 per cent. However the extent of this is unclear
- Waste collection companies have approached Councils in the region with proposals for consistent messaging regarding the

new requirements and excluded materials and also proposals for contract variations

• A whole of industry approach is recommended

# Background

12 July 2018 – WALGA released a Flying Minute on 'Consistent Communications for Recycling', seeking comment, by 19 July 2018, from members of the Municipal Waste Advisory Council on the following draft Council motion:

That the Municipal Waste Advisory Council:

- 1. Write to the Chair of the Ministerial Waste Taskforce indicating support for the collective message agreed by the Material Recovery Facility Operators and identifying the need for funding and support to articulate agreed messages to the community;
- 2. Write to the Ministerial Recovery Operators thanking them for developing the agreed position and requesting information on how these Operators will engage with their customers on this issue;
- 3. Seek support for the consistent approach from smaller Material Recovery Facility operators in the non-metropolitan area; and
- 4. Provide information to Local Government on this issue.
- 13 July 2018 Suez wrote to Shire of Capel explaining its current situation relating the Shire's kerbside recycling and the "China National Sword" crisis. The correspondence was written Commercial in Confidence, and has therefore not been included in this report.
- 16 July 2018 A joint letter from Suez, Cleanaway and the Southern Metropolitan Regional Council, to WALGA outlining the approach towards consistent communication with the community on acceptable recyclable materials. The letter details six specific materials (with some exceptions) that can be included in yellow lid recycling bins. It also details eight material types that are not acceptable.
- 18 July 2018 The Wellington Waste Working Group met in Donnybrook. This item was raised, with discussion focussing on a joint statement to meet the 19 July 2018 comment deadline to the WALGA Flying Minute. The Minutes are attached.
- 19 July 2018 The Bunbury Harvey Regional Council, on behalf of the members of the Wellington Waste Working Group, wrote to WALGA in response to the Flying Minute, identifying four areas of concern raised by the group:
- 1. Clarity on the acceptable items. There is a vast range of items neither included in the acceptable list, nor included in the list of exclusions.

- 2. Clarity on contamination. There is suggestion that due to contamination portions of the recycled waste stream are being diverted to land fill, but there is no clarity on the items considered contaminants, the scale of contamination or strategies to reduce contamination.
- 3. Status of existing contracts. Suez has suggested opportunity to recover some of its increased costs, by way of contract variation. Members of the WWWG have indicated that WALGA has tacitly accepted this position. The WWWG is aware that a number of members already have service contracts in place, some expiring several years into the future.
- 4. Communication Strategy. The issues identified by the group raise concerns about communication gaps between members and the community.

The letter subsequently proposes an alternative motion: That the Municipal Waste Advisory Council write to the Material Recovery Facility Operators, outlining the four concerns as identified in this letter and ask how these concerns shall be addressed.

8 August 2018 – WALGA, on behalf of the Municipal Waste Advisory Committee, advised that the original motion (of 12 July 2018) was support by the Committee, out of session.

### Comment

The 'China National Sword' situation has created a significant challenge for all parties involved in waste management and recycling. Some of the challenges highlighted by Suez in its letter to the Shire of Capel are acknowledged, and will require a whole of industry approach. At this time, there is no formal position of the Bunbury Wellington Group of Councils, nor of the WALGA South West Zone. There is a risk that the suggestion that cost recovery should be shifted from the market place to individual Councils, if not properly understood, will simply force Local Government to pass costs on to its customers.

Whilst the concept of a uniform statement of acceptable products for recycling is sound, it has gaps in its information that can be exploited by the householder and the contractor. This confusion is likely to place pressure of LG to formulate a clear position on what recyclables are acceptable. The communication strategy around these decisions is likely to fall back to LG as a sector, and individual Councils as waste managers.

The issue of contamination has been identified as a problem causing unacceptable levels of recyclables to be rejected, however, the data surrounding these concepts is not clearly accessible, nor has it been

discussed within the WWWG. Having accurate data will allow the group and, therefore, individual Councils opportunity to modify their waste streams and/or educate their waste generators to reduce recycling contamination rates.

It appears that Suez has undertaken a series of meet and greets with local authorities to discuss their external pressures and possible contract variations. These have been undertaken individually, but the WWWG recognises that there are multiple contracts in place that give it some capacity for a group discussion and possible improved bargaining capacity. None of the members indicated whether a legal opinion has been obtained to determine the strength of the existing contracts. Similarly, the risk of maintaining a firm contractual position in the context of a radically changed market place has not been assessed.

Additionally, there was some discussion around the changing nature of the global recycling market and whether this current situation may, over time, stabilise or reduce and whether there is sufficient information to make long term decisions on recycling, waste education and waste management contracts based on the current 'crisis'. The group agreed that as the matter is a global issue, there needs to be greater lead from Government to assist Councils find short medium and long term solutions that fit within Councils resource capacity.

On 8 August 2018 the WWWG received advice that the MWAC passed the original motion of 12 July 2018. On 9 August 2018 the members of the WWWG met with representatives of Suez for a briefing on the changing state the recycling market. At that briefing, Suez provided advice on a more detailed list of recyclables that can be used for education purposes, however, this needs further consideration by the WWWG members. There was general agreement that the next challenges revolve around clarifying the level and impact of contaminants in the recycling stream, and how best to tackle the education message, statewide.

Given information gaps on this matter, it is recommended that the Bunbury Wellington Group of Councils establish a uniform position to respond to the issue.

Any other implications Attachments

Nil

Increased cost of contracts
Cost of improved communication with ratepayers and residents

# 7.2 WALGA State President's Report

# **Local Government Act Review**

The Minister for Local Government announced the State Government's policy position on Phase 1 of the Local Government Act Review at the WALGA Annual General Meeting on Wednesday 1 August 2018, and in an accompanying media statement. The phase 1 items include;

- a. Acceptance and declaration of gifts;
- b. Universal training;
- c. Standards of behaviour;
- d.CEO Recruitment and Performance;
- e. Public notices and access to information; and,
- f. Administrative efficiencies.

In considering the range of issues put forward for the drafting of legislation for phase 1 of the Act review process, it should be noted the majority of requests the sector put forward have been included in the Ministers policy positions.

The timely progress of the Local Government Act Review and preparation of policy positions relating to Phase 1 is appreciated and the general competence principles currently embodied in the Local Government Act remains unaffected by the policy positions.

Inevitably, the development of the Local Government Amendment Bill will require additional sector involvement to ensure the 'devil in the detail' of legislative drafting does not impose unintended outcomes. This will mainly be achieved through WALGA and LG Professionals WA participating in this drafting process.

In respect to phase 2 of the review, WALGA will prepare information to the sector requesting feedback to the department's discussion papers to assist in preparing a response that will be considered by Local Governments and Zones in the November/December 2018 round of Zone and State Council meetings.

# 2019/20 State Budget Submission

Each year, WALGA prepares a submission to the State Government outlining the sectors' priorities for the upcoming budget. For WALGA's submission to be considered in the 2019-20 Budget process it must be submitted to Government in December 2018.

WALGA is inviting Local Governments' input as to what should be included in the Submission, together with specific examples to support these ideas.

The Productivity Commission has set out an important direction for States in planning their economic futures, the key themes of which provide an important indication of how our submission should be shaped. These included;

- More Efficient Government;
- Better Towns and Cities;
- Healthy Australians; and
  - Future Skills and Work. The final submission will be provided to the December State Council meeting for endorsement. CEDA – Community Pulse Research Outcomes CEDA has released the initial results from polling exploring Australians' attitudes to work, education, health, community and the economy. After 26 years of uninterrupted economic growth, this report examines:
- how satisfied Australians are with their current circumstances:
- who they think has gained from this growth; and
  - what the most important issues are for them personally and for Australia.
     Top five issues that matter the most to people personally:
- Reliable, low cost basic health services;
- Reliable, low cost essential services;
- Access to stable and affordable housing;
- Affordable, high quality chronic disease services; and

- Reduced violence in homes and communities Top five critical national issues:
- High quality and accessible public hospitals;
- Strong regulation to limit foreign ownership of Australians land/assets;
- High quality and choice of aged care services;
- Increased pension payments; and
- Tough criminal laws and criminal sentences Whilst the report is an
  examination of perceptions, rather than statistical truths, it shows what the average
  Australian is thinking about and this is an important piece of information for Local
  Governments in shaping budgets and advocacy to other spheres of government.

# **Community Resource Centre Funding Reinstated**

A vital resource for regional communities has been retained as a result of a united effort by the Local Government sector. Regional Development Minister Alannah MacTiernan, has announced the reinstatement of \$13 million in funding for 105 centres across regional Western Australia.

Located throughout WA, Community Resource Centres support local social and economic activity with 395 staff and more than 1000 volunteers.

WALGA and individual Local Governments had made strong representations to the Minister to retain the centres as they provided vital community support and were critical in helping deliver the State Government's focus on traineeships and creating jobs in regional WA.

I believe this decision was a direct consequence of Local Government sector's partnership agreement with the State Government and is a welcome sign of how the Agreement can work to deliver better outcomes for our communities.

# **Local Government Week Raps Up**

The 2018 Convention has come and gone amid acclamation from many in the sector as "the best yet".

A Mayors' and Presidents' Forum was held on Tuesday, 31 July which provided an update on the national broadband network and its rollout in WA, followed by a Commissioner's

perspective on the role at the City of Perth.

Wednesday's program comprised a political forum with key Ministers followed by a rotational dialogues from a range public service leaders at which discussion provided plenty of opportunity for exploring local issues.

The Convention program featured a number of outstanding speakers, across both plenary and topic specific concurrent sessions. Opening keynote speaker Anh Do shared a moving and engaging account of his family and how they arrived in Australia. It was a touching story of resilience, grit and optimism.

The political panel session hosted by broadcaster Liam Bartlett, featured former senator Jacquie Lambie, former Premier of NSW Bob Carr and former Senator for South Australia Natasha Stott Despoja.

Former Australian cricketer Brad Hogg gave an engaging breakfast presentation focused on the success and failures that built his career. The Conference ended on Friday with Paul Huschilt's world famous conference ending summary.

A range of honours and awards were presented, recognising the achievements of both individuals and Councils in service to the Local Government sector as well as in the areas of ANZAC Day events, accessible communities and safety.

There were many presentations and opportunities for networking and learning throughout, with the spirit of goodwill and generosity in Local Government shown to be alive and well.

# PRESIDENT'S CONTACTS

During the July - September period, contacts that have occurred or are scheduled to take place prior to the September State Council meeting are as follows:

### **State Government Relations:**

Hon. David Templeman MLA, Minister for Local Government, Heritage, Culture and the Arts Local Government Relations

**Executive Committee Meeting** 

LMDRF Strategic Session

Mr Vince Hughes, CEO, Crime stoppers

Ms Caroline Spencer, Auditor General for WA

Local Government Convention 2018

Mr Steve Mason, Project Manager, WA SuperNet

Mr Tim Shanahan, Chairman, WA Super

Local Government Act Review Reference Group Meeting

LGIS WA Board Meeting

**Executive Committee Meeting** 

Local Government House Trust

# **Conferences / Workshops / Public Relations**

Crowded Places Forum

Mayor & Presidents Forum

Beneficial Enterprises Breakfast

CEDA Luncheon, Women in Leadership CEO Panel

CEDA Copeland Leadership Program 2018

Access & Inclusion Network Forum

IPAA National Even Series Panel

# 7.2.1 Reinstatement of Funding to Community Resource Centres

Moved	Cr B Piesse	Seconded	Cr P Townsend	Carried
-------	-------------	----------	---------------	---------

### **MOTION**

# That:

The a letter of appreciation be sent to the Regional Development Minister Alannah MacTiernan for reinstating the funding to Community Resource Centres which are an important facility in rural and regional communities.

# 7.3 Annual Program of Topics for Discussion by Councils

7.3.1 The EO has been asked to arrange a presentation by TRANSWA regarding transport services in the southwest region. The proposed date is the 23 November 201				

# 8. State Council Agenda

The State Council Agenda numbers and page numbers have been retained for easy reference.

5.	MATTE	ERS FOR DECISION	1
	5.1	Local Government Act Review (05-034-01-0001 TB/JM)	1
	5.2	Stop Puppy Farming – Local Government Consultation (05-034-01-0001 JM)	8
	5.3	Interim Submission on Green Paper – Modernising WA's Planning System: Conceptor a Strategically Led System (05-047-02-0015 VJ)	
	5.4	Regional Health Services in Western Australia – Survey of Local Governments (05-031-01-0001 EDR)	
	5.5	WA Foodborne Illness Reduction Strategy (05-031-01-0001 EDR)	26
	5.6	Developing a National Plan on Elder Abuse – Interim Submission (05-086-03-0004 KD)	
	5.7	Vehicle Emissions (05-028-03-0004 MM)	32
	5.8	Interim Submission to the Independent Review of the Strategic Assessment of the Perth and Peel Regions (05-036-03-0020 NM)	36
	5.9	Interim Submission on Proposed new Biodiversity Conservation Regulations and Ministerial Guidelines (05-014-01-0002 MD)	41
	5.10	2018 WALGA Annual General Meeting (01-003-02-0003 TL)	49
6.	MATTE	ERS FOR NOTING / INFORMATION	52
	6.1	State and Local Government Partnership Agreement Update (04-001-03-0001 TL)	52
	6.2	Strata Titles Amendment Bill 2018 and the Community Titles Bill 2018 (05-047-01-0011 CH)	
	6.3	Bicycle Share Schemes (05-005-03-0009 MM)	59
	6.4	Report Municipal Waste Advisory Council (MWAC) (01-006-03-0008 RNB)	62
7.	ORGAI	NISATIONAL REPORTS	65
7.1	Ke	ey Activity Reports	65
	7.1.1	Report on Key Activities, Environment and Waste Unit (01-006-03-0017 MJB)	65
	7.1.2	Report on Key Activities, Governance and Organisational Services (01-006-03-000 TB)	
	7.1.3	Report on Key Activities, Infrastructure (05-001-02-0003 ID)	73
	7.1.4	Report on Key Activities, People and Place (01-006-03-0014 JB)	77
7.2	Po	olicy Forum Reports (01-006-03-0007 TB)	81

### **MOVED**

# THAT the recommendations in the State Council Agenda 5.1 & 5.3 – 5.7 be endorsed.

	Moved	Cr M Bennett	Seconded	Cr T Pratico	Carried
--	-------	--------------	----------	--------------	---------

# 8.1 Excluded Items

# SC Agenda 5.2 Stop Puppy Farming – Local Government Consultation

Moved	Mayor G Henley	Seconded	Cr S Stanley	Carried
-------	----------------	----------	--------------	---------

# That the recommendation be amended by the addition of another point

# 7. That sufficient funding be directed to local governments to ensure compliance

# Comment

Concern has been raised by the community of the proposal in the consultation paper of de-sexing dogs prior to 6 month of age. Information from breeders indicates that this may be detrimental to some breeds and recommends the proposal be changed to de-sexing prior to 12 months.

# **MOTION**

Moved	Cr M Bennett	Seconded	Cr M Scott	Carried
-------	--------------	----------	------------	---------

# THAT the Organizational Reports and Matters for Noting be received

# 9. Discussion Forum/Zone Agenda Items

Items submitted by Councils for discussion

Nil

# 9.1 INVESTING IN OUR YOUTH

lan Anstee, Chief Executive Officer Investing In Our Youth has contacted the EO with the following information he would like submitted to Councils.

Investing in our Youth(IIOY) has for many years been involved in the delivery and brokering of projects and programs that help provide strategies of development for children and their families.

IIOY holds the tender (Department of Education) to run Collie Valley Child and Parent Centre, Carey Park Child and Parent Centre and HIPPY Australia Collie and Bunbury. IIOY is the umbrella organisation behind the POD – an agency providing expert advice, guidance and support to the early child care sector.

We run the only Incredible Years Program in the state and have agreements in place to expand this offer. None of the programs we run are done in isolation – over many years we have built sustainable partnerships to bring mutual benefit to health agencies, education sector and commercial organisations. Together we make a difference. The model we are planning to deliver in the Shire of Collie build on previous success and develops a 0 – 18 program to address key concerns around mental health. This project will involve all of our current services, our multitude of partnerships and two new programs – a social program – El Sistema – a way to engage children through music and a new community interaction officer who will be tasked to link services and provide aspirational, experiential interventions for children and young people throughout the area. This is an example and could be developed in other communities and a model document will follow shortly.

# 10. Zone Status Report

Zone	Agenda Item	Zone Resolution	WALGA Response	Up- date	WALGA Contact
Sth West C	2018 June 22 Zone Agenda Item 9.1 City of Busselton – Police Housing	That SW Zone WALGA:  1. Write to the Minister for Housing and the Minister for Police to highlight the concerns including:  • Condition of housing available • Costs of rent and rent increases • Lack of surety in tenure to assist with rental options for Police Officers  2. Request that WALGA also raise these concerns outlined above with the relevant Ministers and Departments as this issue is common across Regional Western Australia in relation to Government Regional Officer Housing (GROH) as a whole.	Seeking meetings with the Department of Housing and other key stakeholders to clarify their position and preparing a letter to the Commissioner of Police to advocate the position on behalf of the sector.	August 2018	Joanne Burges Executive Manager, People & Place jburges@walga.asn.au mailto:wcarter@walga.asn.au 9213 2018
Sth West C	2018 June 22 State Council Agenda Item 5.1 Updated Climate Change Policy	The WALGA recommendation that the revised Climate Change Policy Statement be endorsed be amended by the inclusion of the	STATE COUNCIL RESOLUTION JULY 2018  That the revised WALGA Climate Change Policy Statement be endorsed, subject to the inclusion of an additional comment; "that support be provided for communities impacted by any changes to the policy".	August 2018	Mark Batty Executive Manager Environment and Waste Mbatty@walga.asn.au 9213 2078

Zone	Agenda Item	Zone Resolution	WALGA Response	Up- date	WALGA Contact
Sth West C	2018 February 23 Zone Agenda Item 9.2 Proposed Changes to Commonwealth Funding Arrangements for Environmental Groups	additional comment "and that support be provided for communities impacted by any changes to the policy"  That the SWZ request WALGA enter into negotiations with the relevant Commonwealth departments to address:  1. The negative impacts of the proposed conditions that will attaché to payments of funds to voluntary environmental	1. The Commonwealth have advised that they cannot engage in said discussions until after the Austrade tender process has been completed, estimated to be late June/early July 2018. WALGA will pursue the conversation with the Commonwealth after this time.  The Minister has agreed to review the BAM Act, commencing in the latter half of 2018, which will provide for WALGAs advocacy on the issue. WALGA will also raise the issue with both the Minister for Agriculture and the Minister for Environment, at the next opportunity.	-	Mark Batty Executive Manager Environment and Waste Mbatty@walga.asn.au 9213 2078
		management groups particularly, retrospectivity of post project reimbursement and insufficiency of project administrative costs, and  2. The need to ensure that any biosecurity projects avoid			

Zone	Agenda Item	Zone Resolution	WALGA Response	Up- date	WALGA Contact
Sth	2017	duplication, work collaboratively and are consistent with the provisions of the Biosecurity and Agricultural Management Act 2007.  That WALGA be	The State Government has advised that the	August	Joanne Burges
West C	November 24 Zone Agenda Item 9.2 Shire of Capel Submission Local Government Grant Scheme (ESL) Eligible Expenditure	requested to lobby the State Government for:  1. A comprehensive review of items of eligible expenditure under the Local Government Grant Scheme to enable the full costs of operating Volunteer Bush Fire Brigades to be met; and 2. The establishment of the general principle of equality of eligible expenditure across all emergency services for operating costs associated with their activities.	recommendations from the Economic Regulation Authority review of the Emergency Services Levy is being considered as part of the Machinery of Government process currently reviewing the structure of DFES. This process includes a review of the ESL governance and operational arrangements.  WALGA will continue to lobby for a review of the items of eligible expenditure under the Local Government Grant Scheme to enable the full costs of operating Volunteer Bush Fire Brigades to be met; and the general principle of equality of eligible expenditure across all emergency services for operating costs associated with their activities.  WALGA are in discussions with DFES regarding a comprehensive review of the eligible and ineligible item lists contained within the Local Government Grant Scheme Manual.  WALGA most recently met with DFES on 21 May 2018 to discuss the Local Government Grant Scheme. The Association was pleased to hear there is	2018	Executive Manager, People & Place jburges@walga.asn.au mailto:wcarter@walga.asn.au 9213 2018

Zone	Agenda Item	Zone Resolution	WALGA Response	Up- date	WALGA Contact
			recognition of the need for a review, particularly since the State Governments announcement of a Rural Fire Division and subsequent mitigation funding announced in the recent state budget. This provides a timely opportunity to review the principles and associated procedures manual. WALGA welcomed this approach and it is the Associations aim to build on the contributions of members during the Review of the ESL conducted by the Economic Regulation Authority. Further meetings with DFES will be established in late July to progress the scope of a review.  A meeting is scheduled for 17 August and outcomes will be communicated the week following along with updates provided at the zone meetings.		
Sth West C	2016 August 26 Zone Agenda Item 7.6 Withdrawal of DLGC Owned Buildings — Shire of Collie	That WALGA make representation to the Department of Local Government and Communities and strongly oppose the Department of Local Government and Communities (DLGC) plans to withdrawal its support for childcare services and ownership of	WALGA has continued to raise the issue with the Department including the President's column in the West Australian on 11 October 2017.  The issue has been raised with the Minister's chief of staff and at a number of forums, however the State Government has been resolute in their position.  WALGA has met with Linkwest to discuss their role with assisting centres in the transition.  With the McGowan Labor Government now fully implemented, the Association will raise this issue with both the Minister for Local Government, David Templeman and the Minister for Community Services, Simone McGurk.  The Department of Local Government and Communities has developed a new Supporting	August 2018	Joanne Burges Executive Manager, People & Place jburges@walga.asn.au mailto:wcarter@walga.asn.au 9213 2018

Zone	Agenda Item	Zone Resolution	WALGA Response	Up- date	WALGA Contact
		related assets on	Communities Program to replace the existing		
		the ground of cost	Community and Neighbourhood Development		
		shifting to affected	Services, Individual and Family Support and Youth		
		local governments	Support Services Programs. The program consists of		
		and community	two streams – a Stronger Communities sub-program		
		organisations.	and an Individual and Family Services sub-program.		
			The Department invited service providers and key		
			stakeholders to attend workshops to learn more about		
			the proposed program and provide their input.		
			The workshops were held on the afternoon of Friday, 2		
			June and Tuesday, 13 June 2017. The first workshop		
			on 2 June was restricted to services funded under the		
			current programs and local governments that currently		
			provide them with accommodation. The second		
			workshop was open to all interested organisations and		
			Local Governments.		
			WALGA President Cr Lynne Craigie and Executive		
			staff met with Hon Simone McGurk MLA, Minister for		
			Child Protection; Women's Interests; Prevention of		
			Family and Domestic Violence; Community Services		
			on Wednesday 3 May 2017. WALGA raised		
			the concerns of members with regard to recent		
			withdrawals of funding for family centres. The		
			Minister advised that Child Care Centres (where vested		
			in Government) will be vested to organisations on		
			conditional leases and that a new Fund Supporting		
			Communities Program has been established to replace		
			the existing Community and Neighbourhood		
			Development Services, Individual and Family Support		
			and Youth Support Services Programs. Valued at \$9.4		
			million the program will consist of two streams – a		

Zone	Agenda Item	Zone Resolution	WALGA Response	Up- date	WALGA Contact
			Stronger Communities sub-program and an Individual and Family Services sub-program.		
			A discussion paper was released providing an overview of the program and feedback was sought until 14 July 2014 via the Tenders WA website. Organisations were encouraged to register with Tenders WA to receive further updates on the consultation process and for the development of the Request for Tender. If you require any assistance, please email tenderswa@finance.wa.gov.au		
			The Tender process is expected to open in September 2017. Further information can be obtained by emailing <a href="mailto:supportingcommunities@dlgc.wa.gov.au">supportingcommunities@dlgc.wa.gov.au</a>		
			On 27 October the State Government announced a Regional Community Child Care Development Fund that will receive one-off funding of \$1.658 million to ensure regional communities have sustainable childcare services in the future.		
			Further announcements about specific regional funding components will be made in the coming weeks.		
			WALGA is supporting and promoting a Department of Communities 'Supporting Communities Program' workshop on 2 February. This will give Local Governments an opportunity to give comment and feedback on the new model of Supporting Communities Program.		

# **MOTION**

# That the Zone Status report be received

# SOUTH WEST ZONE WA LOCAL GOVERNMENT ASSOCIATION

# FINANCIAL REPORT FOR THE YEAR ENDED 30 JUNE 2018

DETAILS	2017/18 ANNUAL BUDGET	2017/18 ACTUAL
	\$	\$
Opening Cash Funds at 1 July	12,353	12,387
Revenue		
Interest on Investment	100	84
Member Council Contributions	7,200	7,200
Total Revenue	7,300	7,284
Expenditure		
Secretarial Service	(7,000)	(7,000)
Sundry Creditor	(0)	(88)
Miscellaneous Expenses	(100)	(260)
Total Expenditure	(7,100)	(7,348)
Surplus (Deficit) for Period	200	(64)
Closing Funds at 30 June 2018	12,553	12,323

# Closing Funds at 30 June 2018 Represented By:

# Cash at Bank

 Cheque Account
 \$481

 Term Deposit 1.1% - Holding Investment
 \$11,930

 \$12,411

Less Creditor

May 2018 Presentation Plaque (\$88)

Net Assets Available at 30 June 2018 \$12,323

# 11. Finance

# **MOTION:**

Moved Cr M	Bennett Secon	ded Cr P Omo	odei   Carried

# THAT:

# 1. The financial report be received,

# 11.1 Financial Reports

# SOUTH WEST ZONE WA LOCAL GOVERNMENT ASSOCIATION

# FINANCIAL FOR THE PERIOD ENDED 31 JULY 2018

DETAILS	2017/18 ACTUAL \$	2018/19 ANNUAL BUDGET \$	2018/19 ACTUAL TO DATE \$
Opening Funds at 1 July	12,387	12,427	12,323
Revenue Interest on Investment Member Council Contributions	84 7,200	100 7,200	6,000
Total Revenue	7,284	7,300	6,000
Expenditure Secretarial Service Miscellaneous Expenses	(7,000) (348)	(7,000) (100)	(0) (7)
Total Expenditure	(7,348)	(7,100)	(7)
Surplus (Deficit) for Period	(64)	200	5,993
Closing Funds	12,323	12,627	18,316

# Closing Funds at 31 July 2018 Represented By:

Cash at Bank

 Cheque Account
 \$6,386

 Term Deposit 1.1% - Holding Investment
 \$11,930

 \$18,316
 \$18,316

 Less Creditor
 (\$0)

 Net Assets Available at 31 July 2018
 \$18,316

# 11.2 Payments

Executive Officer for administrative services \$1400

Moved	Cr	Seconded	Cr	Carried	
-------	----	----------	----	---------	--

# MOTION:

# THAT:

# 1. The accounts be approved for payment

# 12. Schedule of meetings 2018

The following dates are agreed for meetings for the next 12 months retaining the practice of meeting on the 4<sup>th</sup> Friday of the month.

Month	Location	Agenda
23 <sup>rd</sup> November	Capel – Busselton have requested a swap due to local commitments	Senior TRANSWA Officer

# 13. Closure

The Deputy President thanked members and visitors for their attendance and the City of Bunbury members and their staff for the hospitality extended to the Zone Delegates and closed the meeting at 12.10 pm.

# Memorandum of Understanding

# Member Councils of the South West Zone Western Australian Local Government Association

for

The provision of mutual aid during emergencies and post incident recovery

24 August 2018

# Memorandum of Understanding

# 1. Purpose

The purpose of this Memorandum is to:

- Facilitate the provision of mutual aid between member Councils of i) the South West Zone of the Western Australian Local Government Association during emergencies and post incident recovery.
- ii) Enhance the capacity of our communities to cope in times of difficulty.
- Demonstrate the capacity and willingness of participating Councils to iii) work co-operatively and share resources within the region.

# 2. Parties to the Agreement

- Shire of Augusta-Margaret River
- Shire of Boyup Brook
- Shire of Shire of Bridgetown-Greenbushes
- City of Bunbury
- City of Busselton
- Shire of Capel
- Shire of Collie
- Shire of Dardanup
- Shire of Donnybrook-Baling up
- Shire of Harvey
- Shire of Manjimup
- Shire of Nannup

# 3. Definitions

Definitions for terms contained within this Memorandum are as contained in the Emergency Management Act 2005 and Emergency Management Act Regulations 2006.

# 4. Guiding Principle

The guiding principle of this Memorandum is that any support given by a local government in a particular emergency event shall be at the discretion of the Council giving the support, and of a level that will not unduly compromise the operability of the Council giving the support.

# 5. Partnering Objectives

Partners to this Memorandum, in times of community distress due to an emergency incident, agree where possible to:

- i) provide whatever resources may be available within the means of that Council to respond to the emergency incident if requested; and
- ii) provide whatever resources may be available within the means of that Council to assist with post incident recovery in the community.

# 6. Allocation of Resources

- i) This Memorandum acknowledges that the allocation of a participating Council's staff resources and plant is an operational issue, and as such is the responsibility of the CEO of the Council seeking to offer aid.
- ii) This Memorandum seeks to demonstrate that the CEO's commitment to supporting other Councils in need is backed by the elected members of a participating Council.

# 7. Partnering Expectations

- i) To provide where possible both physical and human resources to assist with the recovery management during emergencies. The type of assistance initially is to assist immediate response and recovery of a short duration. Ongoing protracted assistance, but still in the absence of the emergency being declared a disaster, will be subject to further negotiation and agreement in writing between the parties concerned.
- ii) To ensure that all requests for support will be made through the Incident Controller (IC) of the designated Hazard Management Agency (HMA) for the incident, in consultation with the designated Local Recovery Coordinator (LRC) and the Local Emergency Coordinator (LEC).
- iii) To ensure all personnel and equipment provided are covered by the providers own insurance.
- iv) Providers of support will be responsible for all costs associated with its legislative responsibilities for it's employees and equipment incurred during the provision of support unless otherwise agreed in writing.

- v) The Requester for support will be responsible for all incidental costs associated with the Provider's personnel and equipment such as catering, accommodation, OHS issues, transport, fuel and storage.
- vi) In the event the emergency is of sufficient scale to qualify for State and Commonwealth Funding assistance, such assistance will be sought in compliance with relevant State and Commonwealth Policies.

# 8. Duration and Amendment

- i) This Memorandum will come into effect at the date of signing by all parties.
- ii) This Memorandum will remain in force for an unstipulated period, with each member having the opportunity to withdraw from the Memorandum at a time of their own choosing.
- iii) This Memorandum shall not be altered varied or modified in any respect except by agreement of all parties in writing.

# 9. Termination

This Memorandum may be terminated by mutual agreement of all parties in writing at any time.

# 10. Withdrawal

Any party may withdraw from this Memorandum by giving three months' notice in writing to the Executive Officer of South West Zone Western Australian Local Government Association and to the other member Council's respective Chief Executive Officer's, at any time.

# 11. Notices

Communications in relation to this Memorandum must, unless otherwise notified in writing, be addressed and forwarded as follows:

Executive Officer South West Zone Western Australian Local Government Association 9 Lisa Road AUSTRALIND WA 6233; and

The official address of each member Council.

# 12. Agreement and Signing

Agreement to the MOU will be provided on the certificates attached separately signed by each CEO and forwarded to the Executive Officer (Entitled Annex A to MOU Emergency Support).

Annex A - MOU Emergency Support

# **CERTIFICATE OF AGREEMENT**

The Council of the
Agrees to abide by the terms of this Memorandum of Understanding (MoU) to provide mutual aid during emergencies and post incident recovery in accordance with the MOU – until the MoU is terminated as defined in parts 9, 10 and 11 of this MoU.
Chief Executive Officer:
Date:

Please forward the signed copy of this certificate to the Executive Officer, SWI - WALGA

<u>erfisher@iprimus.com.au</u>

# **Attachment 9.3**



# Shire of Nannup

# Bush Fire Advisory Committee Meeting

Committee Meeting held Monday 6<sup>th</sup> August 2018 at 7.00pm in Council Chambers at the Nannup Shire Office

# BUSHFIRE ADVISORY COMMITTEE MINUTES

# 1. DECLARATION OF OPENING

Deputy Chairperson Cr Patricia Fraser opened the meeting 7:02pm

# 2. RECORD OF ATTENDANCE/APOLOGIES

# **Attendance**

(PF) Cr Patricia Fraser – Shire of Nannup Councillor (Deputy Chairperson)

(RM) Robin Mellema- Chief Bush Fire Control Officer

(AK) Ashley Kidd- Deputy CBFCO

(MS) Mark Scott- Balingup Road FCO

(IW) Ian Wishart - Carlotta Bush FCO

(JP) John Patman- Darradup BFB

(SM) Steve Mulvaney- Darradup FCO

(RB) Rob Bootsma - CESM

(VL) Vic Lorkiewicz- East Nannup FCO

(CC) Carey Curtis- Nannup Brook FCO

(PL) Paul Lamers-North Nannup FCO

(MM) Mark Moore - DBCA Blackwood

(KL) Keith Lilley- DBCA Donnelly

(DP) Duncan Palmer - DBCA Donnelly

# **Apologies**

Cr Cate Stevenson– Shire of Nannup Councillor (Chairperson)

Gerald Brown - Cundinup FCO

John Gaunt - Peerabeelup FCO

Peter Thomas - DFES District Officer

Jeff Bennett – DBCA Donnelly

John Dunnet - Scott River FCO

### 3. PETITIONS/DEPUTATIONS/PRESENTATIONS

None

# 4. CONFIRMATION OF MINUTES OF PREVIOUS MEETINGS

(CC) asked if the minutes can be distributed prior to the meeting to allow enough time to read.

### Motion

"The Minutes of the Bushfire Advisory Meeting of the Shire of Nannup held in the Council Chambers on 7<sup>th</sup> May 2018 be confirmed as a true and correct record".

Moved: Mark Scott CARRIED

Seconded: Robin Mellema

# 5. BUSINESS ARISING FROM THE PREVIOUS MINUTES

None

# 6. REPORTS

- 6.1 Chief Bush Fire Control Officer
  - Informed the committee the High Season Vehicle (HSV) has been returned to Perth for evaluation for safety upgrades for continued service. The appliance was a significant benefit to the Shire and he hoped another HSV or the capital proposal for a new HT appliance is approved.
  - Superintendent Mr John Tillman and Acting Superintendent Danny Mosconi have and are leaving the region for career advancement within DFES. (RM) wishes both John and Danny the very best and thanked them for the years of service in LSW with their guidance and management skills.
  - (RM) thanked all brigades and their members for a busy season locally.
- 6.2 Deputy Chief Fire Control Officer Report attached
- 6.3 Community Emergency Services Manager/Training Coordinator Report attached.
- 6.4 Councillor No report
- 6.5 Brigade's FCO Report

# 6.5.1 Balingup Road FCO (MS)

- Thanked all firefighters that assisted with fires in the Balingup Road area.
- Encouraged brigades to do an equipment audit, a couple of members had pumping equipment that could have been utilised during the fire.
- FPC provided equipment and personnel to assist with the fires, (MS) thanked FPC for their support.

# 6.5.2 Carlotta FCO - (IW)

- Carlotta had two incidents; one involving a vehicle on fire and the other a water cooler in a house emitted an electrical smell. Both incidents were referred to VFRS to attend. Carlotta were supporting if required.

# 6.5.3 Cundinup FCO – No report

# 6.5.4 Darradup FCO (SM)

- Quiet at the moment too wet to burn
- Organising training courses for new members
- Volunteers busy with shed upgrade

# 6.5.5 East Nannup FCO – (VL)

- Folly fires were attended by brigades and property owners should be providing fire suppression and not always relying on volunteers to attend fires well within their property.
- Shed progressing well awaiting confirmation of official opening date.
- Handing over fires to owners to managed.

# 6.5.6 Nannup Brook FCO (CC)

- Permits season should not have opened early considering the weather.
- (RM) had stated the season was opened early due to significant rains which would allow property owners time to burn prior to winter rains. (RB) said chiefs all agreed to open the season to burn from knowledge surrounding shires had opened the season but the weather changed causing all shires to respond to out of control burns. This unusual weather event with control burns were managed locally. (VL) said we should consider each year whether to open the season early or not this will depend on the circumstances at that time. All committee members agreed with (VL).
- Training was an issue with 3 experienced members not wanting to attend the 3 day firefighting course IFF & BFF (Introduction to Fire Fighting & Bush Fire Fighting). (CC) was concerned that they are losing members and 3 days of training is too long, especially when volunteers have to give up their time over weekends. (MS) supported (CC) and stated back in the nineties fire fighters only completed one day of training to be able to go on the fire ground. (RB) stated other shires run IFF & BFF for 3.5 days with students also completing the AIIMS Awareness either online or for two hour session, whereas Nannup completes the IFF & BFF in 3 days with AIIMS Awareness in that time. (RB) indicated he would take this question on notice and investigate. (MS) asked where the information that decided the minimum standard for firefighting in Nannup is. Committee members wanted (RB) to research the possibility to reduce the training to one day for new firefighters. (RB) said he would take this on notice and get back to members. All committee members agreed with the training be reduced to one day, except (SM) opted to abstain from voting. (See Attachment 1, Page 8)

# Motion

"BFAC recommend that council support the development of a one day firefighter course".

Moved: Mark Scott 7 for, 1 abstained

Seconded: Carey Curtis

- 6.5.7 North Nannup FCO (PL)
  - The brigade has had their AGM with executive membership information forwarded to the shire
- 6.5.8 Peerabeelup FCO No Report
- 6.5.9 Scott River FCO No report
- <u>6.6</u> Department of Fire and Emergency Services No report

- 6.7 Department of Bio-diversity Conservation and Attractions (Parks & Wildlife)
  - Reports attached
  - The 3 representatives from DBCA provided an in-depth report on the 3 year prescribed burn program. They also provided some information with the complexities with performing prescribed burns with neighbouring stakeholders where the burns are conducted.
  - They answered questions on notice from the committee where possible.

# 7. GENERAL BUSINESS

# 7.1 BFAC AGM

(RB) informed the committee that executive member's positions; Chief BFCO, Deputy Chief BFCO, Chairperson and Deputy Chairperson require voting. All incumbents are prepared to continue in their roles. No other nominations, committee voted for status quo for committee executive.

# **Motion**

"BFAC agrees to current executive incumbents as status quo".

Moved: Ian Wishart CARRIED

Seconded: Mark Scott

# 7.2 Additional Deputy Chief BFCO

(RB) informed the committee it has been brought to his attention from (RM) to have a second Deputy Chief BFCO. (RM) said in the past a second Deputy Chief was used successfully and due to the distances between the north and south of the shire it was a good idea. The suggestion of John Patman to fulfil the role was the preferred choice based on his vast experience and knowledge as Chief. All committee members agreed and a motion was put forward.

# Motion

"The BFAC endorses the additional position of Deputy Chief BFCO and that John Patman is nominated for the position".

Moved: Robin Mellema 7 for, 1 abstained

Seconded: Ashley Kidd

# 7.3 Chief Honorarium

(RB) Asked the Chief BFCO and Deputy Chief BFCO's to leave the Council Chambers so the committee can discuss the honorarium. (RB) explained to the

committee in the past an honorarium was provided for chiefs from information provided. Other shires provided an honorarium for their chiefs; this was common practice due to the requirements of the position and expected higher duties while performing the role. Numerous discussions around the table were debated on the honorarium value for each of the positions; it was decided to offer \$1,500 for the Chief BFCO and each Deputy Chief BFCO receives \$750.

# Motion

"The Chief BFCO and Deputy Chief BFCO's receive an honorarium of \$1,500 and \$750 each respectively".

Moved Mark Scott
Seconded Ian Wishart

5 for, 1 abstained

# 7.4 Mobilisation

(RB) informed the committee it was necessary to notify the Chief, Deputy Chief or CESM if a brigade mobilises to an incident. This is an Occupational, Health and Safety requirement for all firefighters. There was one situation where a brigade appliance self-mobilised to an incident without notifying the above mentioned personnel.

# 7.5 Brigade fire season preparation

(RB) asked brigades to make sure all appliances, equipment and documentation was ready and up to date for the coming fire season.

# Other General Business around the table

(IW) asked (RM) about the roadside vegetation along Vasse Hwy next to Crothers property opposite the Houghton Winery. (RM) said there is may be some funds in shire to address mitigation works but he would need to find out. (RB) said the next MAF 2018/2019 submission allowed for mitigation work to be performed their but was waiting on the success of the submission; hopefully (RB) will be notified of approved treatments. (RB) also stated the shire depot had completed firebreaks for a mosaic burn to be performed. Further work was required to remove some non-indigenous vegetation. (MS) asked whether the shire has a document to hand over to property owners there responsibility with managing fires once brigades removed the initial threat and the property owner to provide further patrolling and suppression in case of further ignitions.

(MS) said RM, AK, JP and RB to have authority to employ earthmoving contractors to perform work in an emergency up to the value of \$4,999.

(SM) asked if reducing firefighting members would reduce insurance premiums. (RB) on notice will get back to the committee.

(VL) asked DBCA representatives was Parks & Wildlife going to grade the Gold Gully Road as the road condition was very poor. (MM) stated it was not a gazetted road and

Parks & Wildlife had limited funds for grading roads; only grading for roads around prescribed burns. (VL) said the road in the past received grading at least once a year if not more and now speed restriction signs are in place. (MM) said Parks & Wildlife did not install speed signs on the road. (VL) was concerned with gaining quick access to Donnelly Holiday Village in an emergency. Committee resolved to bring it to councillors attention.

# **Motion**

"Shire to investigate the possibility of maintaining Gold Gully Road to Donnelly Holiday Village for emergency responses".

Moved: Vic Lorkiewicz CARRIED

Seconded: lan Wishart

8. DATE FOR NEXT MEETING PROPOSED

Monday 5<sup>th</sup> November 2018 at 7:00pm (1900 hrs)

9. **CLOSURE OF MEETING** – 8:45pm

# Attachment 1.

Policy Number:	BFC 3	
Policy Type:	Bushfire Control	
Policy Name:	Bushfire Brigade Training	
Policy Owner:	Chief Executive Officer	

# POLICY

The Council duty of care recognises the competencies contained in DFES Introduction to Fire Fighting and Bushfire Fighting courses to be the desired minimum requirement for fire fighters on fire ground in the Nannup Shire area.

Related Policies		
Related		
Procedures/Documents		
Delegated Level		
Adopted	OM 27 February 1997	
Reviewed	OM 25 January 2018	

## **Shire of Nannup CESM Report 6-08-2018**

- This financial year's ESL has been spent and I am currently working through the COA's from the Synergy accounting software report in relation to brigade expenses. I have to provide a report to DFES Head Office prior to the 31<sup>st</sup> August. The 2018/19 quarterly ESL funds are available for brigades to access operational equipment based on the ESL Manual 2018/19.
- The East Nannup fire shed is complete other than external shed signage and minor paintwork. Equipment has been purchased for the shed ready for the 2018 fire season. The current official opening day for the shed will be either 20<sup>th</sup> or 21<sup>st</sup> October 2018. This will be in conjunction with 2 or possibly 3 brigade openings in the Shire of Augusta-Margaret River.
- The Darradup Volunteer Bush Fire Brigade upgrade is progressing although the weather and contractors commitments have slowed the process.
- I attended a RMS (Resource Management System) training course to enable modifying firefighter membership status.
- I attended an IPRS (Integrated Planning and Reporting System) to finalise brigade reports to incidents attended.
- The Mitigation Activity Fund 2017/2018 is finished with most of the work completed except for some minor burning due to the weather. The MAF 2018/2019 has been submitted from the Shire of Nannup to the OEM (Office of Emergency Management) for their consideration. The MAF 2018/2019 submitted was for \$487,000 which was for other reserves in the shire to have mitigation work performed with a significant amount of work in the Jalbarragup area.
- I attended the Storm & Flood workshops organised by Vik Cheema District Emergency Management Advisor OEM with Nannup hosting the workshop at the Recreation Centre with 6 shires and 60 people from all agencies in attendance. The next workshop will be Bushfire at the same venue and same numbers of participants on the 7<sup>th</sup> November 2018.
- The State Bushfire Exercises are being conducted around the state. Recently DFES Manjimup Office was the IMT testing the Regional Operation Centre (ROC) & State Operation Centre (SOC). Similarly Manjimup was performing the ROC role with other regional offices performing other roles. Regional Offices and the SOC in Cockburn are testing their procedures for the coming fire season. More exercises are planned around the state.
- I attended the Emergency Media & Public Affairs (EMPA) conference in Perth on the 6<sup>th</sup> 8<sup>th</sup> June with speakers from around the world. The common theme was local knowledge in recovery is the key to a successful outcome.
- I will be attending the CESM workshop on the 4<sup>th</sup> September prior to the AFAC conference.
- The AFAC conference is on this year in Perth on 5<sup>th</sup> 7<sup>th</sup> September with a very comprehensive program over the two days.

- The Nannup Brook HSV (old Vasse 3.4 Tanker) is returning to Perth for an evaluation regarding its upgrades and whether it will return to service. Based on the age and no deluge system I think DFES will retire the vehicle.
- The Fuel Hazard Reduction & Firebreak Notice 2018/2019 together with the Fire Notes 2018/2019 has been edited with updated brigade information ready for printing.

## **Shire of Nannup Training Coordinator Report 6-08-2018**

- Performed On Road Driving course at Dunsborough Fire Station on the 19<sup>th</sup> & 20<sup>th</sup> May.
- Performed Pump Operations course at Busselton VFRS Station on the 26<sup>th</sup> & 27<sup>th</sup> May.
- Winter Burning Program was demonstrated at a property in Jalbarragup on the 8<sup>th</sup> July with approximately 18 in attendance.
- Currently reviewing the new training courses for volunteer firefighters, basically the
  courses are reverting to smaller training sessions to assist volunteer commitments
  whether it be in a large group, individuals to one or two days courses as it is now to
  sessions lasting only a couple of hours. The key is flexibility to cater for volunteers with
  work and home commitments. I have been involved in several new training course
  layouts providing feedback to curriculum writers to fine tuning the course presentation
  and key requirements for competency.
- The On & Off Road Driving courses scheduled in Nannup have been postponed due to lack of numbers but an alternative date will be scheduled and advertised shortly.
- The IFF & BFF courses have been re-scheduled to 1<sup>st</sup> September and the 6<sup>th</sup> & 7<sup>th</sup>
  October respectively at the Nannup SES facility.
- I have liaised with the DBCA (Parks & Wildlife) about participating on their Heavy Tanker
  Off Road Driving course to become an endorsed instructor and provide Nannup fire
  appliance truck drivers the opportunity to participate on the course and receive
  competencies. This course was developed together with DFES, LG & DBCA and the
  eastern states to provide specific training for fire truck drivers in our off road environment.
- If brigades would like some additional training during one of their training sessions for example, radio communications, mapping, drafting water, pump fault finding can you get in contact with me to arrange a suitable time.
- We have two members wanting to complete the FCO course, I will liaise with other shires to see if we can share a venue and trainer assessors.

### **Rob Bootsma**

## Deputy CBFCO Ashley Kidd – Report for BFAC Meeting 06 August 2018

I attended a Lower South West ROAC meeting on 21<sup>st</sup> June 2018 at the Augusta Margaret River SES Building, Margaret River. There was a full day of discussions and some of the more relevant issues discussed that concerned local Brigades or may impact Brigades in our Shire are discussed below.

- Up until the date of the meeting there had been 65 x 000 calls in the LSW. One was a P&W escape however the remainder were private burns, predominantly in the shoulder season.
- The LSW Leaders Forum arranged for the 25<sup>th</sup> August at the Margaret River Explorus Adventure Learning will be a joint activity with both VFRS and BFB involvement.
- A reminder was given that all mitigation funding has to be spent before 31<sup>st</sup> August.
- Pre-formed IMT's are to be developed with Local Government being encouraged to identify personnel to fulfil IMT and ROC positions. It is considered essential that Volunteers and local knowledge is included in all levels of regional incident management.
- The Future Fleet project is being reviewed. Operational Fleet will drive the short, mid and long term requirements for appliance design and delivery. Some consideration is being given to Slip On tankers in this project.
- Joy Hamlyn, BRMO DFES LSW advised that 13 and 15 year old girls are being actively involved in control works.
- Murray Carter, Executive Director Rural Fire Division advised that:
  - Centre of Excellence is likely to have a staff of 15 18.
  - Grant funding arrangements are not ideal and attempts are being made to introduce a rolling funding model.
  - o In the past there have been some shady sub-divisions and land developments that have made fire control works difficult in these areas.
  - Following the presentation a discussion was held on various relevant topics including; the use of a common language, capacity of CESMs, new positions as part of the reform and MAF funding.
- The issue of landholders burning in the lead up to extreme weather conditions as in May was raised and if there were any legislative opportunities to restrict this happening again. An overview of how Section 46 of the Bush Fires Act can be used to control this issue was given in short a Chief FCO or LG can prohibit or postpone the lighting of a fire, if it is considered that it may escape from the land on which it is proposed to be lit. Notification to the public can be by the same process as is used for harvest and vehicle movement bans.

Failure to comply could result in a \$10,000 fine. Danny Mosconi will send out a summary of Section 46 to members.

- A brief discussion on nationally recognised training revealed certain issues including the fact that trainers need Cert A level; however, this matter will be discussed further at the next ROAC.
- Eight Local Governments participated in a Permit to Burn trial. The CESM has logon credentials to a customisable electronic format Permit to Burn document.

## Ashley Kidd DCBFCO





# Warren Region Update for BFAC meeting Monday 6 August 2018 Prescribed Burning

The Warren Region has completed its annual burn program. Burning in the 2017/18 year has saw 27 burns commenced and 22 burns completed totalling 55, 572 ha (see attached maps). Unseasonal autumn weather conditions enabled the department to continue burning well into May throughout the south west.

The burns were for a variety of purposes including townsite protection, silviculture, biodiversity management and broad scale fuel reduction. Three notable burns include DON\_015 Gloucester National Park, FRK\_058 Walpole and DON\_077 Dordagup mixed fuel burns directly adjacent to Pemberton, Walpole and Quinninup respectively.

Planning for the upcoming 2018/19 annual burn program is now underway

#### **Bushfire**

The 2017/18 fire season has been relatively mild. Crews have responded to 29 fires totalling approximately 1,500 ha. Crews also assisted other regions during bushfire events.

## **Wine and Grapes**

In 2016/17 some conflict occurred with grape ripening and prescribed burning occurring simultaneously due to unusual weather conditions, and this impacted the amount of prescribed burning achieved. The Warren Region has undertaken even more extensive liaison with wine grape growers over the last 12 months to reduce conflicts and address concerns regarding smoke taint and wine grapes.

Liaison has occurred with the state association (Wines WA), five regional wine grape associations, and many individual grape growers. The liaison has been extremely successful and grape growers in the region have now indicated they have finished picking.

Consultation and engagement is commencing regarding the 2018/19 burn program.

A map of Warren District 3 year burn program is available on request.

Duncan Palmer
District Manager - Donnelly District – Pemberton
Parks and Wildlife Service
Department of Biodiversity, Conservation and Attractions

To: Shire of Nannup

From: Blackwood District, Parks and Wildlife.

Date: 6 August 2018

Subject: Bush Fire Advisory Committee.

### **Bushfire-**

The Blackwood District had 82 bushfires reported this season. These were a combination of lightning strikes, abandoned cars and campfires and some with unknown causes with a number of arson reports submitted to Bunbury detectives.

## Prescribed Burning-

Priority Burns in the Nannup Shire for Spring 2018. The district has approximately 23,000 hectares approved for prescribed burning for Autumn 2018 and Spring 2019.

- Beaton BWD 004 654 hectares
- Jalbarragup BWD\_013 683 hectares
- Chester- Moonah BWD 080 17825 hectares
- McGregor Millbrook BWD\_102 2000 hectares shared between Shire of Nannup and City of Busselton
- Gregory BWD 118 1736 ha

The department completed approximately 7000 hectares of autumn prescribed burning across the Blackwood District with the only burn in the Shire of Nannup being Chester Moonah. Further Autumn and early winter burning saw pine heaps burnt to allow for pine seedling planting across the district.

Autumn achievements for prescribed burns were -

CHESTER MOONAH – 2500ha across the southern boundary which now is set up for a much larger area of approx. 14,000 ha in Spring. JOLLY FOREST BLOCK – 3981 ha MUNRO FOREST BLOCK – 450 ha

As mentioned previously, the district has completed a major upgrade of firebreaks within the Chester and Moonah blocks associated with prescribed burn BWD\_080 and this is now set up for ongoing prescribed burning when appropriate to build on autumn 2018 achievements.

 The Blackwood District has consolidated our 1 and 3 year burn plans. If there are any special areas that are considered high risk and that need to go onto the burn program please contact Ed Hatherley at the Blackwood District as soon as possible to discuss.

Mark Moore
Fire Operations Officer
Blackwood District Parks and Wildlife Service.

## In response to item 6.5.6 (training)

## BFAC 6<sup>th</sup> August 2018 minutes:

Training was an issue with 3 experienced members not wanting to attend the 3 day firefighting course IFF & BFF (Introduction to Fire Fighting & Bush Fire Fighting). (CC) was concerned that they are losing members and 3 days of training is too long, especially when volunteers have to give up their time over weekends. (MS) supported (CC) and stated back in the nineties fire fighters only completed one day of training to be able to go on the fire ground. (RB) stated other shires run IFF & BFF for 3.5 days with students also completing the AIIMS Awareness either online or for two hour session, whereas Nannup completes the IFF & BFF in 3 days with AIIMS Awareness in that time. (RB) indicated he would take this question on notice and investigate. (MS) asked where the information that decided the minimum standard for firefighting in Nannup is. Committee members wanted (RB) to research the possibility to reduce the training to one day for new firefighters. (RB) said he would take this on notice and get back to members. All committee members agreed with the training be reduced to one day, except (SM) opted to abstain from voting.

(MS) asked where the information that decided the minimum standard for firefighting in Nannup is?

Correct training based on the statement below is recommended by DFES.

"In the interests of safety, DFES does not send new volunteers straight to an emergency incident. There is a formal registration, induction and training process to ensure emergency services volunteers are ready to attend. Responding to a bushfire, cyclone, storm or flood can be very dangerous and volunteers are only deployed after they have completed the training and other safety requirements".

Council recognises that they have a duty of care for persons engaged as volunteer bush firefighters and require these persons to have carried out the minimum training necessary for volunteers to be engaged on a fire ground in the Shire of Nannup. Therefore the Shire of Nannup Council have endorsed and applied as policy the minimum requirement for fire fighter volunteers. (Refer to policy number BFC 3 "Bushfire Brigade training" as attached, see page 8.)

## Response

Therefore based on the policy as written, training cannot be reduced as proposed by BFAC committee members.

## Attachment 12.1.1

## **Register of Delegated Development Approvals**

Application Number	Owner's Name	Applicant's Name	Assessment Number	Property Address	Type of Development	Works or Use	Value of building work	Date Received	Advertised	Issue Date	Authority
2018/37	Steven Johnstone & Maree Tinker	Steven Johnstone & Maree Tinker	A1298	Lot 61(2581) Balingup-Nannup Rd, Nannup	Sign application	Works	\$1,000.00	31/07/2018	Yes - 2 weeks	31/08/2018	Delegated - CEO
2018/38	Askino Pty Ltd	Trevor Hine	A920	Lot 500 Brockman Hwy, Nannup	Storage shed on Special Use zoning	Works & Use	\$18,000.00	6/08/2018	Yes - 2 weeks	Withdrawn	
2018/39	Norm Steer & Margaret Dean	Norm Steer & Margaret Dean	A1526	Lot 612 (30B) Walter St, Nannup	Oversize outbuilding	Works	\$9,500.00	8/08/2018	Yes -2 weeks	28/08/2018	Delegated - CEO

## Attachment 12.3.1



# MONTHLY FINANCIAL REPORT (Containing the Statement of Financial Activity) For the Period Ended 31 July 2018

## LOCAL GOVERNMENT ACT 1995 LOCAL GOVERNMENT (FINANCIAL MANAGEMENT) REGULATIONS 1996

## **TABLE OF CONTENTS**

Monthly Sum	imary information	2 - 3
Statement of	Financial Activity by Program	4
Statement of	Financial Activity By Nature or Type	5
Statement of	Capital Acquisitions and Capital Funding	6
Note 1	Significant Accounting Policies	7 - 9
Note 2	Explanation of Material Variances	10
Note 3	Net Current Funding Position	11
Note 4	Cash and Investments	12
Note 5	Budget Amendments	13
Note 6	Receivables	14
Note 7	Cash Backed Reserves	15
Note 8	Capital Disposals	16
Note 9	Rating Information	17
Note 10	Information on Borrowings	18
Note 11	Grants and Contributions	19
Note 12	Trust	20
Note 13	Details of Capital Acquisitions	21

## SHIRE OF NANNUP

### **Information Summary**

### For the Period Ended 31 July 2018

## **Key Information**

#### **Report Purpose**

This report is prepared to meet the requirements of *Local Government (Financial Management) Regulations 1996, Regulation 34*.

#### Overview

Summary reports and graphical progressive graphs are provided on pages 2 - 3.

#### Statement of Financial Activity by reporting program

Is presented on page 3 and shows a surplus as at 31 July 2018 of \$860,490.

#### **Items of Significance**

The material variance adopted by the Shire of Nannup for the 2018/19 year is \$30,000 or 10% whichever is the greater. The following selected items have been highlighted due to the amount of the variance to the budget or due to the nature of the revenue/expenditure. A full listing and explanation of all items considered of material variance is disclosed in Note 2.

#### **Capital Expenditue**

	% Collected /						
	Completed	Ar	nual Budget		YTD Budget	Υ	TD Actual
Significant Projects							
Grants, Subsidies and Contributions							
Operating Grants, Subsidies and Contributions	0%	-\$	917,438	-\$	917,438	-\$	3,300
Non-operating Grants, Subsidies and Contributions	3%	-\$	488,000	-\$	488,000	-\$	16,789
	1%	-\$	1,405,438	-\$	1,405,438	-\$	20,089
Rates Levied	1%	\$	1,695,864	\$	1,695,864	\$	10,338
% Compares current ytd actuals to annual budget							
		P	rior Year 30	С	urrent Year 30		
Financial Position			June 2017		June 2018		Note
Adjusted Net Current Assets	41%	\$	2,916,818	\$	1,189,498		3
Cash and Equivalent - Unrestricted		\$	1,618,428	\$	2,019,337		3 & 4
Receivables - Rates	8%	\$	1,589,433	\$	132,432		3 & 6
Receivables - Other	727%	\$	20,635	\$	150,031		3 & 6
Payables	15%	\$	382,158	\$	55,860		3

<sup>%</sup> Compares current ytd actuals to prior year actuals at the same time

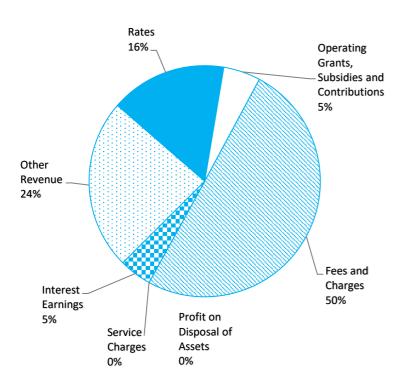
Note: The Statements and accompanying notes are prepared based on all transactions recorded at the time of preparation and may vary due to transactions being processed for the reporting period after the date of preparation.

## **Preparation**

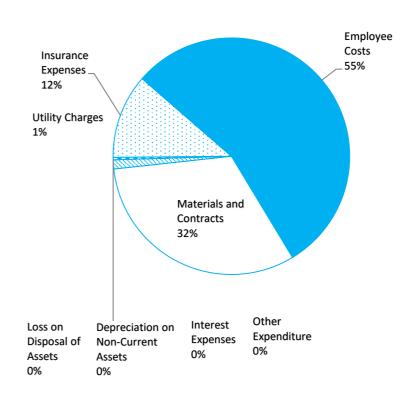
Prepared by: Robin Lorkiewicz
Reviewed by: Tracie Bishop
Date prepared: 19/09/2018

## SHIRE OF NANNUP Information Summary For the Period Ended 31 July 2018

## **Operating Revenue**



## **Operating Expenditure**



#### SHIRE OF NANNUP STATEMENT OF FINANCIAL ACTIVITY (Statutory Reporting Program) For the Period Ended 31 July 2018

	Note	Annual Budget	YTD Budget (a)	YTD Actual (b)	Var. \$ (b)-(a)	Var. % (b)- (a)/(a)	Var.
		\$	\$	\$	\$	%	
Opening Funding Surplus(Deficit)		865,003	865,003	1,427,197	562,194	65%	
Revenue from operating activities							
Governance		0	0	0	0		
General Purpose Funding - Rates	9	1,695,864	1,695,864	10,338	(52,517)	(90%)	
General Purpose Funding - Other		701,964	58,497	5,980	(19,117)	(93%)	
Law, Order and Public Safety		245,790	20,483	1,366	(19,117)	(93%)	
Health		12,975	1,081	7,016	5,935	549%	
Education and Welfare		29,819	2,485	24,336	21,851	879%	
Housing		20,800	1,733	1,200	(533)	(31%)	
Community Amenities		274,868	22,906	11,777	(11,129)	(49%)	
Recreation and Culture		18,436	1,536	(672)	(2,208)	(144%)	
Transport		62,284	5,190	1 404	(5,190)	(100%)	
Economic Services Other Property and Services		24,730 20,000	2,061 1,667	1,494 746	(567)	(28%)	
Other Property and Services	_	3,107,530	1,813,503	63,581	(921)	(55%)	
Expenditure from operating activities		3,107,330	1,013,303	03,301			
Governance		(929,323)	(77,444)	49,772	127,216	164%	
General Purpose Funding		(101,941)	(8,495)	(12,640)	(4,145)	(49%)	
Law, Order and Public Safety		(397,283)	(33,107)	(78,816)	(45,709)	(138%)	
Health		(54,951)	(4,579)	(3,195)	1,384	30%	
Education and Welfare		(117,246)	(9,771)	(15,211)	(5,441)	(56%)	
Housing		(24,410)	(2,034)	(4,815)	(2,781)	(137%)	
Community Amenities		(333,478)	(27,790)	(10,931)	16,859	61%	
Recreation and Culture		(260,588)	(21,716)	(58,071)	(36,355)	(167%)	
Transport		(1,645,135)	(137,095)	(191,004)	(53,909)	(39%)	
Economic Services		(146,695)	(12,225)	(20,603)	(8,378)	(69%)	
Other Property and Services	_	(878,303)	(73,192)	57,204	130,396	178%	
		(4,889,353)	(407,446)	(288,310)			
Financing Costs		(0.000)	(022)	(052)	(0.1)		
Community Amenities		(9,868) 0	(822) 0	(853) 0	(31)	4%	
Transport	_	(9,868)	(822)	(853)	U		
Operating activities excluded from budget		(3,808)	(822)	(833)			
Add back Depreciation		821,280	68,440	0	(68,440)	(100%)	•
Adjust (Profit)/Loss on Asset Disposal	8	118,126	9,844	0	(9,844)	(100%)	
Adjust Provisions and Accruals		0	. 0	7,950	7,950	, ,	
Amount attributable to operating activities	_	(852,285)	1,483,518	(217,633)			
Investing Activities  Non-operating Grants Subsidies and Contributions	11	400 000	A0 667	16 700	0 (22.077)	/500/	
Non-operating Grants, Subsidies and Contributions Proceeds from Disposal of Assets	8	488,000 131,818	40,667 10.985	16,789 0	0 (23,877) (10,985)	(59%) (100%)	
Land Held for Resale	0	151,616	10,965	0	(10,985)	(100%)	
Land and Buildings	13	(150,000)	(12,500)	(4,840)	7,660	61%	
Infrastructure Assets - Roads	13	(495,036)	(41,253)	(7,292)	33,961	82%	_
Infrastructure Assets - Public Facilities	13	0	0	0	0		
Infrastructure Assets - Footpaths	13	0	0	0	0		
Infrastructure Assets - Drainage	13	0	0	0	0		
Heritage Assets	13	0	0	0	0		
Plant and Equipment	13	(228,000)	(19,000)	0	19,000	100%	<b>A</b>
Furniture and Equipment	13 _	(18,000)	(1,500)	(2,090)	(590)	(39%)	
Amount attributable to investing activities		(271,218)	(22,602)	2,568			
Financing Actvities							
Proceeds from New Debentures		(350,000)	(29,167)	(350,000)	(320,833)	1100%	
Proceeds from Advances		350,000	29,167	0	(29,167)	(100%)	
Self-Supporting Loan Principal		43,386	3,616	1,413	(2,203)	(61%)	
Transfer from Reserves	7	293,500	24,458	0	(24,458)	(100%)	
Advances to Community Groups		0	0	0	0		
Repayment of Debentures	10	(43,386)	(3,616)	(1,413)	2,203	61%	<b>A</b>
Transfer to Reserves	7	(35,000)	(2,917)	(1,641)	1,276	44%	<b>A</b>
Amount attributable to financing activities		258,500	21,542	(351,641)			
Closing Funding Surplus(Deficit)	3 _	0	2,347,461	860,490			
O	-	•	_, ,	223,430			

Indicates a variance between Year to Date (YTD) Budget and YTD Actual data as per the adopted materiality threshold. Refer to Note 2 for an explanation of the reasons for the variance.

This statement is to be read in conjunction with the accompanying Financial Statements and notes.

# SHIRE OF NANNUP STATEMENT OF FINANCIAL ACTIVITY (By Nature or Type) For the Period Ended 31 July 2018

	Note	Amended Annual Budget	Amended YTD Budget (a)	YTD Actual (b)	Var. \$ (b)-(a)	Var. % (b)-(a)/(a)	Var
Opening Funding Surplus (Deficit)		<b>\$</b> 865,003	<b>\$</b> 865,003	\$ 1,427,197	<b>\$</b> 562,194	<b>%</b> 65%	_
		303,003	303,003	_,,,	302,131	0370	_
Revenue from operating activities	•	4.005.004	4 605 064	40.000			_
Rates	9	1,695,864	1,695,864	10,338	(1,685,526)	(99%)	•
Operating Grants, Subsidies and		0.47.400	76.450				
Contributions	11	917,438	76,453	3,300	(73,153)	(96%)	•
ees and Charges		421,204	35,100	31,887	(3,213)	(9%)	
ervice Charges		0	0	0	0		
nterest Earnings		41,868	3,489	2,888	(601)		
ther Revenue		31,156	2,596	15,167	12,570	484%	
		3,107,529	1,813,503	63,580			
spenditure from operating activities							
mployee Costs		(1,875,166)	(156,264)	(139,804)	16,460		
laterials		(1,684,257)	(140,355)	(81,161)	59,194	42%	•
ontracts		(114,500)	(9,542)	(34,836)	(25,294)	(265%)	
cility Charges		(92,249)	(7,687)	(3,169)	4,518		4
epreciation on Non-Current Assets		(821,280)	(68,440)	0	68,440		4
terest Expenses		(9,868)	(822)	(853)	(31)	(4%)	
surance Expenses		(182,575)	(15,215)	(29,341)	(14,126)	(93%)	
ther Expenditure		(1,200)	(100)	0	100	100%	. 4
		(4,781,094)	(398,424)	(289,163)			
perating activities excluded from budget							
dd back Depreciation		821,280	68,440	0	(68,440)	(100%)	•
djust (Profit)/Loss on Asset Disposal	8	0	0	0	0		
djust Provisions and Accruals		0	0	7,950	7,950		
Amount attributable to operating activities		(852,285)	1,483,518	(217,633)			
vesting activities							
rants, Subsidies and Contributions	11	488,000	40,667	16,789	(23,877)	(59%)	
oceeds from Disposal of Assets	8	131,818	10,985	0	(10,985)	(100%)	
nd Held for Resale		0	0	0	0		
nd and Buildings	13	(150,000)	(12,500)	(4,840)	7,660	61%	4
frastructure Assets - Roads	13	(495,036)	(41,253)	(7,292)	33,961	82%	4
frastructure Assets - Public Facilities	13	0	0	0	0		
frastructure Assets - Footpaths	13	0	0	0	0		
frastructure Assets - Drainage	13	0	0	0	0		
eritage Assets	13	0	0	0	0		
ant and Equipment	13	(228,000)	(19,000)	0	19,000	100%	4
rniture and Equipment	13	(18,000)	(1,500)	(2,090)	(590)	(39%)	
Amount attributable to investing activities		(271,218)	(22,602)	2,568			
nancing Activities							
oceeds from New Debentures		(350,000)	(29,167)	(350,000)	(320,833)	1100%	
oceeds from Advances		350,000	29,167	0	(29,167)	(100%)	
lf-Supporting Loan Principal		43,386	3,616	1,413	(2,203)	(61%)	
ansfer from Reserves	7	293,500	24,458	0	(24,458)	(100%)	
Ivances to Community Groups		0	0	0	0		
epayment of Debentures	10	(43,386)	(3,616)	(1,413)	2,203	61%	4
ansfer to Reserves	7	(35,000)	(2,917)	(1,641)	1,276		4
Amount attributable to financing activities		258,500	21,542	(351,641)	,		
losing Funding Surplus (Deficit)	3	0	2,347,461	860,490	(1,486,972)	(63%)	
	٠.	U	2,547,401	000,430	(1,400,372)	(0370)	

Indicates a variance between Year to Date (YTD) Budget and YTD Actual data as per the adopted materiality threshold. Refer to Note 2 for an explanation of the reasons for the variance.

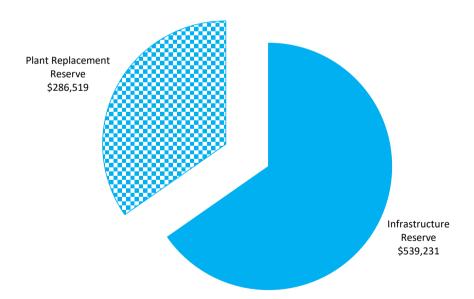
This statement is to be read in conjunction with the accompanying Financial Statements and notes.

## SHIRE OF NANNUP STATEMENT OF CAPITAL ACQUSITIONS AND CAPITAL FUNDING For the Period Ended 31 July 2018

## **Capital Acquisitions**

		YTD Actual	YTD Actual		Amended		
		New	(Renewal	Amended	Annual	YTD Actual	
	Note	/Upgrade (a)	Expenditure) (b)	YTD Budget (d)	Budget	Total (c) = (a)+(b)	Variance (d) - (c)
		\$	\$	\$	\$	\$	\$
Land and Buildings	13	(4,840)	0	0	(150,000)	(4,840)	(4,840)
Infrastructure Assets - Roads	13	(7,292)	0	(495,036)	(495,036)	(7,292)	487,744
Infrastructure Assets - Public Facilities	13	0	0	0	0	0	0
Infrastructure Assets - Footpaths	13	0	0	0	0	0	0
Infrastructure Assets - Drainage	13	0	0	0	0	0	0
Heritage Assets	13	0	0	0	0	0	0
Plant and Equipment	13	0	0	(228,000)	(228,000)	0	228,000
Furniture and Equipment	13	(2,090)	0	0	(18,000)	(2,090)	(2,090)
Capital Expenditure Totals		(14,222)	0	(723,036)	(891,036)	(14,222)	708,814
Capital acquisitions funded by:							
Capital Grants and Contributions				(142,000)	(142,000)	0	
Borrowings				(29,167)	(350,000)	350,000	
Other (Disposals & C/Fwd)				10,985	131,818	0	
Council contribution - Cash Backed Reserve	s						
Infrastructure Reserve		0	0	\$539,231	0	0	(539,231)
Plant Replacement Reserve		0	0	\$286,519	(138,000)	0	(286,519)
Council contribution - operations				(1,388,605)	(392,854)	(364,222)	
Capital Funding Total				(723,036)	(891,036)	(14,222)	





#### Note 1: Significant Accounting Policies

#### (a) Basis of Accounting

This statement comprises a special purpose financial report which has been prepared in accordance with Australian Accounting Standards (as they Critical Accounting Estimates

The preparation of a financial report in conformity with Australian Accounting Standards requires management to make judgements, estimates and (b) The Local Government Reporting Entity

All Funds through which the Council controls resources to carry on its functions have been included in this statement. In the process of reporting on the (c) Rounding Off Figures

All figures shown in this statement are rounded to the nearest dollar.

#### (d) Rates, Grants, Donations and Other Contributions

Rates, grants, donations and other contributions are recognised as revenues when the local government obtains control over the assets comprising the

Revenues, expenses and assets are recognised net of the amount of GST, except where the amount of GST incurred is not recoverable from the (f) Cash and Cash Equivalents

Cash and cash equivalents include cash on hand, cash at bank, deposits available on demand with banks and other short term highly liquid investments (g) Trade and Other Receivables

Trade and other receivables include amounts due from ratepayers for unpaid rates and service charges and other amounts due from third parties for Receivables expected to be collected within 12 months of the end of the reporting period are classified as current assets. All other receivables are

#### General

Inventories are measured at the lower of cost and net realisable value. Net realisable value is the estimated selling price in the ordinary course of *Land Held for Resale* 

Land held for development and sale is valued at the lower of cost and net realisable value. Cost includes the cost of acquisition, development,

#### (i) Fixed Assets

All assets are initially recognised at cost. Cost is determined as the fair value of the assets given as consideration plus costs incidental to the

#### (j) Depreciation of Non-Current Assets

All non-current assets having a limited useful life are systematically depreciated over their useful lives in a manner which reflects the consumption of

Depreciation is recognised on a straight-line basis, using rates which are reviewed each reporting period. Major depreciation rates and periods are:

Asset	Years	Method
Buildings	30 to 100 years	Straight Line
Furniture and Equipment	4 to 20 years	Straight Line
Plant and Equipment	5 to 20 years	Straight Line
Sealed Roads		
formation	not depreciated	
pavement	80 years	Straight Line
seal		
bituminous seals	34 years	Straight Line
asphalt surfaces	43 years	Straight Line
Gravel Roads		
formation	not depreciated	
pavement	80 years	Straight Line
Formed roads		
formation	not depreciated	
pavement	80 years	Straight Line
Footpaths - slab	50 years	Straight Line
Kerbs	100 years	Straight Line
Parks & Gardens	50 years	Straight Line
Water Supply Piping and Draing Systems	75 years	Straight Line

#### (k) Trade and Other Payables

Trade and other payables represent liabilities for goods and services provided to the Council prior to the end of the financial year that are unpaid and (I) Employee Benefits

The provisions for employee benefits relates to amounts expected to be paid for long service leave, annual leave, wages and salaries and are calculated (i) Wages, Salaries, Annual Leave and Long Service Leave (Short-term Benefits)

The provision for employees' benefits to wages, salaries, annual leave and long service leave expected to be settled within 12 months represents the (iii) Annual Leave and Long Service Leave (Long-term Benefits)

The liability for long service leave is recognised in the provision for employee benefits and measured as the present value of expected future payments (m) Interest-bearing Loans and Borrowings

All loans and borrowings are initially recognised at the fair value of the consideration received less directly attributable transaction costs. After initial Borrowings are classified as current liabilities unless the Council has an unconditional right to defer settlement of the liability for at least 12 months **Borrowing Costs** 

Borrowing costs are recognised as an expense when incurred except where they are directly attributable to the acquisition, construction or production (n) Provisions

Provisions are recognised when: The council has a present legal or constructive obligation as a result of past events; it is more likely than not that an (o) Current and Non-Current Classification

In the determination of whether an asset or liability is current or non-current, consideration is given to the time when each asset or liability is expected (p) Nature or Type Classifications

#### Rates

All rates levied under the Local Government Act 1995. Includes general, differential, specific area rates, minimum rates, interim rates, back rates, exOperating Grants. Subsidies and Contributions

Refer to all amounts received as grants, subsidies and contributions that are not non-operating grants.

#### Non-Operating Grants, Subsidies and Contributions

Amounts received specifically for the acquisition, construction of new or the upgrading of non-current assets paid to a local government, irrespective of **Profit on Asset Disposal** 

Profit on the disposal of assets including gains on the disposal of long term investments. Losses are disclosed under the expenditure classifications.

#### **Fees and Charges**

Revenues (other than service charges) from the use of facilities and charges made for local government services, sewerage rates, rentals, hire charges,

#### Service Charges

Service charges imposed under Division 6 of Part 6 of the Local Government Act 1995. Regulation 54 of the Local Government (Financial Management) Interest Earnings

Interest and other items of a similar nature received from bank and investment accounts, interest on rate instalments, interest on rate arrears and Other Revenue / Income

Other revenue, which can not be classified under the above headings, includes dividends, discounts, rebates etc.

#### **Employee Costs**

All costs associate with the employment of person such as salaries, wages, allowances, benefits such as vehicle and housing, superannuation, Materials and Contracts

All expenditures on materials, supplies and contracts not classified under other headings. These include supply of goods and materials, legal expenses, Utilities (Gas, Electricity, Water, etc.)

Expenditures made to the respective agencies for the provision of power, gas or water. Exclude expenditures incurred for the reinstatement of **Insurance** 

All insurance other than worker's compensation and health benefit insurance included as a cost of employment.

#### Loss on asset disposal

Loss on the disposal of fixed assets.

#### Depreciation on non-current assets

Depreciation expense raised on all classes of assets.

#### Interest expenses

Interest and other costs of finance paid, including costs of finance for loan debentures, overdraft accommodation and refinancing expenses.

### Other expenditure

Statutory fees, taxes, provision for bad debts, member's fees or State taxes. Donations and subsidies made to community groups.

#### (r) Program Classifications (Function/Activity)

Shire of Nannup operations as disclosed in these financial statements encompass the following service orientated activities/programs.

#### GOVERNANCE

#### Objective:

To provide a decision making process for the efficient allocation of scarce resources.

#### **Activities:**

Administration and operation of facilities and services to members of council; other costs that relate to the tasks of assisting elected members and

#### GENERAL PURPOSE FUNDING

#### Objective:

To collect revenue to allow for the provision of services.

#### Activities:

Rates, general purpose government grants and interest revenue.

#### LAW, ORDER, PUBLIC SAFETY

#### Objective

To provide services to help ensure a safer community.

#### Activities:

Supervision of various by-laws, fire prevention, emergency services and animal control.

#### HEALTH

#### Objective:

To provide an operational framework for good community health.

#### **Activities:**

Food quality, building sanitation and sewage.

#### EDUCATION AND WELFARE

#### Objective:

To provide services to disadvantaged persons, the elderly, children and youth.

#### **Activities:**

Operation of pre-school, provision of youth support.

#### HOUSING

#### Objective:

Help ensure adequate housing.

#### Activities:

Maintenance of staff and rental housing.

#### COMMUNITY AMENITIES

#### Objective:

To provide services required by the community.

#### Activities:

Rubbish collection services, operation of tip, noise control, administration of the town planning scheme, maintenance of cemetery and maintenance of

#### RECREATION AND CULTURE

#### Objective:

To establish and effectively manage infrastructure and resource which will help the social well being of the community.

#### Activities:

Maintenance of halls, recreation centre and various reserves; operation of library.

#### TRANSPORT

### Objective:

To provide effective and efficient transport services to the community.

#### Activities:

Construction and maintenance of streets, roads, bridges; cleaning of streets, depot maintenance.

#### ECONOMIC SERVICES

#### Objective:

To help promote the shire and its economic wellbeing.

### Activities:

Assistance to tourism, area promotion, building control, noxious weeds, vermin control.

#### OTHER PROPERTY AND SERVICES

#### Objective:

To accurately allocate plant and labour costs across the various programs of Council.

#### Activities:

Private works operations, plant repairs and operations costs.

## **Note 2: Explanation of Material Variances**

Projected Deficit / (Surplus)

The material variance thresholds are adopted annually by Council as an indicator of whether the actual expenditure or revenue varies from the year to date budget materially.

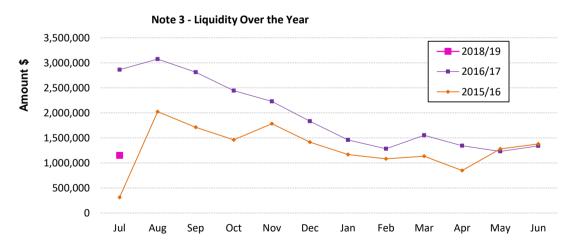
The material variance adopted by Council for the 2018/19 year is \$30,000 or 10% whichever is the greater.

Reporting Program	Var. \$	Timing/ Permanent	Explanation of Variance
Operating Revenues	\$		
Operating Expense	\$0	- -	
	\$0.00	- -	
Capital Expenses			
	\$0.00	- =	
Gross Deficit / (Surplus) Expected		2018/19	
Revenue	\$	-	]
Expenditure	\$	_	

**Note 3: Net Current Funding Position** 

Positive=Surplus (Negative=Deficit)

		Last Years Closing	This Time Last Year	Current
	Note	30 June 2018	31 Jul 2017	31 Jul 2018
		\$	\$	\$
Current Assets				
Cash Unrestricted	4	2,534,384	1,618,428	1,305,659
Cash Restricted - Conditions over Grants	11	(725,551)	0	0
Cash Restricted	4	(19,456)	1,606,457	2,019,337
Receivables - Rates & Rubbish		147,487	1,589,433	132,432
Receivables - Other	6	171,982	20,635	150,031
Interest / ATO Receivable/ Trust	6	15,818	24,553	17,456
Inventories	_	6,240	6,240	6,240
		2,130,905	4,865,747	3,631,157
Less: Current Liabilities				
Payables		(382,158)	(0)	(55,860)
Provisions	_	(394,452)	(396,452)	(386,502)
		(776,610)	(396,452)	(442,362)
Less:				
Cash Reserves	7	19,456	(1,606,457)	(2,019,337)
Restricted Assets		(19,324)	(35,110)	(19,324)
YAC Committee		(16,250)	(16,250)	(16,250)
ATO Liability		(1)	(29,600)	(44,792)
Loans receivable - Clubs/Institutions		(33,844)	(955)	(17,429)
		(49,964)	(1,688,373)	(2,117,133)
Add:				
Cash Backed Long Service Leave		122,864	135,897	117,836
		122,864	135,897	117,836
		1,427,197	2,916,818	1,189,498



**Comments - Net Current Funding Position** 

Note 4: Cash and Investments

					Total		Interest	Maturity
		Unrestricted	Restricted	Trust	Amount	Institution	Rate	Date
		\$	\$	\$	\$			
(a)	Cash Deposits							
	Municipal Bank Account	705,409			705,409	CBA	Tiered	At Call
	Reserve Bank Account		19,337		19,337	CBA	Tiered	At Call
	Trust Bank Account			(49,352)	(49,352)	CBA	Tiered	At Call
	Cash On Hand	250			250	N/A	Nil	On Hand
(b)	Term Deposits							
	Municipal	600,000			600,000	CBA	2.71%	14-Feb-19
	Reserves		2,000,000		2,000,000	CBA	2.71%	14-Feb-19
	Total	1,305,659	2,019,337	(49,352)	3,275,644			

Comments/Notes - Investments

#### Note 5: Budget Amendments

Amendments to original budget since budget adoption. Surplus/(Deficit)

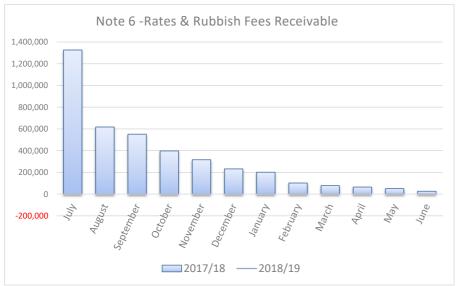
GL Code	Description	Council Resolution	Classification	Non Cash Adjustment	Increase in Available Cash	Decrease in Available Cash	Amended Budget Running Balance
				\$	\$	\$	\$
	Budget Adoption	0	pening Surplus				0
	Permanent Changes						
	Opening surplus adjustment						0
	Capital Expenditure						0
	<u>Transport</u>						0
							0
	<u>Capital Income</u>						0
	General Purpose						0
							0
	Operating Income						0
							0
	Operating Expenditure						0
							0
				0	0	0	0

#### Classifications Pick List


Operating Revenue
Operating Expenses
Capital Revenue
Capital Expenses
Opening Surplus(Deficit)
Non Cash Item

#### Note 6: Receivables

Receivables - Rates Receivable	31 Jul 2018	30 June 2017
	\$	\$
Opening Arrears Previous Years	94,693	78,115
Levied this year	0	1,591,879
Less Collections to date	(10,338)	(1,575,302)
Equals Current Outstanding	84,354	94,693
Net Rates Collectable	84,354	94,693
% Collected	RATES NOT LEVIED YET	94.33%



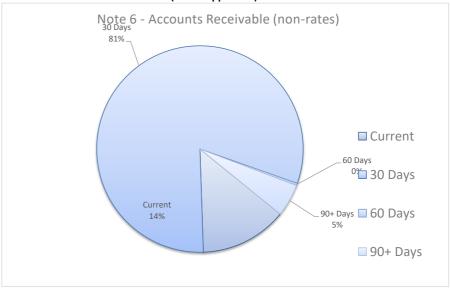
Comments/Notes - Receivables Rates



Error Check

0.00

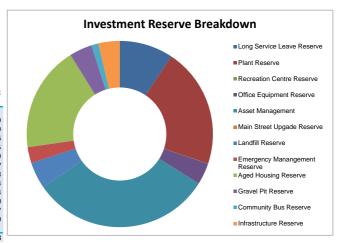
Amounts shown above include GST (where applicable)

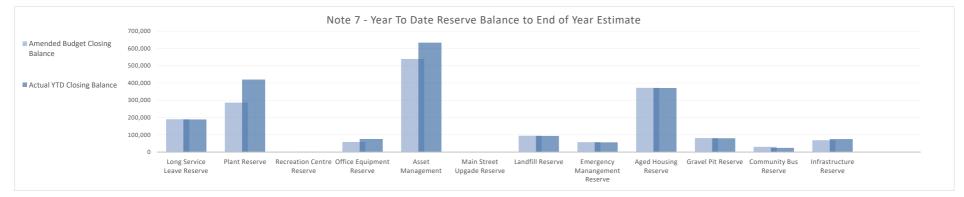


**Comments/Notes - Receivables General** 

#### Note 7: Cash Backed Reserve

		Amended Budget	Actual	Amended Budget	Actual	Amended Budget	Actual	Amended Budget	
	Opening Balance	Interest	Interest	Transfers In	Transfers In	<b>Transfers Out</b>	<b>Transfers Out</b>	Closing	<b>Actual YTD Closing</b>
Name	1/7/2018	Earned	Earned	(+)	(+)	(-)	(-)	Balance	Balance
	\$	\$	\$	\$	\$	\$	\$	\$	\$
Long Service Leave Reserve	188,703	1,500	166	0	0	0	0	190,203	188,869
Plant Reserve	419,519	5,000	370	0	0	(138,000)	0	286,519	419,889
Recreation Centre Reserve	545	0	0	0	0	0	0	545	546
Office Equipment Reserve	75,458	1,000	66	0	0	(18,000)	0	58,458	75,525
Asset Management	633,231	6,000	558	0	0	(100,000)	0	539,231	633,789
Main Street Upgade Reserve	57	500	0	0	0	0	0	557	57
Landfill Reserve	93,746	1,000	83	0	0	0	0	94,746	93,828
Emergency Manangement Reserve	56,234	1,000	50	0	0	0	0	57,234	56,284
Aged Housing Reserve	370,827	1,000	327	0	0	0	0	371,827	371,154
Gravel Pit Reserve	80,000	1,000	0	0	0	0	0	81,000	80,000
Community Bus Reserve	24,376	1,000	21	5,000	0	0	0	30,376	24,397
Infrastructure Reserve	75,000	1,000	0	30,000	0	(37,500)	0	68,500	75,000
	2,017,697	20,000	1,641	35,000	0	(293,500)	0	1,779,197	2,019,338





Note 8: Disposal of Assets

			YTD A	Actual			Amended	Budget	
Asset		Net Book				Net Book			
Number	Asset Description	Value	Proceeds	Profit	(Loss)	Value	Proceeds	Profit	(Loss)
		\$	\$	\$	\$	\$	\$	\$	\$
	Plant and Equipment					131,818	131,818		0
		0	0	0	0	131,818	131,818	0	0

Note 9: Rating Information		Number			YTD A	ctual		Amended Budget			
		of	Rateable	Rate	Interim	Back	Total	Rate	Interim	Back	Total
	Rate in	Properties	Value	Revenue	Rates	Rates	Revenue	Revenue	Rate	Rate	Revenue
RATE TYPE	\$		\$	\$	\$	\$	\$	\$	\$	\$	\$
Differential General Rate											
GRV	8.6979	418	6,793,736	590,912	0	0	590,912	590,912			590,912
UV	0.4534	207	118,337,000	536,540	0	0	536,540	536,540			536,540
UV Pastoral				0	0	0	0		0		0 0
Sub-Totals		625	125,130,736	1,127,452	0	0	1,127,452	1,127,452	0		0 1,127,452
	Minimum										
Minimum Payment	\$										
GRV	928.00	320	2,076,672	296,960	0	0	296,960	314,848	0		0 314,848
UV	1,118.00	200	25,824,398	223,600	0	0	223,600	205,712	0		0 205,712
Sub-Totals		520	27,901,070	520,560	0	0	520,560	520,560	0		0 520,560
		1,145	153,031,806	1,648,012	0	0	1,648,012	1,648,012	0		0 1,648,012
		_,		_,,,,,,			0	_,,,			0
Concession							0				0
Amount from General Rates							1,648,012				1,648,012
Ex-Gratia Rates							47,852				47,852
Specified Area Rates							0				0
Totals							1,695,864				1,695,864

**Comments - Rating Information** 

### **Note 10: Information on Borrowings**

(a) Debenture Repayments

			Prin	cipal	Prin	cipal	Inte	rest
			Repay	ments	Outst	anding	Repay	ments
		New		Amended		Amended		Amended
Particulars	01 Jul 2018	Loans	Actual	Budget	Actual	Budget	Actual	Budget
			\$	\$	\$	\$	\$	\$
Governance								
Loan 37 NCRC	50,561		1,413	17,429	49,148	30,485	853	2,647 *
Loan 39 NMC		350,000		25,957	-	315,690		8,353
					-	0	-	0
	50,561	350,000	1,413	43,386	49,148	346,175	853	11,000

All debenture repayments were financed by general purpose revenue.

### (b) New Debentures

New Debenture for Nannup Music Club has been budgeted for, and July did not have any receipts or payments within the reporting month. It is expected that August 2018 will see both a receipt and expense for the capital Self Supporting Loan.

<sup>\*</sup> Per SSL 2018\_19

#### Note 11: Grants and Contributions

	Grant Provider	Туре	Opening Balance (a)	Amended Operating	Budget Capital	YTD Budget	Annual Budget (d)	Post Variations (e)	Expected (d)+(e)		Actual (Expended) (c)	Unspent Grant (a)+(b)+(c)
				\$	\$	\$				\$	\$	\$
General Purpose Funding												
Grants Commission - General Equalisation	WALGGC	operating	(434,077)	(393,337)	0	(393,337)	(393,337)		(393,337)	0	0	0
Grants Commission - Roads	WALGGC	operating	(262,334)	(208,127)	0	(208,127)	(208,127)		(208,127)	0	0	0
Law, Order and Public Safety												
FESA LEVY DFES	Dept. of Fire & Emergency Serv.	operating - Tied	0	(120,000)	0	(120,000)	(120,000)		(120,000)	0	0	0
Bushfire Management Plan	Dept. of Fire & Emergency Serv.	Operating	(19,140)	(19,140)	0	(19,140)	(19,140)		(19,140)	0	) 0	0
Grant FESA - SES	Dept. of Fire & Emergency Serv.	operating - Tied	0	(12,000)	0	(12,000)	(12,000)		(12,000)	0	) 0	0
CESM MOA Grant	Dept. of Fire & Emergency Serv.	Operating	0	(87,550)	0	(87,550)	(87,550)		(87,550)	0	0	0
Education and Welfare												0
Grants - Community Bus	Contributions	Operating	0	(2,000)	0	(2,000)	(2,000)		(2,000)	0	) 0	0
Local Drug Action Group	Local Drug Action Group	Non-operating	0	0	0	0	0		0	(4,144)	4,144	
Family Fun Day	Dept. Regional Development	Operating	0	0	0	0	0		0	(3,300)	3,300	0
Community Development Grants	Dept. Regional Development	Non-operating	0	0	0	0	0		0	(12,645)	12,645	
Community Development Grants	Dept. Regional Development	Operating	0	(3,000)	0	(3,000)	(3,000)		(3,000)	0		
Department of Local Government, Active Healthy Living		Operating	(10,000)	0	0	0	(40.000)		0	_	0	-
Kidsport	Dept. Regional Development	operating - Tied	0	(10,000)	0	(10,000)	(10,000)		(10,000)	O	0	
Recreation and Culture			_		<i>(</i>		,		<i>(</i> )	_	_	0
Grants - Recreation and Culture	LotteryWest	Non-operating	0	0	(50,000)	(50,000)	(50,000)		(50,000)	0	) 0	
Transport												0
Roads To Recovery Grant - Cap	Roads to Recovery	Non-operating	0	0	(228,000)	(228,000)	(228,000)		(228,000)	0	) 0	0
MRD Grants - Capital Projects	Regional Road Group	Operating	0	(62,284)	0	(62,284)	(62,284)		(62,284)	0	) 0	0
Grant - Regional Road Group	Regional Road Group	Non-operating	0	0	(210,000)	(210,000)	(210,000)		(210,000)	O	0	0
			(725,551)	(917,438)	(488,000)	(1,405,438)	(1,405,438)	0	(1,405,438)	(20,089)	20,089	0
UMMARY												
Operating	Operating Grants, Subsidies and G	Contributions	(725,551)	(775,438)	0	(775,438)	(775,438)	0	(775,438)	(3,300)	3,300	0
Operating - Tied	Tied - Operating Grants, Subsidie	s and Contributions	0	(142,000)	0	(142,000)	(142,000)	0	(142,000)	0	) 0	0
Non-operating	Non-operating Grants, Subsidies		0	0	(488,000)	(488,000)	(488,000)	0	(488,000)	(16,789)	16,789	0
OTALS			(725,551)	(917,438)	(488,000)	(1,405,438)	(1,405,438)	0	(1,405,438)	(20,089)	20,089	0

Note 12: Trust Fund

Funds held at balance date over which the Shire has no control and which are not included in this statement are as follows:

	Opening Balance	Amount	Amount	Closing Balance
Description	01 Jul 2018	Received	Paid	31 Jul 2018
	\$	\$	\$	\$
BCITF Levy	0	462	0	462
BRB Levy	0	958	0	958
Bonds	44,732	3,200	0	47,932
Nomination Deposit	0	0	0	0
Donation Rec Centre Deposit	0	0	0	0
Nannup Community Bus	0	0	0	0
	44,732	4,620	0	49,352.12

49,352 Error 0.00

#### Note 13: Capital Acquisitions

Note 13. Capital Acquisitions			YTD Actual		Amended Budget			
Assets	Account	New/Upgrade	Renewal	Total YTD	Annual Budget	YTD Budget	YTD Variance	R e
		\$	\$	\$	\$	\$	\$	-
Level of completion indicator, please see table at the end of	this note for furth	er detail.						
Buildings								
Recreation And Culture								
Capital Works Recreation Centre	2574	0	0	0	150,000	0	0	
Town Hall	2422	4,840	0	4,840	0	0	,	
Recreation And Culture Total		4,840	0	4,840	150,000	0	,	
Buildings Total		4,840	0	4,840	150,000	0	4,840	
Furniture & Office Equip.								
Governance								
Shire Office	0254	2,090	0	2,090	0	0	2,090	
Shire Offices	0584	0	0	0	18,000	0	0	_
Governance Total		2,090	0	2,090	18,000	0	2,090	
Furniture & Office Equip. Total		2,090	0	2,090	18,000	0	2,090	
Plant , Equip. & Vehicles								
Governance		0	0	0	0	0	0	
Vehicle purchases - Office Staff	0544	0	0	0	50,000	50,000	(50,000)	
Governance Total		0	0	0	50,000	50,000	(50,000)	
Transport								
Purchase Of Plant	3564	0	0	0	178,000	178,000	(178,000)	
Transport Total		0	0	0	178,000	178,000	(178,000)	
Plant , Equip. & Vehicles Total		0	0	0	228,000	228,000	(228,000)	
Roads (Non Town)								
Transport								
Local Road Construction	3170	4,892	0	4,892	486,250	486,250		
Footpath Program	3210	0	0	0	8,786	8,786		
Transport Total		4,892	0	4,892	495,036	495,036	(490,144)	
Roads (Non Town) Total		4,892	0	4,892	495,036	495,036	(490,144)	
Streetscapes								
Economic Services								
Mainstreet Upgrade	3264	2,400	0	2,400	0	0	2,400	
Economic Services Total		2,400	0	2,400	0	0	,	
Streetscapes Total		2,400	0	2,400	0	0	2,400	
Capital Expenditure Total		14,222	0	14,222	891,036	723,036	(708,814)	_
Level of Completion Indicators 0% 20%		,				,	31/07/2018	

Percentage YTD Actual to Annual Budget Expenditure over budget highlighted in red.

Attachment 12.4.1

		Allacinient 12.4.1		
		List of Accounts Due & Submitted to Committee  ACCOUNTS FOR PAYMENT - AUGUST 2018		
EFT/	Date	, , , , , , , , , , , , , , , , , , ,		
Cheque	Name	Invoice Description		Amount
Shire of Nanni	up Municipal Fund			
EFT10829	03/08/2018 P & F MARTIN	STATE EMERGENCY SERVICES - VEHICLE REPAIR	\$	243.80
EFT10830	03/08/2018 BUSSELTON TOYOTA	NP000 - SCHEDULED SERVICE	\$	272.85
EFT10831	03/08/2018 BATTERY ALL TYPES	MINOR REPAIRS	\$	25.00
EFT10832 EFT10833	03/08/2018 EDGE PLANNING & PROPERTY 03/08/2018 DEAN GUJA	PLANNING SERVICES ENVIRONMENTAL HEALTH OFFICER	\$ \$	2,409.00 2,541.00
EFT10834	03/08/2018 COVS PARTS	MINOR REPAIRS	\$	468.82
EFT10835	03/08/2018 PAUL FLUX	DARRADUP VBFB - CAPITAL WORKS	\$	7,054.00
EFT10836	03/08/2018 PICKLE & O	CATERING FOR JULY 2018 ORDINARY SHIRE MEETING	\$	240.00
EFT10837 EFT10838	03/08/2018 CITY & REGIONAL FUELS 03/08/2018 IT VISION USER GROUP INC	FUEL EXPENSES IT VISION USER GROUP SUBSCRIPTION 2018/2019	\$ ¢	9,050.97 748.00
EFT10839	03/08/2018 OFFICEWORKS	EAST NANNUP VBFB SHED EQUIPMENT	\$	784.20
EFT10840	03/08/2018 FRIENDS TO THE DARRADUP COMMUNITY INC.	DARRADUP VBFB - CAPITAL WORKS	\$	157.23
EFT10841	03/08/2018 SUN AND FLOWER STUDIOS	SCHOOL HOLIDAY PROGRAM	\$	715.00
EFT10842	03/08/2018 CLEANAWAY	RUBBISH COLLECTION	\$	6,955.58
EFT10843 EFT10844	03/08/2018 LEANNE WHITE 03/08/2018 CHUBB FIRE & SECURITY	RHYME TIME SESSIONS FOR TERM 2 FIRE EQUIPMENT SERVICE FOR ALL SHIRE PLANT EQUIP	\$ \$	500.00 2,409.46
EFT10845	03/08/2018 SOUTH WEST FRIDGE TECH	REPAIRS AND MAINTENANCE - SHIRE OFFICE AIR CONDITIONERS	\$	262.17
EFT10846	03/08/2018 FAIRTEL PTY LTD	SES - NBN EXPENSES	\$	261.40
EFT10847	03/08/2018 GEO VET	RANGER EXPENSES	\$	44.90
EFT10848	03/08/2018 NANNUP AUSKICK CENTRE	KIDSPORT VOUCHERS	\$	510.00
EFT10849 EFT10850	03/08/2018 ZOE MARTYN 03/08/2018 MANDURAH TOYOTA	SCHOOL HOLIDAY PROGRAM  NPO - VEHICLE PURCHASE	۶ \$	100.00 39,814.69
EFT10850	03/08/2018 AUSTRALIAN TAXATION OFFICE - FBT	FRINGE BENEFITS TAX - ATO	\$	17,053.37
EFT10852	03/08/2018 ALISON HOOD	REFUND OF DEVELOPMENT APPLICATION FEE	\$	147.00
EFT10853	03/08/2018 BUNNINGS- BUSSELTON	TOWN HALL REFURBISHMENT OF WOODEN FLOORING - EXTERIOR	\$	297.91
EFT10854	03/08/2018 BRIDGETOWN MEDICAL GROUP	OUTDOOR STAFF MEDICAL EXPENSE	\$ ¢	152.60 120.00
EFT10855 EFT10856	03/08/2018 CEMETERIES & CREMATORIA ASSOC OF WA 03/08/2018 JASON SIGNMAKERS	ORDINARY MEMBERSHIP 2018/19 VARIOUS EVENT MANAGEMENT SIGNS	\$	511.28
EFT10857	03/08/2018 K & C HARPER	COUNCIL HOUSING - PLUMBING EXPENSES	\$	176.00
EFT10858	03/08/2018 LOCAL GOVERNMENT PROFESSIONALS AUSTRALIA WA	MEMBERSHIP SUBSCRIPTION 2018/19 - MCS	\$	531.00
EFT10859	03/08/2018 NANNUP HARDWARE & AGENCIES	MINOR EQUIPMENT PURCHASE	\$	612.09
EFT10860 EFT10861	03/08/2018 NANNUP BROOK BUSH FIRE BRIGADE	REIMBURSEMENT FOR TRAINING ADVERTISING	\$	65.74 555.60
EFT10861 EFT10862	03/08/2018 NANNUP COMMUNITY RESOURCE CENTRE 03/08/2018 SUGAR MOUNTAIN ELECTRICAL SERVICES	ELECTRICAL EXPENSES- TOWN HALL HEATERS	۶ \$	220.00
EFT10863	03/08/2018 SHIRE OF MANJIMUP	IT SERVICES	\$	2,900.00
EFT10864	03/08/2018 ST. JOHN AMBULANCE	ST JOHN AMBULANCE MEMBERSHIP SUBSCRIPTIONS	\$	395.00
EFT10865	07/08/2018 NANNUP MEN'S SHED INC.	SHIRE CONTRIBUTION TO CLEARING AND EARTHWORKS FOR MEN'S SHED SITE	\$	1,300.00
EFT10866	07/08/2018 AW ROADWORKS PTY LTD	TRAFFIC MANAGEMENT	\$	2,625.70
EFT10867 EFT10868	07/08/2018 DOUST ENTERPRISES 07/08/2018 MOORE STEPHENS (WA) PTY LTD	AGLIME FINANCIAL AND MANAGEMENT REPORTING WORKSHOPS - MCS & CSO ATTENDANCE	ş S	735.00 4,180.00
EFT10869	07/08/2018 JASON SIGNMAKERS	VARIOUS SIGNS	\$	1,421.20
EFT10870	07/08/2018 NANNUP COMMUNITY RESOURCE CENTRE	COMMUNITY BUS HIRE	\$	55.00
EFT10871	07/08/2018 IT VISION	RECORDS MANAGEMENT MODULE - SOFTWARE	\$	11,996.05
EFT10872 EFT10873	09/08/2018 DEPARTMENT OF BIODIVERSITY, CONSERVATION AND ATTRACTIONS	KONDIL PARK FLYER SELF SUPPORTING LOAN AGREEMENT - NMC - ON-COSTED	\$ ¢	500.00 2,217.60
EFT10873	09/08/2018 CIVIC LEGAL 09/08/2018 DRACOM SERVICES	EVERYTHINGNANNUP.COM	\$	500.00
EFT10875	09/08/2018 AUSTRALIA'S SOUTHWEST	ASW MEMBERSHIP 2018/19	\$	139.00
EFT10876	09/08/2018 TONY DEAN	SHIRE PRESIDENCE ALLOWANCE AND MEETING ATTENDANCE FEES	\$	9,250.00
EFT10877	09/08/2018 BLUESTEEL ENTERPRISES PTY LTD	SERVICE AND REPAIRS TO NORTH NANNUP VBFB 4.4B	\$	3,375.22
EFT10878 EFT10879	09/08/2018 HOT TEMPERED 09/08/2018 OFFICEWORKS	RAILWAY SEATING OFFICE SUPPLIES FROM OFFICE WORKS	\$	1,800.00 183.95
EFT10879	09/08/2018 BUSINESS INITIATIVE GROUP NANNUP (BIG N)	MEMBERSHIP 2018/19	Ś	75.00
EFT10881	09/08/2018 NANNUP MEN'S SHED INC.	RENOVATION OF BIRD HIDE ON RIVER	\$	400.00
EFT10882	09/08/2018 REBECCA MCVICAR	SCHOOL HOLIDAY PROGRAM	\$	185.00
EFT10883	09/08/2018 PARMELIA HILTON	ACCOMMODATION WALGA CONFERENCE, SHIRE PRESIDENCE, COUNCILLOR AND CEO	\$	3,027.90
EFT10884 EFT10885	09/08/2018 NANNUP LIQUOR STORE 09/08/2018 DS MILLING	REFRESHMENTS  JARRAH POSTS FOR TRAIL MARKERS	\$	4.85 792.00
EFT10885	09/08/2018 SANDRA GERTAU	FUEL REIMBURSEMENT	ş S	84.00
EFT10887	09/08/2018 BUNNINGS- BUSSELTON	EAST NANNUP VBFB SHED EQUIPMENT	\$	365.75
EFT10888	09/08/2018 LANDGATE	INTEGRATED DATASET FOR LOWER BLACKWOOD LANDCARE FOR SCOTT RIVER MAPPING PROJECT	\$	138.60
EFT10889	09/08/2018 LOCAL HEALTH AUTHORITIES ANALYTICAL COMMITTEE	ANALYTICAL SERVICES 2018/19 CATERING	\$ ¢	504.90
EFT10890 EFT10891	09/08/2018 NANNUP EZIWAY SELF SERVICE STORE 09/08/2018 WORTHY CONTRACTING	CATERING GRAVEL ROCK - RIVERSIDE TRAIL	ş S	300.00 2,200.00
EFT10891 EFT10892	14/08/2018 LGIS BROKING	INSURANCE EXPENSES	\$	38,257.60
EFT10894	14/08/2018 KELYN TRAINING SERVICES	OUTDOOR STAFF TRAINING - TRAFFIC MANAGEMENT	\$	6,810.00
EFT10895	14/08/2018 DATA #3 LIMITED	MICROSOFT ASSURANCE PACKAGE	\$	15,116.77
EFT10896	14/08/2018 NAS SECURITY	SES BUILDING ALARM SYSTEM	\$	581.94
EFT10897 EFT10898	14/08/2018 SCOPE BUSINESS IMAGING 14/08/2018 OFFICEWORKS	PREVENTATIVE SERVICE PLAN JULY 2018 OFFICE SUPPLIES	\$	666.24 93.00
EFT10898 EFT10899	14/08/2018 OFFICEWORKS 14/08/2018 LEIGH FLETCHER	REIMBURSEMENT FOR RENEWAL OF HIGH RISK WORK LICENCE WL 3331235	\$	50.40
EFT10900	14/08/2018 STIHL SHOP REDCLIFFE	CHAINSAW REPAIRS	\$	124.00
EFT10901	14/08/2018 BUSSELTON PEST & WEED CONTROL	PEST CONTROL	\$	220.00
EFT10902	14/08/2018 DO YOUR BLOCK CONTRACTING	WORKS ON COUNCIL HOUSING	\$	858.00
EFT10903 EFT10904	14/08/2018 LGIS PROPERTY 14/08/2018 PRESTIGE PRODUCTS	INSURANCE EXPENSES CLEANING SUPPLIES	\$	58,993.18 943.03
EFT10904 EFT10905	14/08/2018 SUGAR MOUNTAIN ELECTRICAL SERVICES	EAST NANNUP VBFB POWER SERVICES RELOCATION	\$	414.06
EFT10906	14/08/2018 TRACIE BISHOP	CPA ENROLMENT FEES	\$	2,180.00
EFT10907	16/08/2018 ARBOR GUY	REMOVE TREES FALLEN OVER POWER LINES	\$	1,650.00
EFT10908	16/08/2018 A TASTE OF NANNUP	1ST MILESTONE PAYMENT ON SIGNING OF NANNUP VISITOR CENTRE SERVICE AGREEMENT 2018/19.	\$	6,875.00
EFT10909 EFT10910	16/08/2018 EDGE PLANNING & PROPERTY 16/08/2018 CITY & REGIONAL FLIELS	PLANNING SERVICES  FLIEL FYDENSES	\$	1,914.00
EFT10910 EFT10911	16/08/2018 CITY & REGIONAL FUELS 16/08/2018 NANNUP DELI	FUEL EXPENSES REFRESHMENTS	۶ \$	2,856.67 64.50
EFT10911	16/08/2018 OFFICEWORKS	OFFICE SUPPLIES	\$	62.46
EFT10913	16/08/2018 CLEANAWAY	RUBBISH COLLECTION	\$	7,018.98
	16/08/2018 NANNUP LIQUOR STORE	REFRESHMENTS	\$	228.79
EFT10914 EFT10915	16/08/2018 LANDGATE	GRV INERIM VALS COUNTRY FULL VALUE		172.45

/	Date	ACCOUNTS FOR PAYMENT - AUGUST 2018	
eque	Name	Invoice Description	Amount
10916	16/08/2018 ROBIN MELLEMA	ANNUAL REIMBURSEMENT 2018/19 CBFCO	\$ 1,500.00
10917	16/08/2018 NANNUP HARDWARE & AGENCIES	VARIOUS REPAIRS AND MAINTENANCE EXPENSES	\$ 1,562.20
10918 10919	16/08/2018 NANNUP NEWSAGENCY 16/08/2018 NANNUP COMMUNITY RESOURCE CENTRE	POSTAGE COMMUNITY TELEPHONE DIRECTORY	\$ 329.69 \$ 10.00
10919	16/08/2018 PRESTIGE PRODUCTS	CLEANING SUPPLIES	\$ 40.37
10921	16/08/2018 SW PRECISION PRINT	INFORMATION BOOKLETS AND FIRE SAFETY BOOKLETS 2018/19	\$ 3,099.00
10922	16/08/2018 WESTERN AUSTRALIAN LOCAL GOVERNMENT ASSOCIATION	BREAKFAST FORUM WALGA CONFERENCE 2018	\$ 150.00
10923	16/08/2018 WORTHY CONTRACTING	FIRE MITIGATION WORKS	\$ 10,639.75
10925	20/08/2018 BCE SURVEYING PTY LTD	SURVEY COSTS - RESERVE FIRE MITIGATION WORKS	\$ 1,815.00
0926	21/08/2018 OFFICEWORKS	OFFICE SUPPLIES	\$ 193.18
0927	21/08/2018 NANNUP EZIWAY SELF SERVICE STORE	REFRESHMENTS	\$ 208.29
0928 0929	21/08/2018 PRESTIGE PRODUCTS 21/08/2018 STEWART & HEATON CLOTHING CO. PTY LTD	CLEANING SUPPLIES FIRE BRIGADE UNIFORMS	\$ 231.00 \$ 351.80
0930	21/08/2018 WESTERN AUSTRALIAN LOCAL GOVERNMENT ASSOCIATION	WALGA CONVENTION 2018	\$ 551.60
0931	23/08/2018 COVS PARTS	LIGHTS FOR VEHICLES	\$ 1,056.00
0932	23/08/2018 CITY & REGIONAL FUELS	FUEL EXPENSES	\$ 2,559.2
0933	23/08/2018 FAIRTEL PTY LTD	SES INTERNET EXPENSE	\$ 6,545.00
0934	23/08/2018 BUNNINGS- BUSSELTON	VARIOUS REPAIRS AND MAINTENANCE EXPENSES	\$ 59.80
935	23/08/2018 NICHOLLS MACHINERY	VARIOUS REPAIRS AND MAINTENANCE EXPENSES	\$ 89.00
0936	23/08/2018 SUGAR MOUNTAIN ELECTRICAL SERVICES	ELECTRICAL EXPENSES - SHIRE OFFICE	\$ 329.48
1937	23/08/2018 WORK CLOBBER	PROTECTIVE CLOTHING	\$ 143.00
938 939	30/08/2018 ROBERT LONGMORE 30/08/2018 WA TYPE RECOVERY	COUNCILLOR ALLOWANCE TYPE EYPENSES	\$ 1,425.00
939 940	30/08/2018 WA TYRE RECOVERY 30/08/2018 EDGE PLANNING & PROPERTY	TYRE EXPENSES PLANNING SERVICES	\$ 2,545.74 \$ 2,178.00
940 941	30/08/2018 EDGE PLANNING & PROPERTY 30/08/2018 DEAN GUJA	PLANNING SERVICES ENVIRONMENTAL HEALTH OFFICER	\$ 2,178.00 \$ 3,887.00
942	30/08/2018 ROB BOOTSMA	EAST NANNUP VBFB SHED EQUIPMENT	\$ 3,667.00
943	30/08/2018 BUILT RIGHT APPROVALS	DARRADUP VBFB - CAPITAL WORKS	\$ 770.00
944	30/08/2018 SUN AND FLOWER STUDIOS	SCHOOL HOLIDAY PROGRAM	\$ 1,079.99
945	30/08/2018 REBECCA MCVICAR	SCHOOL HOLIDAY PROGRAM	\$ 200.00
946	30/08/2018 STIHL SHOP REDCLIFFE	MINOR REPAIRS	\$ 169.00
947	30/08/2018 AW ROADWORKS PTY LTD	TRAFFIC MANAGEMENT	\$ 1,196.80
948	30/08/2018 LINDA THOMPSON	SCHOOL HOLIDAY PROGRAM	\$ 150.00
949 950	30/08/2018 AUSTRALIAN TAXATION OFFICE - BAS 30/08/2018 BUNNINGS- BUSSELTON	BUSINESS ACTIVITY STATEMENT JULY 2018 MINOR REPAIRS	\$ 27,335.00 \$ 117.60
950 951	30/08/2018 BUNNINGS- BUSSELTON 30/08/2018 JASON SIGNMAKERS	TRAFFIC WARNING CONES	\$ 117.60
)52	30/08/2018 STATE LIBRARY OF WESTERN AUSTRALIA	LIBRARY BOOKS	\$ 550.9.
953	30/08/2018 NORTH NANNUP VOLUNTEER BUSH FIRE BRIGADE	BURN HEAPS AT FORESHORE PARK	\$ 1,500.00
954	30/08/2018 NANNUP COMMUNITY RESOURCE CENTRE	PROVIDE FIRST AID COURSE	\$ 1,112.79
955	30/08/2018 THE PAPER COMPANY OF AUSTRALIA PTY LTD	PAPER SUPPLIES	\$ 115.50
956	30/08/2018 SUGAR MOUNTAIN ELECTRICAL SERVICES	ELECTRICAL REPAIRS - BOWLING CLUB	\$ 374.59
957	30/08/2018 SHIRE OF MANJIMUP	IT CONSULTANCY - INSTALL DEPOT PC AND MISCELLANEOUS JOBS	\$ 550.00
58	30/08/2018 WORTHY CONTRACTING	RIVERSIDE TRAIL	\$ 6,679.20
			Total EFT Payments for period: \$ 381,731.27
	03/08/2018 NANNUP DISTRICT HIGH SCHOOL	CATERING	\$ 150.00
	03/08/2018 TELSTRA	DARRADUP VBFB TELSTRA	\$ 27.46
	14/08/2018 THE BIG ISSUE	THE BIG ISSUE - SUBSCRIPTION	\$ 155.00
	16/08/2018 WATER CORPORATION	52063 - 555 RES 9185 WARREN RD NANNUP	\$ 334.57
	28/08/2018 NANNUP MUSIC CLUB INC	SELF SUPPORTING LOAN NUMBER 39 AS PER COUNCIL RESOLUTION 18073.	\$ 350,000.00
	30/08/2018 RAC BUSINESSWISE	RAC MEMBERSHIP RENEWAL	\$ 106.00
	30/08/2018 SHIRE OF NANNUP	DARRADUP VBFB - CAPITAL WORKS - BCITF PERMIT PAYMENT	\$ 127.69
			Total Cheque Payments for period: \$ 350,900.68
1.1	01/08/2018 WA LOCAL GOVERNMENT SUPERANNUATION PLAN	SUPERANNUATION CONTRIBUTIONS	\$ 8,178.19
1.2	01/08/2018 LIFETRACK SUPERANNUATION	SUPERANNUATION CONTRIBUTIONS	\$ 610.43
1.3	01/08/2018 HOSTPLUS SUPER	SUPERANNUATION CONTRIBUTIONS	\$ 652.98
1.4	01/08/2018 FIRST WRAP PLUS SUPERANNUATION FUND	SUPERANNUATION CONTRIBUTIONS	\$ 942.94
1.5	01/08/2018 SUNSUPER SUPERANNUATION	SUPERANNUATION CONTRIBUTIONS	\$ 342.8
1.6	01/08/2018 ASGARD ELEMENTS - SUPERANNUATION	SUPERANNUATION CONTRIBUTIONS	\$ 442.30
4 =	01/08/2018 AUSTRALIAN SUPER 15/08/2018 WA LOCAL GOVERNMENT SUPERANNUATION PLAN	SUPERANNUATION CONTRIBUTIONS SUPERANNUATION CONTRIBUTIONS	\$ 218.46
			Å 0.000 to
7.1			\$ 8,099.18 \$ 601.4
7.1 7.2	15/08/2018 LIFETRACK SUPERANNUATION	SUPERANNUATION CONTRIBUTIONS	\$ 601.47
7.1 7.2 7.3			
7.1 7.2 7.3 7.4	15/08/2018 LIFETRACK SUPERANNUATION 15/08/2018 HOSTPLUS SUPER	SUPERANNUATION CONTRIBUTIONS SUPERANNUATION CONTRIBUTIONS	\$ 601.43 \$ 636.75
7.1 7.2 7.3 7.4 7.5 7.6	15/08/2018 LIFETRACK SUPERANNUATION 15/08/2018 HOSTPLUS SUPER 15/08/2018 FIRST WRAP PLUS SUPERANNUATION FUND 15/08/2018 SUNSUPER SUPERANNUATION 15/08/2018 ASGARD ELEMENTS - SUPERANNUATION	SUPERANNUATION CONTRIBUTIONS SUPERANNUATION CONTRIBUTIONS SUPERANNUATION CONTRIBUTIONS SUPERANNUATION CONTRIBUTIONS SUPERANNUATION CONTRIBUTIONS	\$ 601.43 \$ 636.75 \$ 936.78 \$ 338.44 \$ 436.64
7.1 7.2 7.3 7.4 7.5 7.6 7.7	15/08/2018 LIFETRACK SUPERANNUATION 15/08/2018 HOSTPLUS SUPER 15/08/2018 FIRST WRAP PLUS SUPERANNUATION FUND 15/08/2018 SUNSUPER SUPERANNUATION 15/08/2018 ASGARD ELEMENTS - SUPERANNUATION 15/08/2018 AUSTRALIAN SUPER	SUPERANNUATION CONTRIBUTIONS SUPERANNUATION CONTRIBUTIONS SUPERANNUATION CONTRIBUTIONS SUPERANNUATION CONTRIBUTIONS SUPERANNUATION CONTRIBUTIONS SUPERANNUATION CONTRIBUTIONS	\$ 601.43 \$ 636.75 \$ 936.76 \$ 338.44 \$ 436.64 \$ 210.83
7.1 7.2 7.3 7.4 7.5 7.6 7.7	15/08/2018 LIFETRACK SUPERANNUATION 15/08/2018 HOSTPLUS SUPER 15/08/2018 FIRST WRAP PLUS SUPERANNUATION FUND 15/08/2018 SUNSUPER SUPERANNUATION 15/08/2018 ASGARD ELEMENTS - SUPERANNUATION 15/08/2018 AUSTRALIAN SUPER 29/08/2018 WA LOCAL GOVERNMENT SUPERANNUATION PLAN	SUPERANNUATION CONTRIBUTIONS	\$ 601.43 \$ 636.75 \$ 936.75 \$ 338.44 \$ 436.66 \$ 210.83 \$ 8,099.13
7.1 7.2 7.3 7.4 7.5 7.6 7.7 3.1	15/08/2018 LIFETRACK SUPERANNUATION 15/08/2018 HOSTPLUS SUPER 15/08/2018 FIRST WRAP PLUS SUPERANNUATION FUND 15/08/2018 SUNSUPER SUPERANNUATION 15/08/2018 ASGARD ELEMENTS - SUPERANNUATION 15/08/2018 AUSTRALIAN SUPER 29/08/2018 WA LOCAL GOVERNMENT SUPERANNUATION PLAN 29/08/2018 LIFETRACK SUPERANNUATION	SUPERANNUATION CONTRIBUTIONS	\$ 601.43 \$ 636.75 \$ 936.74 \$ 338.44 \$ 436.64 \$ 210.83 \$ 8,099.13 \$ 601.43
7.1 7.2 7.3 7.4 7.5 7.6 7.7 8.1 8.2	15/08/2018 LIFETRACK SUPERANNUATION 15/08/2018 HOSTPLUS SUPER 15/08/2018 FIRST WRAP PLUS SUPERANNUATION FUND 15/08/2018 SUNSUPER SUPERANNUATION 15/08/2018 ASGARD ELEMENTS - SUPERANNUATION 15/08/2018 AUSTRALIAN SUPER 29/08/2018 WA LOCAL GOVERNMENT SUPERANNUATION PLAN 29/08/2018 LIFETRACK SUPERANNUATION 29/08/2018 HOSTPLUS SUPER	SUPERANNUATION CONTRIBUTIONS	\$ 601.43 \$ 636.75 \$ 936.74 \$ 338.44 \$ 436.64 \$ 210.83 \$ 8,099.14 \$ 601.43 \$ 647.96
7.1 7.2 7.3 7.4 7.5 7.6 7.7 8.1 8.2 8.3	15/08/2018 LIFETRACK SUPERANNUATION 15/08/2018 HOSTPLUS SUPER 15/08/2018 FIRST WRAP PLUS SUPERANNUATION FUND 15/08/2018 SUNSUPER SUPERANNUATION 15/08/2018 AGGARD ELEMENTS - SUPERANNUATION 15/08/2018 AUSTRALIAN SUPER 29/08/2018 WA LOCAL GOVERNMENT SUPERANNUATION PLAN 29/08/2018 LIFETRACK SUPERANNUATION 29/08/2018 HOSTPLUS SUPER 29/08/2018 FIRST WRAP PLUS SUPERANNUATION FUND	SUPERANNUATION CONTRIBUTIONS	\$ 601.4 \$ 636.7 \$ 936.7 \$ 338.4 \$ 436.6 \$ 210.8 \$ 8,099.1 \$ 601.4 \$ 647.9 \$ 936.7
7.1 7.2 7.3 7.4 7.5 7.6 7.7 8.1 8.2 8.3 8.4	15/08/2018 LIFETRACK SUPERANNUATION 15/08/2018 HOSTPLUS SUPER 15/08/2018 FIRST WRAP PLUS SUPERANNUATION FUND 15/08/2018 SUNSUPER SUPERANNUATION 15/08/2018 AGGARD ELEMENTS - SUPERANNUATION 15/08/2018 AUSTRALIAN SUPER 29/08/2018 WA LOCAL GOVERNMENT SUPERANNUATION PLAN 29/08/2018 LIFETRACK SUPERANNUATION 29/08/2018 HOSTPLUS SUPER 29/08/2018 FIRST WRAP PLUS SUPERANNUATION FUND 29/08/2018 SUNSUPER SUPERANNUATION	SUPERANNUATION CONTRIBUTIONS	\$ 601.4 \$ 636.7 \$ 936.7 \$ 338.4 \$ 436.6 \$ 210.8 \$ 8,099.1 \$ 601.4 \$ 647.9 \$ 936.7 \$ 338.4
7.1 7.2 7.3 7.4 7.5 7.6 7.7 8.1 8.2 8.3 8.4 8.5 8.6	15/08/2018 LIFETRACK SUPERANNUATION 15/08/2018 HOSTPLUS SUPER 15/08/2018 FIRST WRAP PLUS SUPERANNUATION FUND 15/08/2018 SUNSUPER SUPERANNUATION 15/08/2018 AGGARD ELEMENTS - SUPERANNUATION 15/08/2018 AUSTRALIAN SUPER 29/08/2018 WA LOCAL GOVERNMENT SUPERANNUATION PLAN 29/08/2018 LIFETRACK SUPERANNUATION 29/08/2018 HOSTPLUS SUPER 29/08/2018 FIRST WRAP PLUS SUPERANNUATION FUND	SUPERANNUATION CONTRIBUTIONS	\$ 601.4 \$ 636.7 \$ 936.7 \$ 338.4 \$ 436.6 \$ 210.8 \$ 8,099.1 \$ 601.4 \$ 647.9 \$ 936.7
7.1 7.2 7.3 7.4 7.5 7.6 7.7 8.1 8.2 8.3 8.4 8.5 8.6	15/08/2018 LIFETRACK SUPERANNUATION 15/08/2018 HOSTPLUS SUPER 15/08/2018 IFIRST WRAP PLUS SUPERANNUATION FUND 15/08/2018 SUNSUPER SUPERANNUATION 15/08/2018 ASGARD ELEMENTS - SUPERANNUATION 15/08/2018 AUSTRALIAN SUPER 29/08/2018 WA LOCAL GOVERNMENT SUPERANNUATION PLAN 29/08/2018 LIFETRACK SUPERANNUATION 29/08/2018 HOSTPLUS SUPER 29/08/2018 FIRST WRAP PLUS SUPERANNUATION FUND 29/08/2018 SUNSUPER SUPERANNUATION 29/08/2018 SUNSUPER SUPERANNUATION 29/08/2018 SUNSUPER SUPERANNUATION	SUPERANNUATION CONTRIBUTIONS	\$ 601.43 \$ 636.75 \$ 936.74 \$ 436.64 \$ 210.83 \$ 8,099.13 \$ 601.43 \$ 647.96 \$ 936.76 \$ 338.44 \$ 436.64
1.1 1.2 1.3 1.4 1.5 1.6 1.7 1.1 1.2 1.3 1.4 1.5 1.6 1.7 1.1	15/08/2018 LIFETRACK SUPERANNUATION 15/08/2018 HOSTPLUS SUPER 15/08/2018 IFIRST WRAP PLUS SUPERANNUATION FUND 15/08/2018 SUNSUPER SUPERANNUATION 15/08/2018 ASGARD ELEMENTS - SUPERANNUATION 15/08/2018 AUSTRALIAN SUPER 29/08/2018 WA LOCAL GOVERNMENT SUPERANNUATION PLAN 29/08/2018 HIFETRACK SUPERANNUATION 29/08/2018 HOSTPLUS SUPER 29/08/2018 FIRST WRAP PLUS SUPERANNUATION FUND 29/08/2018 SUNSUPER SUPERANNUATION 29/08/2018 SUNSUPER SUPERANNUATION 29/08/2018 ASGARD ELEMENTS - SUPERANNUATION 29/08/2018 ASGARD ELEMENTS - SUPERANNUATION	SUPERANNUATION CONTRIBUTIONS	\$ 601.43 \$ 636.75 \$ 936.76 \$ 338.44 \$ 436.66 \$ 210.83 \$ 8,099.13 \$ 601.47 \$ 647.90 \$ 936.76 \$ 936.76 \$ 338.44 \$ 436.66
7.1 7.2 7.3 7.4 7.5 7.6 7.7 7.3 3.1 3.2 3.3 3.3 3.4 4 7.5 7.1 7.2 7.3	15/08/2018 LIFETRACK SUPERANNUATION 15/08/2018 HOSTPLUS SUPER 15/08/2018 HIRST WRAP PLUS SUPERANNUATION FUND 15/08/2018 SUNSUPER SUPERANNUATION 15/08/2018 ASGARD ELEMENTS - SUPERANNUATION 15/08/2018 AUSTRALIAN SUPER 29/08/2018 WA LOCAL GOVERNMENT SUPERANNUATION PLAN 29/08/2018 WA LOCAL GOVERNMENT SUPERANNUATION PLAN 29/08/2018 HOSTPLUS SUPER 29/08/2018 HISTST WRAP PLUS SUPERANNUATION FUND 29/08/2018 SUNSUPER SUPERANNUATION 29/08/2018 ASGARD ELEMENTS - SUPERANNUATION 29/08/2018 AUSTRALIAN SUPER 31/08/2018 SYNERGY	SUPERANNUATION CONTRIBUTIONS	\$ 601.43 \$ 636.75 \$ 936.74 \$ 338.44 \$ 436.64 \$ 210.83 \$ 601.43 \$ 647.96 \$ 936.76 \$ 338.44 \$ 436.66 \$ 210.83 \$ 436.66 \$ 1,093.16
7.1 7.2 7.3 7.4 7.5 7.6 7.7 7.3 3.3 3.3 3.3 3.5 7.1 7.2 7.3	15/08/2018 LIFETRACK SUPERANNUATION 15/08/2018 HOSTPLUS SUPER 15/08/2018 HIRST WRAP PLUS SUPERANNUATION FUND 15/08/2018 SUNSUPER SUPERANNUATION 15/08/2018 ASGARD ELEMENTS - SUPERANNUATION 15/08/2018 AUSTRALIAN SUPER 29/08/2018 WA LOCAL GOVERNMENT SUPERANNUATION PLAN 29/08/2018 HIFETRACK SUPERANNUATION 29/08/2018 HOSTPLUS SUPER 29/08/2018 FIRST WRAP PLUS SUPERANNUATION FUND 29/08/2018 SUNSUPER SUPERANNUATION 29/08/2018 ASGARD ELEMENTS - SUPERANNUATION 29/08/2018 AUSTRALIAN SUPER 31/08/2018 WESTERN AUSTRALIAN TREASURY CORPORATION 31/08/2018 SGFLEET 31/08/2018 BOC LIMITED	SUPERANNUATION CONTRIBUTIONS SYNERGY AUGUST 2018 LOAN 37 AUGUST 2018 SGFLEET AUGUST 2018 BOC AUGUST 2018	\$ 601.41 \$ 636.75 \$ 936.74 \$ 436.64 \$ 210.81 \$ 8,099.11 \$ 601.41 \$ 647.96 \$ 936.76 \$ 338.44 \$ 436.64 \$ 210.81 \$ 7,109.11 \$ 1,666.00 \$ 1,963.41
1.1 1.2 1.3 1.4 1.5 1.6 1.7 1.1 1.2 1.3 1.4 1.5 1.6 1.7 1.1 1.2 1.3 1.4 1.5 1.6 1.7 1.1 1.1 1.1 1.1 1.1 1.1 1.1 1.1 1.1	15/08/2018 LIFETRACK SUPERANNUATION 15/08/2018 HOSTPLUS SUPER 15/08/2018 IRIST WRAP PLUS SUPERANNUATION FUND 15/08/2018 SUNSUPER SUPERANNUATION 15/08/2018 ASGARD ELEMENTS - SUPERANNUATION 15/08/2018 AGSARD ELEMENTS - SUPERANNUATION 15/08/2018 WA LOCAL GOVERNMENT SUPERANNUATION PLAN 29/08/2018 URFETRACK SUPERANNUATION 29/08/2018 HOSTPLUS SUPERANNUATION 29/08/2018 SUSTENT WRAP PLUS SUPERANNUATION FUND 29/08/2018 SUNSUPER SUPERANNUATION 29/08/2018 ASGARD ELEMENTS - SUPERANNUATION 29/08/2018 AUSTRALIAN SUPER 31/08/2018 SYNERGY 31/08/2018 WESTERN AUSTRALIAN TREASURY CORPORATION 31/08/2018 SGFLEET 31/08/2018 BOC LIMITED 31/08/2018 BP AUSTRALIA	SUPERANNUATION CONTRIBUTIONS SYMERGY AUGUST 2018 LOAN 37 AUGUST 2018 BOC AUGUST 2018 BOC AUGUST 2018 BP AUSTRALIA AUGUST 2018	\$ 601.41 \$ 636.75 \$ 936.75 \$ 338.44 \$ 436.66 \$ 210.81 \$ 8,099.11 \$ 601.47 \$ 647.90 \$ 936.76 \$ 936.76 \$ 1,963.41 \$ 1,963.41 \$ 1,963.41 \$ 1,963.41
.1 .2 .3 .4 .5 .6 .7 .1 .2 .3 .4 .5 .6 .7 .1 .2 .3 .4 .5 .6 .7 .1 .2 .3 .4 .5 .6 .7 .7 .7 .7 .7 .7 .7 .7 .7 .7 .7 .7 .7	15/08/2018 LIFETRACK SUPERANNUATION 15/08/2018 HOSTPLUS SUPER 15/08/2018 HOSTPLUS SUPER 15/08/2018 SUNSUPER SUPERANNUATION FUND 15/08/2018 SUNSUPER SUPERANNUATION 15/08/2018 ASGARD ELEMENTS - SUPERANNUATION 15/08/2018 AUSTRALIAN SUPER 29/08/2018 WA LOCAL GOVERNMENT SUPERANNUATION PLAN 29/08/2018 LIFETRACK SUPERANNUATION 29/08/2018 HOSTPLUS SUPER 29/08/2018 FIRST WRAP PLUS SUPERANNUATION FUND 29/08/2018 SUNSUPER SUPERANNUATION 29/08/2018 ASGARD ELEMENTS - SUPERANNUATION 29/08/2018 AUSTRALIAN SUPER 31/08/2018 SYNERGY 31/08/2018 SYNERGY 31/08/2018 BOL LIMITED 31/08/2018 BOC LIMITED 31/08/2018 BP AUSTRALIA 31/08/2018 WATER CORPORATION	SUPERANNUATION CONTRIBUTIONS SYNERGY AUGUST 2018 LOAN 37 AUGUST 2018 BOC AUGUST 2018 BP AUSTRALIA AUGUST 2018 WATER CORPORATION AUGUST 2018	\$ 601.43 \$ 636.75 \$ 936.76 \$ 338.44 \$ 436.66 \$ 210.83 \$ 8,099.16 \$ 601.47 \$ 647.96 \$ 936.76 \$ 936.76 \$ 1,066.06 \$ 1,066.06 \$ 1,963.46 \$ 204.77 \$ 1,566.06 \$ 1,963.46 \$ 204.77 \$ 204.77
7.1 7.2 7.3 7.4 7.5 7.6 7.7 3.1 3.3 3.3 3.3 3.4 7.1 7.2 7.3	15/08/2018 LIFETRACK SUPERANNUATION 15/08/2018 HOSTPLUS SUPER 15/08/2018 HOSTPLUS SUPERANNUATION FUND 15/08/2018 SUNSUPER SUPERANNUATION 15/08/2018 ASGARD ELEMENTS - SUPERANNUATION 15/08/2018 ASGARD ELEMENTS - SUPERANNUATION 15/08/2018 WA LOCAL GOVERNMENT SUPERANNUATION PLAN 29/08/2018 WA LOCAL GOVERNMENT SUPERANNUATION PLAN 29/08/2018 HOSTPLUS SUPER 29/08/2018 FIRST WRAP PLUS SUPERANNUATION FUND 29/08/2018 SUNSUPER SUPERANNUATION 29/08/2018 ASGARD ELEMENTS - SUPERANNUATION 29/08/2018 AUSTRALIAN SUPER 31/08/2018 SYNERGY 31/08/2018 WESTERN AUSTRALIAN TREASURY CORPORATION 31/08/2018 BOL LIMITED 31/08/2018 BP AUSTRALIA 31/08/2018 WATER CORPORATION 31/08/2018 WATER CORPORATION 31/08/2018 WATER CORPORATION 31/08/2018 WATER CORPORATION	SUPERANNUATION CONTRIBUTIONS SYNERGY AUGUST 2018 LOAN 37 AUGUST 2018 BOC AUGUST 2018 BP AUSTRALIA AUGUST 2018 WATER CORPORATION AUGUST 2018 WATER CORPORATION AUGUST 2018	\$ 601.43 \$ 636.75 \$ 936.76 \$ 338.44 \$ 436.64 \$ 210.83 \$ 8,099.16 \$ 601.43 \$ 647.96 \$ 936.76 \$ 936.76 \$ 1,063.46 \$ 210.83 \$ 7,109.16 \$ 1,666.00 \$ 1,963.46 \$ 204.77 \$ 153.99 \$ 204.77 \$ 183.99
7.1 7.2 7.3 7.4 7.5 7.6 7.7 8.1 8.8 8.3 8.4 8.5 8.6 7.1 7.2 7.3 7.4 7.5 7.6	15/08/2018 LIFETRACK SUPERANNUATION 15/08/2018 HOSTPLUS SUPER 15/08/2018 HOSTPLUS SUPERANNUATION FUND 15/08/2018 SUNSUPER SUPERANNUATION 15/08/2018 ASGARD ELEMENTS - SUPERANNUATION 15/08/2018 ASGARD ELEMENTS - SUPERANNUATION 15/08/2018 WA LOCAL GOVERNMENT SUPERANNUATION PLAN 29/08/2018 WA LOCAL GOVERNMENT SUPERANNUATION PLAN 29/08/2018 HOSTPLUS SUPER 29/08/2018 FIRST WRAP PLUS SUPERANNUATION FUND 29/08/2018 SUNSUPER SUPERANNUATION 29/08/2018 ASGARD ELEMENTS - SUPERANNUATION 29/08/2018 ASGARD ELEMENTS - SUPERANNUATION 29/08/2018 SYNSUPER 31/08/2018 WESTERN AUSTRALIAN TREASURY CORPORATION 31/08/2018 SGFLEET 31/08/2018 BD CLIMITED 31/08/2018 WASTRALIA 31/08/2018 WASTRALIA 31/08/2018 WASTRALIA 31/08/2018 WASTRALIA 31/08/2018 WASTRALIA 31/08/2018 WESTNET 31/08/2018 WESTNET	SUPERANNUATION CONTRIBUTIONS SYNERGY AUGUST 2018 LOAN 37 AUGUST 2018 SGFLEET AUGUST 2018 BP AUSTRALIA AUGUST 2018 WATER CORPORATION AUGUST 2018 WESTNET AUGUST 2018 CORPORATE CREDIT CARD AUGUST 2018	\$ 601.41 \$ 636.75 \$ 936.74 \$ 338.44 \$ 436.64 \$ 210.81 \$ 8,099.11 \$ 601.47 \$ 647.91 \$ 936.74 \$ 338.44 \$ 436.64 \$ 210.82 \$ 7,109.11 \$ 1,666.00 \$ 1,963.41 \$ 204.77 \$ 123.82 \$ 204.72 \$ 183.84 \$ 204.72 \$ 20
7.1 7.2 7.3 7.4 7.5 7.6 7.7 7.6 7.7 7.1 7.2 7.3 7.4 7.5 7.6 7.7 7.8 7.9	15/08/2018 LIFETRACK SUPERANNUATION 15/08/2018 HOSTPLUS SUPER 15/08/2018 HOSTPLUS SUPER 15/08/2018 SUNSUPER SUPERANNUATION 15/08/2018 ASGARD ELEMENTS - SUPERANNUATION 15/08/2018 ASGARD ELEMENTS - SUPERANNUATION 15/08/2018 WA LOCAL GOVERNMENT SUPERANNUATION 29/08/2018 WA LOCAL GOVERNMENT SUPERANNUATION PLAN 29/08/2018 HOSTPLUS SUPER 29/08/2018 HOSTPLUS SUPER 29/08/2018 SUNSUPER SUPERANNUATION 29/08/2018 SUNSUPER SUPERANNUATION 29/08/2018 ASGARD ELEMENTS - SUPERANNUATION 29/08/2018 AUSTRALIAN SUPER 31/08/2018 WESTERN AUSTRALIAN TREASURY CORPORATION 31/08/2018 BOC LIMITED 31/08/2018 BOC LIMITED 31/08/2018 WATER CORPORATION 31/08/2018 WESTNET 31/08/2018 WESTNET 31/08/2018 CORPORATE CREDIT CARD - SHIRE OF NANNUP 31/08/2018 GO GO MEDIA * DIRECT DEBIT*	SUPERANNUATION CONTRIBUTIONS SYNERGY AUGUST 2018 LOAN 37 AUGUST 2018 SGFLEET AUGUST 2018 BP AUSTRALIA AUGUST 2018 WATER CORPORATION AUGUST 2018 WESTNET AUGUST 2018 CORPORATE CREDIT CARD AUGUST 2018 GO GO MEDIA AUGUST 2018	\$ 601.4: \$ 636.7: \$ 936.7: \$ 338.44 \$ 436.6: \$ 210.8: \$ 8,099.1: \$ 601.4: \$ 936.7: \$ 936.7: \$ 936.7: \$ 1,066.0: \$ 7,109.1: \$ 1,666.0: \$ 1,963.4: \$ 204.7: \$ 153.9! \$ 2,046.2: \$ 1,963.4: \$ 2,046.2: \$ 1,963.4:
17.1 17.2 17.3 17.4 17.5 17.6 17.7 18.1 18.2 18.3 18.4 18.5 18.6 18.7 16.7 17.2 17.3 17.4 17.5 17.6 17.7 18.7 18.7 18.7 18.7 18.7 18.7 18.7	15/08/2018 LIFETRACK SUPERANNUATION 15/08/2018 HOSTPLUS SUPER 15/08/2018 HOSTPLUS SUPERANNUATION FUND 15/08/2018 SUNSUPER SUPERANNUATION 15/08/2018 ASGARD ELEMENTS - SUPERANNUATION 15/08/2018 ASGARD ELEMENTS - SUPERANNUATION 15/08/2018 WA LOCAL GOVERNMENT SUPERANNUATION PLAN 29/08/2018 WA LOCAL GOVERNMENT SUPERANNUATION PLAN 29/08/2018 HOSTPLUS SUPER 29/08/2018 FIRST WRAP PLUS SUPERANNUATION FUND 29/08/2018 SUNSUPER SUPERANNUATION 29/08/2018 ASGARD ELEMENTS - SUPERANNUATION 29/08/2018 ASGARD ELEMENTS - SUPERANNUATION 29/08/2018 SYNSUPER 31/08/2018 WESTERN AUSTRALIAN TREASURY CORPORATION 31/08/2018 SGFLEET 31/08/2018 BD CLIMITED 31/08/2018 WASTRALIA 31/08/2018 WASTRALIA 31/08/2018 WASTRALIA 31/08/2018 WASTRALIA 31/08/2018 WASTRALIA 31/08/2018 WESTNET 31/08/2018 WESTNET	SUPERANNUATION CONTRIBUTIONS SYNERGY AUGUST 2018 LOAN 37 AUGUST 2018 SGFLEET AUGUST 2018 BP AUSTRALIA AUGUST 2018 WATER CORPORATION AUGUST 2018 WESTNET AUGUST 2018 CORPORATE CREDIT CARD AUGUST 2018	\$ 601.41 \$ 636.75 \$ 936.74 \$ 338.44 \$ 436.64 \$ 210.81 \$ 8,099.11 \$ 601.47 \$ 647.91 \$ 936.74 \$ 338.44 \$ 436.64 \$ 210.82 \$ 7,109.11 \$ 1,666.00 \$ 1,963.41 \$ 204.77 \$ 123.82 \$ 204.72 \$ 183.84 \$ 204.72 \$ 20
47.1 47.2 47.3 47.4 47.5 47.6 47.7 48.1 48.2 48.3 48.4 48.5 67.1 67.2 67.3 67.4 67.7 67.6 67.7 67.8 67.9 67.10	15/08/2018 LIFETRACK SUPERANNUATION 15/08/2018 HOSTPLUS SUPER 15/08/2018 IRIST WRAP PLUS SUPERANNUATION FUND 15/08/2018 SUNSUPER SUPERANNUATION 15/08/2018 ASGARD ELEMENTS - SUPERANNUATION 15/08/2018 AUSTRALIAN SUPER 29/08/2018 WA LOCAL GOVERNMENT SUPERANNUATION PLAN 29/08/2018 UIFETRACK SUPERANNUATION 29/08/2018 HOSTPLUS SUPER 29/08/2018 FIRST WRAP PLUS SUPERANNUATION FUND 29/08/2018 SUNSUPER SUPERANNUATION 29/08/2018 AUSTRALIAN SUPER 31/08/2018 AUSTRALIAN SUPER 31/08/2018 WESTERN AUSTRALIAN TREASURY CORPORATION 31/08/2018 BOC LIMITED 31/08/2018 BOC LIMITED 31/08/2018 BP AUSTRALIA 31/08/2018 WATER CORPORATION 31/08/2018 GO GO MEDIA * DIRECT DEBIT* 31/08/2018 GO GO MEDIA * DIRECT DEBIT*	SUPERANNUATION CONTRIBUTIONS SYNERGY AUGUST 2018 LOAN 37 AUGUST 2018 SGFLEET AUGUST 2018 BOC AUGUST 2018 BP AUSTRALIA AUGUST 2018 WATER CORPORATION AUGUST 2018 WESTINET AUGUST 2018 CORPORATE CREDIT CARD AUGUST 2018 GO GO MEDIA AUGUST 2018 TELSTRA AUGUST 2018	\$ 601.41 \$ 936.75 \$ 936.75 \$ 338.44 \$ 436.66 \$ 210.81 \$ 8,099.11 \$ 601.41 \$ 647.96 \$ 936.76 \$ 936.76 \$ 936.76 \$ 1,096.76 \$ 1,096.76 \$ 1,096.76 \$ 1,096.76 \$ 1,963.46 \$ 204.77 \$ 153.95 \$ 2,046.26 \$ 184.46 \$ 192.46 \$ 192.4
47.1 47.2 47.3 47.4 47.5 47.6 47.7 48.1 48.2 48.3 48.6 67.1 67.2 67.6 67.7 67.8 67.9 67.10 67.11	15/08/2018 LIFETRACK SUPERANNUATION 15/08/2018 HOSTPLUS SUPER 15/08/2018 IRIST WRAP PLUS SUPERANNUATION FUND 15/08/2018 SUNSUPER SUPERANNUATION 15/08/2018 ASGARD ELEMENTS - SUPERANNUATION 15/08/2018 AUSTRALIAN SUPER 29/08/2018 WA LOCAL GOVERNMENT SUPERANNUATION PLAN 29/08/2018 UIFETRACK SUPERANNUATION 29/08/2018 HOSTPLUS SUPER 29/08/2018 FIRST WRAP PLUS SUPERANNUATION FUND 29/08/2018 SUNSUPER SUPERANNUATION 29/08/2018 AUSTRALIAN SUPER 31/08/2018 AUSTRALIAN SUPER 31/08/2018 WESTERN AUSTRALIAN TREASURY CORPORATION 31/08/2018 BOC LIMITED 31/08/2018 BOC LIMITED 31/08/2018 BP AUSTRALIA 31/08/2018 WATER CORPORATION 31/08/2018 GO GO MEDIA * DIRECT DEBIT* 31/08/2018 GO GO MEDIA * DIRECT DEBIT*	SUPERANNUATION CONTRIBUTIONS SYNERGY AUGUST 2018 LOAN 37 AUGUST 2018 SGFLEET AUGUST 2018 BOC AUGUST 2018 BP AUSTRALIA AUGUST 2018 WATER CORPORATION AUGUST 2018 WESTINET AUGUST 2018 CORPORATE CREDIT CARD AUGUST 2018 GO GO MEDIA AUGUST 2018 TELSTRA AUGUST 2018 CALTEX AUGUST 2018	\$ 601.4: \$ 936.7: \$ 936.7: \$ 936.7: \$ 436.6: \$ 210.8: \$ 8,099.1: \$ 601.4: \$ 647.96: \$ 936.7: \$ 338.4: \$ 436.6: \$ 210.8: \$ 1,066.0: \$ 1,063.4: \$ 204.7: \$ 153.9: \$ 2,046.2: \$ 184.4: \$ 75.90 \$ 1,576.6: \$ 570.1:  Total Direct Debit Payments for period: \$ 49,663.19
211.7 247.1 247.1 247.3 247.4 247.3 247.5 247.6 247.7 248.1 248.2 248.3 248.4 248.5 248.6 267.7 267.8 267.7 267.8 267.10 267.10 267.10 267.10 267.10	15/08/2018 LIFETRACK SUPERANNUATION 15/08/2018 HOSTPLUS SUPER 15/08/2018 IRIST WRAP PLUS SUPERANNUATION FUND 15/08/2018 SUNSUPER SUPERANNUATION 15/08/2018 ASGARD ELEMENTS - SUPERANNUATION 15/08/2018 WA LOCAL GOVERNMENT SUPERANNUATION 29/08/2018 WA LOCAL GOVERNMENT SUPERANNUATION PLAN 29/08/2018 HIFETRACK SUPERANNUATION 29/08/2018 HOSTPLUS SUPERANNUATION 29/08/2018 SUNSUPER SUPERANNUATION 29/08/2018 SUNSUPER SUPERANNUATION 29/08/2018 ASGARD ELEMENTS - SUPERANNUATION 29/08/2018 AUSTRALIAN SUPER 31/08/2018 SOFLEET 31/08/2018 WESTERN AUSTRALIAN TREASURY CORPORATION 31/08/2018 BOC LIMITED 31/08/2018 BP AUSTRALIA 31/08/2018 WATER CORPORATION 31/08/2018 WATER CORPORATION 31/08/2018 WOSTNET 31/08/2018 GO GO MEDIA * DIRECT DEBIT* 31/08/2018 GO GO MEDIA * DIRECT DEBIT* 31/08/2018 CALTEX AUSTRALIA	SUPERANNUATION CONTRIBUTIONS SYMERGY AUGUST 2018 LOAN 37 AUGUST 2018 SGFLEET AUGUST 2018 BOC AUGUST 2018 BOC AUGUST 2018 BY AUSTRALIA AUGUST 2018 WATER CORPORATION AUGUST 2018 WESTNET AUGUST 2018 CORPORATE CREDIT CARD AUGUST 2018 GO GO MEDIA AUGUST 2018 TELSTRA AUGUST 2018 CALTEX AUGUST 2018  CALTEX AUGUST 2018	\$ 601.4: \$ 936.7: \$ 936.7: \$ 936.7: \$ 436.6: \$ 210.8: \$ 8,099.1: \$ 601.4: \$ 647.96: \$ 936.7: \$ 338.4: \$ 436.6: \$ 210.8: \$ 7,109.1: \$ 1,666.0: \$ 1,963.4: \$ 204.7: \$ 153.9: \$ 2,046.2: \$ 184.8: \$ 192.4: \$ 75.96.6: \$ 75.97 \$ 1,576.6: \$ 570.1:   Total Direct Debit Payments for period: \$ 927.75
47.1 47.2 47.3 47.4 47.5 47.6 47.7 48.1 48.2 48.8 48.6 67.1 67.2 67.3 67.6 67.6 67.7 67.10 67.11	15/08/2018 LIFETRACK SUPERANNUATION 15/08/2018 HOSTPLUS SUPER 15/08/2018 IRIST WRAP PLUS SUPERANNUATION FUND 15/08/2018 SUNSUPER SUPERANNUATION 15/08/2018 ASGARD ELEMENTS - SUPERANNUATION 15/08/2018 AUSTRALIAN SUPER 29/08/2018 WA LOCAL GOVERNMENT SUPERANNUATION PLAN 29/08/2018 HOSTPLUS SUPERANNUATION 29/08/2018 HOSTPLUS SUPERANNUATION 29/08/2018 SUNSUPER SUPERANNUATION 29/08/2018 SUNSUPER SUPERANNUATION 29/08/2018 AUSTRALIAN SUPER 31/08/2018 AUSTRALIAN SUPER 31/08/2018 WESTERN AUSTRALIAN TREASURY CORPORATION 31/08/2018 BOC LIMITED 31/08/2018 BOC LIMITED 31/08/2018 BP AUSTRALIA 31/08/2018 WESTNET 31/08/2018 WESTNET 31/08/2018 GO GO MEDIA * DIRECT DEBIT* 31/08/2018 GO GO MEDIA * DIRECT DEBIT* 31/08/2018 CALTEX AUSTRALIA	SUPERANNUATION CONTRIBUTIONS SYNERGY AUGUST 2018 LOAN 37 AUGUST 2018 SGFLEET AUGUST 2018 BOC AUGUST 2018 BP AUSTRALIA AUGUST 2018 WATER CORPORATION AUGUST 2018 WESTINET AUGUST 2018 CORPORATE CREDIT CARD AUGUST 2018 GO GO MEDIA AUGUST 2018 TELSTRA AUGUST 2018 CALTEX AUGUST 2018	\$ 601.4: \$ 636.7! \$ 936.7: \$ 936.7: \$ 436.6: \$ 210.8: \$ 8,099.1: \$ 601.4: \$ 647.9: \$ 936.7: \$ 938.74 \$ 1,666.0: \$ 1,066.0: \$ 1,963.4: \$ 1,963.4: \$ 204.7: \$ 153.9: \$ 2,046.2: \$ 184.8: \$ 192.4: \$ 75.90 \$ 1,576.6: \$ 570.1:  **Total Direct Debit Payments for period:  **S 927.7: \$ 445.90
7.1 7.2 7.3 7.4 7.5 7.6 7.7 3.1 3.2 3.3 3.4 7.1 7.2 7.3 7.1 7.1 7.1 7.1 7.1 7.1 7.1 7.1 7.1 7.1	15/08/2018 LIFETRACK SUPERANNUATION 15/08/2018 HOSTPLUS SUPER 15/08/2018 IRIST WRAP PLUS SUPERANNUATION FUND 15/08/2018 SUNSUPER SUPERANNUATION 15/08/2018 ASGARD ELEMENTS - SUPERANNUATION 15/08/2018 WA LOCAL GOVERNMENT SUPERANNUATION 29/08/2018 WA LOCAL GOVERNMENT SUPERANNUATION PLAN 29/08/2018 HIFETRACK SUPERANNUATION 29/08/2018 HOSTPLUS SUPERANNUATION 29/08/2018 SUNSUPER SUPERANNUATION 29/08/2018 SUNSUPER SUPERANNUATION 29/08/2018 ASGARD ELEMENTS - SUPERANNUATION 29/08/2018 AUSTRALIAN SUPER 31/08/2018 SOFLEET 31/08/2018 WESTERN AUSTRALIAN TREASURY CORPORATION 31/08/2018 BOC LIMITED 31/08/2018 BP AUSTRALIA 31/08/2018 WATER CORPORATION 31/08/2018 WATER CORPORATION 31/08/2018 WOSTNET 31/08/2018 GO GO MEDIA * DIRECT DEBIT* 31/08/2018 GO GO MEDIA * DIRECT DEBIT* 31/08/2018 CALTEX AUSTRALIA	SUPERANNUATION CONTRIBUTIONS SYMERGY AUGUST 2018 LOAN 37 AUGUST 2018 SGFLEET AUGUST 2018 BOC AUGUST 2018 BOC AUGUST 2018 BY AUSTRALIA AUGUST 2018 WATER CORPORATION AUGUST 2018 WESTNET AUGUST 2018 CORPORATE CREDIT CARD AUGUST 2018 GO GO MEDIA AUGUST 2018 TELSTRA AUGUST 2018 CALTEX AUGUST 2018  CALTEX AUGUST 2018	\$ 601.4: \$ 936.7: \$ 936.7: \$ 936.7: \$ 436.6: \$ 210.8: \$ 8,099.1: \$ 601.4: \$ 647.96: \$ 936.7: \$ 338.4: \$ 436.6: \$ 210.8: \$ 7,109.1: \$ 1,666.0: \$ 1,963.4: \$ 204.7: \$ 153.9: \$ 2,046.2: \$ 184.8: \$ 192.4: \$ 75.96.6: \$ 75.97 \$ 1,576.6: \$ 570.1:   Total Direct Debit Payments for period: \$ 927.75
.1 .2 .3 .4 .5 .6 .7 .1 .2 .3 .4 .5 .6 .7 .1 .2 .3 .4 .5 .6 .7 .1 .2 .3 .4 .5 .6 .7 .1 .2 .3 .4 .5 .6 .7 .8 .9 .10 .11	15/08/2018 LIFETRACK SUPERANNUATION 15/08/2018 HOSTPLUS SUPER 15/08/2018 IRIST WRAP PLUS SUPERANNUATION FUND 15/08/2018 SUNSUPER SUPERANNUATION 15/08/2018 ASGARD ELEMENTS - SUPERANNUATION 15/08/2018 WA LOCAL GOVERNMENT SUPERANNUATION 29/08/2018 WA LOCAL GOVERNMENT SUPERANNUATION PLAN 29/08/2018 HIFETRACK SUPERANNUATION 29/08/2018 HOSTPLUS SUPERANNUATION 29/08/2018 SUNSUPER SUPERANNUATION 29/08/2018 SUNSUPER SUPERANNUATION 29/08/2018 ASGARD ELEMENTS - SUPERANNUATION 29/08/2018 AUSTRALIAN SUPER 31/08/2018 SOFLEET 31/08/2018 WESTERN AUSTRALIAN TREASURY CORPORATION 31/08/2018 BOC LIMITED 31/08/2018 BP AUSTRALIA 31/08/2018 WATER CORPORATION 31/08/2018 WATER CORPORATION 31/08/2018 WOSTNET 31/08/2018 GO GO MEDIA * DIRECT DEBIT* 31/08/2018 GO GO MEDIA * DIRECT DEBIT* 31/08/2018 CALTEX AUSTRALIA	SUPERANNUATION CONTRIBUTIONS SYMERGY AUGUST 2018 LOAN 37 AUGUST 2018 SGFLEET AUGUST 2018 BOC AUGUST 2018 BOC AUGUST 2018 BY AUSTRALIA AUGUST 2018 WATER CORPORATION AUGUST 2018 WESTNET AUGUST 2018 CORPORATE CREDIT CARD AUGUST 2018 GO GO MEDIA AUGUST 2018 TELSTRA AUGUST 2018 CALTEX AUGUST 2018  CALTEX AUGUST 2018	\$ 601.4: \$ 636.7! \$ 936.7: \$ 936.7: \$ 436.6: \$ 210.8: \$ 8,099.1: \$ 601.4: \$ 647.9: \$ 936.7: \$ 938.74 \$ 1,666.0: \$ 1,066.0: \$ 1,963.4: \$ 1,963.4: \$ 204.7: \$ 153.9: \$ 2,046.2: \$ 184.8: \$ 192.4: \$ 75.90 \$ 1,576.6: \$ 570.1:  **Total Direct Debit Payments for period:  **S 927.7: \$ 445.90

•	SHIRE OF NANNUP							
ACCOUNTS FOR PAYMENT - AUGUST 2018								
Date	Supplier	Amount						
31/07/2018	The Crooked Carrot	Refreshments Councillors on-route to LG Convention	\$ 13.50					
31/07/2018	Caltex Gelorup	Fuel NPO	\$ 94.4					
11/08/2018	Bunnings	Lawn Seed- Council Housing	\$ 62.9					
15/08/2018	Melo Velo	Shire President Meeting	\$ 14.40					
24/08/2018	City of Bunbury	Parking	\$ 7.1!					
			\$ 192.49					